MIAMI-DADE AVIATION DEPARTMENT

RATES, FEES & CHARGES

FISCAL YEAR 2024

Finance and Strategy Group: Capital Finance and Budgeting Division Miami - Florida

K 🛃 J5

17:





MIAMI-DADE AVIATION DEPARTMENT RATES, FEES AND CHARGES FOR FISCAL YEAR 2024

TABLE OF CONTENTS

SUMMARY

Summary of Airline Charges	1
Airline Cost Per Enplaned Passenger	
Airline Rates and Charges Methodology	
Residual Landing Fee	
Terminal Rentals	
Terminal User Fees	

AIRSIDE

Landing Fee Calculation	7
Landing Fee Calculation Aircraft Parking Fees	8
Overtime Parking	8
Premium Charges	8
Major Maintenance	8
Cargo Aircraft Parking Position Fees	9
Derelict or Non-Operating Aircraft	9
Fees for Charter Airlines	9
VIP Ramp Escort	9
Handling By FBO	10
Handling By Authorized Ground Handler	
Handling By Maintenance Repair Overhaul (MRO) Entity	10
Ground Support Charges	11
Pre-conditioned Air Fee	
MDAD Loading Bridges Fee	11
MDAD VDGS (Visual Docking Guidance System) Fee	
MDAD Stair Truck Usage Fee	11
Escort Fee for Aircraft	11
Escort Fee for Delivery Vehicles or Non-Passenger Vehicles	11
Escort Fee - Vehicle Escort for VIP Pickup at General Aviation Aircraft	11
Fuel Stop Fees	11
General Aviation Center (GAC) Facility Fee	
Activity Fees by Aircraft Type	to 12e

TERMINAL

Airline Activity Based Fees	
Airline Activity Based Fees Concourse Use Fees Calculation	
Preferential Gate Fee	
Common Use Gate Fee	
Baggage Claim Fee	
Screening Use Fee	
International Facilities Use Fee	
Terminal Rental Rates and Fees Calculations	
Average (Class III) Terminal Rental Rates	
Weighted Rental Rates	
CUTE Rates (Common Use Terminal Equipment) CUTE Gate Rates	
CUTE Gate Rates	
Ticket Counter Usage Fee	
CUTE Dynamic Signage (Back-wall Display)	
CUTE Back-office / Operations / Educational Equipment	

FINAL



Manual CUTE Ticket Counter Rates	15
Miscellaneous CUTE Charges	16
CUTE Rate Based on Departing Aircraft Seat	
CUSS Charges (Common Use Self Service)	16
CCTV Charges (Closed-Circuit Television)	16
Calculation of CUTE Fees	

LANDSIDE

Public and Employee Parking	18
Public Parking	18
Standard and Remote Parking Rates	18
Motorcycle Parking	18
Convenience Fee	18
Valet Parking	18
Parking Space Reservation	18
Terminal Garages	18
Disabled Parking	18
Over-height Vehicles	18
Employee Parking	
Employee Parking Decals	19
Motorcycle Parking Decals	19
Long-term Parking Magnetic Cards	19
Contractor Parking	19
Towed Vehicles	19
Ground Transportation Fees	
Mobile Food Truck Vendor Fee	
Taxicab Operation Fee	21
Ground Transportation Annual Permit Renewal Fee	21
Ground Transportation Permit Late Renewal Fee	21
Authority to Revise or Adjust Building and Land Rental Rates	
Land Rental Rates – Miami International Airport	
Paving Rates – Miami International Airport	
Building Rental Rates - Miami International Airport	
Loading Dock	
Utility Rates	
Trailer Parking & Modular Units	
Automobile Parking	
Antennae Installation	
Fuel Tender Parking Facility Rental Rate Footnotes	
Land Zone Map (Zones 1, 2, 3, 4, 5, 6, 7, 8, 9, 10, 11)	
Land Lone Mup (Lones 1, 2, 3, 7, 5, 0, 7, 0, 7, 10, 11)	

FUEL FARM

Fuel Flowage Fees	35
Fuel Flowage Fee Calculation Explanation	35

GENERAL AVIATION

General Aviation Airport Fees and Charges	36
Operational Closure Fee	
Aerial Advertising Fee	36
Aircraft Parking at General Aviation Airports	36
Conference Room Rental Fee (Miami Executive Airport and Miami Opa-Locka Executive Airport)	36
Off-Road Vehicle Parking Fee at Training and Transition Airport	36
Fuel flowage fee at the General Aviation Airports	36
Usage of Training and Transition Airport	36
AOA (Aircraft Operating Area) Decal for General Aviation Airport Commercial Vehicles and Equipment	36
FINAL	



AOA Decal for General Aviation Airport Privately Owned Vehicles and Equipment	
AOA Decal Replacement Fee for General Aviation Airport Vehicles and Equipment	
AOA Decal Late Application Fee	
Building Rental Rates - Miami – Opa Locka Executive Airport (OPF)	
Building Rental Rates - Miami Executive Airport (TMB)	
Building Rental Rates - Miami Homestead General Aviation Airport (X51)	

TELECOMMUNICATIONS

40
40
40
40
40
40
40
40
40
41

MISCELLANEOUS

Miscellaneous Fees and Charges	42
Opportunity Fee for Third-Party Vendors	42
Penalty Fee for Employing Unpermitted Service Vendors	42
Miscellaneous Air Carrier Fees	43
Disruptive Passenger Fee	43
Ground Service Equipment (GSE) Impoundment Fee	43
Aircraft Handling Chock Fee at the General Aviation Center or Remote Locations	43
Employee (MDAD Tenant) ID Badge Fees	43
Employee Identification Badge Fee	43
Lost or Unaccounted Employee ID Badge Fee	43
Failure to NOTIFY and RETURN Terminated Employee ID Badge Fee	43
TSA 5% Rule Violation Fee	43
Fingerprinting Fee	43
Airside Vehicle, Training and Decal/Permit Replacement Recommended Fees	43
AOA Decals	
AOA Decals (Late Renewal, Lost or Unaccounted)	43
AOA Driver Training	43
AOA Movement Area Training	43
Loading Bridge Training	43
AOA Driver Training, Movement Area, Loading Bridge Training Permit Replacement Fee	43
AOA Decal Late Application Fee	43
Into-Plane Fueling Fee (Non-commercial Aircraft)	43
Airline VIP Clubs	43
Opportunity Fee	43
Concession Fee	43
Draft Maximum Elevation/Land Use Letter	44
Final Airspace/Land Use Letter of Determination	44
Variance Application Fee (Airport Zoning Regulations)	44
MDAD Technical Reviews and Written Comments	
Cell Towers and Other Structures Under 200 Feet Above Mean Sea Level	
Request for Written Comments	
Request for Written Comments (revised plans)	45
Development Impact Committee or Equivalent Large-Scale Zoning Hearing Application	45
Permissible Crane (or Equipment) Height Determination	45
Permissible Crane (or Equipment) Height Determination Extension Fee	45
Permissible Crane (or Equipment) Height Determination Additional Coordinates	45



Request for New Letter of Determination Due to Expiration	45
Passenger Facility Charge (PFC)	45
	4.5
Other Fees Auditorium Use Fee (Miami International Airport)	
Conference Room Use Fee (Miami International Airport)	
Consular Lounge Annual Membership Fee	
Consular Lounge Rental Fee for Non-Member Organizations	
Interfaith Chapel Fee	
Digital Media Sales Fee (Fixed)	
Digital Media Sales Fee (Per 1,000 impressions)	
Electric Cart Registration Fee.	
Electric Cart Lost Registration Fee	
Electric Cart Late Registration Fee	
Late Revenue Reporting Fee	
Wheelchair Lift Fee	
Security Violation Fee	
Permit Application Fee for Providers of Goods and Services	
Fee for Violating Terms of Permit or for any other Violation	
Tenant's Failure to Disclose its Vendors, Sub-tenants, Assignees, Contractors or Sub-contractors	
Permittee's Failure to Disclose its Customers	46
Interest Charged on any Under-reported or Non-reported Revenue	46
Aircraft Demolition Fee	
Baggage or Property Impound Fees	46
Background Check Fee	46
Animal Inspection Facility User Fees	46
Average Electrical Consumption per Kilowatt Hour	
Airside Enforcement Processing Fee	
Violation Fees for Airport Concessionaires and Tenants	
Violation of Permitted Use of a Location	
Failure to Maintain Required Hours of Operation	
Failure to Submit Required Documentation and Reports	
Failure to Comply with Request for Mandatory Response	
Unauthorized Advertising	
Failure to Maintain Premises in a Clean State	
Failure to Maintain Pricing at a Level Required by Agreement, or to Conduit Surveys	
Installation of Unapproved Items in Locations	
Violation of Other Terms and Conditions	47

APPENDICES

APPENDIX A Terminal Rental Calculations – Allocation of Expenses by Cost Center
APPENDIX B CUTE / CUSSB-1 to B-6
APPENDIX C Airport Traffic ReportC-1



Summary of Airline Charges Miami International Airport FY 2023-24

	Adoj	oted	Ador	oted	Adoj	pted	Variance Adopted vs. FY 2023		
Rate Type	FY 202	21-22	FY 202	22-23	FY 20	23-24	Amount	Percentage	
AIRFIELD									
Landing Fees	\$1.0	52	\$1.6	52	\$1.0	62	\$0.00	0.0	
Loading Bridge - per arrival only (1)	\$70.	00	\$70.	00	\$70.	00	\$0.00	0.0	
Loading Bridge with Preconditioned Air: (1)									
Narrow-body	\$87.	61	\$87.	61	\$87.	61	\$0.00	0.0	
Wide-body	108		108.		108			0.0	
Jumbo-body	121		121.		121		-	0.0	
TERMINAL									
		Preferential		Preferential		Preferential			
	Common Use	Gate Use	Common Use	Gate Use	Common Use	Gate Use			
Preferential Gate Use Annual Fee (per gate)	n/a	\$648,105.45	n/a	\$681,588.65	n/a	\$681,588.65	\$0.00	0.09	
Domestic Arriving Seat Charge									
Common Use Concourse Fee (2)	\$4.91	n/a	\$4.17	n/a	\$4.05	n/a	(\$0.12)	-2.9	
Domestic Baggage Claim Fee	1.00	1.00	0.61	0.61	0.55	0.55	(0.06)	-9.8	
Bonnoue Buggage Channee	\$5.91	\$1.00	\$4.78	\$0.61	\$4.60	\$0.55	(\$0.18)	-3.89	
Domestic Departing Seat Charge									
Common Use Concourse Fee (2)	\$4.91	n/a	\$4.17	n/a	\$4.05	n/a	(\$0.12)	-2.9	
Security Screening Fee	1.57	1.57	1.23	1.23	34.03 1.17	1.17	(0.06)	-2.9	
	1.28	1.28	1.23	1.23	0.92	0.92	(0.00)	-4.9	
Outbound Baggage Fee - O&M (3)	0.55	0.55	0.43	0.43	0.92	0.92	(0.09)	-8.9	
Outbound Baggage Fee - Capital (6)	\$8.31	\$3.40	\$6.84	\$2.67	\$6.51	\$2.46	(\$0.33)	-14.0	
International Arriving Seat Charge	60.00	60.00	60.00	\$0.00	60.00	60.00	60.00	0.00	
Concourse Use Fee	\$0.00	\$0.00	\$0.00	\$0.00	\$0.00	\$0.00	\$0.00	0.0	
International Facilities Fee	12.77 \$12.77	12.77 \$12.77	12.51 \$12.51	12.51 \$12.51	10.31 \$10.31	10.31 \$10.31	(2.20) (\$2.20)	-17.6	
							. ,		
International Departing Seat Charge									
Common Use Concourse Fee (2)	\$4.91	n/a	\$4.17	n/a	\$4.05	n/a	(\$0.12)	-2.9	
Security Screening Fee	1.57	1.57	1.23	1.23	1.17	1.17	(0.06)	-4.99	
Outbound Baggage Fee - O&M (3)	1.28	1.28	1.01	1.01	0.92	0.92	(0.09)	-8.9	
Outbound Baggage Fee - Capital (6)	0.55 \$8.31	0.55	0.43 \$6.84	0.43	0.37 \$6.51	0.37 \$2.46	(0.06) (\$0.33)	-14.0	
	\$8.51	\$5.40	\$0.84	\$2.07	\$0.31	\$2.40	(30.33)	-4.89	
Terminal Rent	00545	005.44	***	* 00.00			* ****		
Class I	\$85.16	\$85.16	\$89.80	\$89.80	\$89.80	\$89.80	\$0.00	0.0	
Class II	127.74	127.74	134.70	134.70	134.70	134.70	-	0.0	
Class III	85.16	85.16	89.80	89.80	89.80	89.80	-	0.0	
Class IV	42.58	42.58	44.90	44.90	44.90	44.90	-	0.0	
Class V	21.29	21.29	22.45	22.45	22.45	22.45	-	0.0	
Class VI	85.16	85.16	89.80	89.80	89.80	89.80	-	0.0	
CUTE Rates									
Infrastructure Fee per Departing Seat (4)	\$0.00	\$0.00	\$0.00	\$0.00	\$0.00	\$0.00	\$0.00	0.0	
Gate Usage Fee per Departing Seat	0.32	0.32	0.18	0.18	0.16	0.16	(0.02)	-11.19	
CUTE Equipment Rental (5)	\$0.65	\$0.65	\$0.47	\$0.47	\$0.39	\$0.39	(\$0.08)	-17.0	
Class I Rental (5)	0.33	0.33	0.23	0.23	0.20	0.20	(0.03)	-13.0	
Class IV Rental (5)	0.81	0.81	0.58	0.58	0.49	0.49	(0.09)	-15.5	
Common Use Display (5)	0.02	0.02	0.01	0.01	0.01	0.01	-	0.0	
Ticket Counter Usage Fee (5)	\$1.82	\$1.82	\$1.29	\$1.29	\$1.09	\$1.09	(\$0.20)	-15.5	

n/a = not applicable

(1) The Loading Bridge fee and Preconditioned Air fees were combined and will be charged per arrival only effective Oct. 1, 2021.

This fee applies to users of Common Use Gates and to other Airlines (besides the Preferential Gate Use Airline) use of Preferential Use Gates.

(3) American Airlines is excluded from this charge because this airline maintains its own baggage system.
(4) This fee was eliminated effective Oct. 1, 2018 per the 2018 Airline Use Agreement.

(5) CUTE equipment rental, space rental and backwall display charges are based on departing seats effective Oct. 1, 2014.

(6) The capital recovery portion of Outbound Baggage is charged to all airlines.

NOTE: Per the 2018 Airline Use Agreement, Non-signatory Airlines that are not a participant in MDAD's Aviation User Credit Program

(AUCP) shall be required to pay an additional 50% premium on all Aviation Fees. Non-signatory Airlines with an AUCP will pay an additional 50% premium only on the landing fee charge.

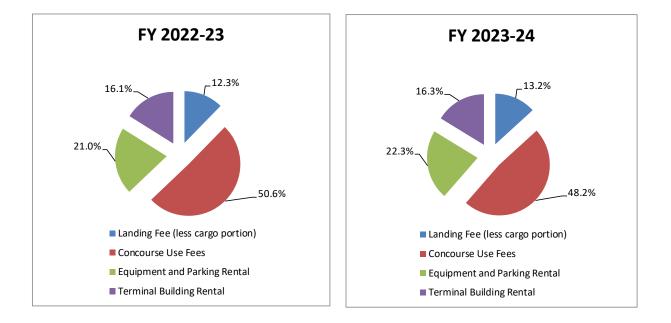


Airline Cost Per Enplaned Passenger Miami-Dade County Aviation Department Miami International Airport FY 2023-24

		FY 2022-23	FY 2023-24
Landing Fee (less cargo portion)		\$53,667,031	\$60,142,770
Concourse Use Fees		220,604,286	219,110,249
Equipment and Parking Rental		91,567,397	101,500,837
Terminal Building Rental		70,200,452	73,929,752
Total Airline Payments	[A]	\$436,039,166	\$454,683,607
Enplaned Passengers	[B]	24,150,000	26,150,000
Airline Cost per Enplaned Pax.	[A/B]	\$18.06	\$17.39
Airline Cost per Enp. Pax per Traffic Engineers (a) PRE-COVID	\$24.31	\$24.31

Notes:

(a) FY 2022-23 and FY 2023-24 represent the forecasted airline cost per enplaned passenger (PRE-COVID) contained in Exhibit H of the 2020 Financial Baseline report.





Airline Rates and Charges Methodology At Miami International Airport

Residual Landing Fee

- MDAD employs an "airport system residual" formula to calculate MIA landing fees.
- MDAD calculates landing fees effective October 1 based upon budget estimates and, if necessary, adjusts landing fees effective April 1 based upon revised budget estimates.
- Each year MDAD calculates MIA landing fees in such a way as to ensure that revenues from landing fees together with Revenues from all other sources will be at least sufficient to meet the requirements of the Rate Covenant as defined in Section 501 of the Amended and Restated Trust Agreement.

Landing Fee Calculation

[A] Revenue Requirement

- + Net Principal and Interest Requirements (net of Passenger Facility Charge revenue contribution)
- + 20 percent coverage margin (based on Net Principal & Interest)
- + Current Expenses
- + Changes in operating reserve
- + Deposit to Bond Reserve Account
- + Deposit to Reserve Maintenance Fund
- + Debt service on commercial paper
- + Debt service on other indebtedness
- + Required deposits for commercial paper and other indebtedness
- Deposit from Bond Service Account (interest income)
- = Total Revenue Requirement

[B] Revenue Credits

- Aviation Fees
- Terminal Rentals
- Structures and Other Rentals
- Commercial Revenues
- Other Revenues
- General Aviation Airports
- Deposit from Improvement Fund
- = Total Revenue Credits

[A – B] = Amount to be Recovered from Landing Fees

- Revenues for September landings
- = Net Amount to be Recovered from Landing Fees/Landing Fee Requirement

Divided by Total Landed Weight (11 months October thru August)

= Landing Fee Rate



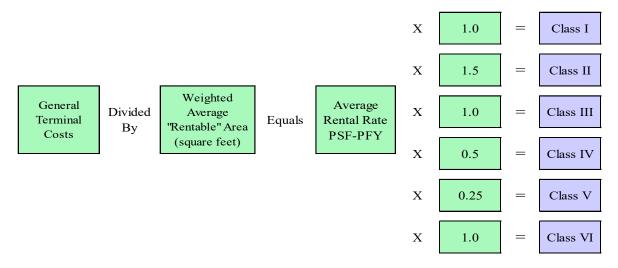
Terminal Rentals

- MDAD calculates terminal rents using a cost recovery approach under an equalized rate methodology. This means that rates for space are uniform within a category regardless of when the facility was built. (Concourse space within Concourses D and H have the same rental rates as similar categories of space within Concourses F and G.)
- Terminal rental rates and terminal user fees are effective October 1st of each fiscal year based upon the Annual Budget and are not subject to adjustment at mid-year.
- Terminal rental rate is calculated using a weighted rate based upon space classification, which is determined based on the type of space being utilized.

Classification of Terminal Space

- **Class I** all Airline regular and special (such as first class or priority) passenger service facilities, including, but not necessarily limited to, ticket counter space and interline counters.
- **Class II** Airline club rooms and all air-conditioned office space in the main Terminal Building, including the office tower, baggage service rooms, exclusive Airline passenger check in areas, and future ticketing offices.
- **Class III** all other air-conditioned operating space, including, but not necessarily limited to, baggage claim areas, hold rooms, Federal Inspection Services (FIS) related areas, all passenger circulation areas, post-security screening, group rooms, employee canteens, concourse office space and the like.
- **Class IV** all enclosed or semi-enclosed, non-air-conditioned operating space, including, but not necessarily limited to, baggage make-up rooms, equipment and parts storage, and the like.
- **Class V** leased space created as part of the building shadow line, included in the Terminal Building.
- **Class VI** all other leasable revenue producing and concession space. Class VI shall specifically include space leased by Airlines for concession-type activities. A single rental rate for this class will not be established, provided that the overall revenues produced for this class shall average per square foot at least the rate established for Class III space.
- **Class VII** non-rentable (support) space that constitutes the passenger circulation pre-security screening areas and Aviation Department support space. (The cost of non-rentable space is effectively apportioned to rentable areas and charged through Terminal Building rents and user fees.)

Terminal Rental Rate Weighted Space Calculation





Terminal User Fees

• Preferential Gate Use Fee (Qualified Signatory Carriers Only)

The Preferential Gate Use Fee is calculated to recover the space costs of certain preferential-use areas of the Terminal Building. The space costs associated with the Preferential Gate Use Fee is calculated by multiplying the Class III rental rate by the square footage of (1) gate holdroom areas and (2) domestic secure circulation areas in the concourses that are used by arriving and departing domestic passengers as well as departing international passengers. The Preferential Gate Use Fee is computed by dividing holdroom and domestic secure circulation space costs by the total number of active gates. This amount is then divided by 12 (months) to determine the fixed monthly charge for each preferential gate granted. For further details and qualification requirements, please refer to Tab H3 (Terminal Building Rents and User Fees) of the 2018 Airline Use Agreement.

• Concourse Use Fee

The Concourse Use Fee is calculated to recover the space costs of certain common-use areas of the Terminal Building. The space costs associated with the Concourse Use Fee is calculated by multiplying the Class III rental rate by the square footage of (1) gate holdroom areas and (2) domestic secure circulation areas in the concourses that are used by arriving and departing domestic passengers as well as departing international passengers. The Concourse Use Fee is computed by dividing the rate base by the total number of common-use domestic (including international precleared) arriving and total (both international and domestic) departing aircraft seats.

• Domestic Baggage Claim Fee

The Domestic Baggage Claim Fee is calculated to recover the sum of the equivalent rent for the domestic baggage claim area plus the costs to acquire, maintain, and operate domestic baggage claim equipment. The Domestic Baggage Claim Fee is computed by dividing the rate base by the number of arriving domestic aircraft seats, including the international pre-cleared seats.

• Security Screening Fee

The Security Screening Fee recovers the sum of the equivalent rent for the passenger and baggage security screening areas plus the cost to acquire and maintain security screening equipment at passenger checkpoints and operation expenses incurred by the Aviation Department for checkpoint security functions. The Security Screening Fee is computed by dividing the rate base by the number of departing aircraft seats.

• International Facilities Fee

The International Facilities Fee includes (1) annual operating and maintenance costs of the international portion of the E-Satellite and the North Terminal trains, (2) the square footage of the international sterile circulation areas in the concourses that are used by arriving international passengers, multiplied by the Class III rental rate, (3) the square footage of the processing areas for the federal inspection of arriving international passengers and the international baggage claim area multiplied by the Class III rental rate, (4) the annual operation and maintenance cost of the international baggage claim systems, and (5) the square footage of the non-air-conditioned inbound international baggage area multiplied by the Class IV rate. The International Facilities Fee is computed by dividing the sum of these costs by the number of arriving international aircraft seats. International Facilities Fees are not applicable to pre-cleared international flights.



• Outbound Baggage Fee

1. Current Expense Component

The rate base for the Current Expense component of the Outbound Baggage Fee is calculated as the sum of the direct Current Expense and allocated indirect Current Expense related to the operation and maintenance of outbound baggage makeup systems in the Terminal Building. (There are no space costs associated with this fee.) The rate for this component of the Outbound Baggage Fee is computed by dividing the rate base by total departing aircraft seats, except for the departing aircraft seats of Airlines that operate and maintain an outbound baggage system at MIA. (As of January 1, 2018, American Airlines is the only Airline that self-maintains an outbound baggage system.)

2. Capital Cost Recovery Component

The rate base for the capital cost recovery component of the Outbound Baggage Fee is calculated as the capital costs of the outbound baggage systems. (There are no space costs associated with this fee.) The rate for this component of the Outbound Baggage Fee is computed by dividing the rate base by total departing aircraft seats.

USE FEE	Equals	RATE BASE	Divided By	ACTIVITY
Concourse		Class III rental rate x Square footage areas for holdrooms and domestic sterile passenger circulation		All departing seats and domestic arriving seats
Domestic Baggage Claim		Class III rental rate x Domestic baggage claim space + Allocated operating expenses (including equipment)		Arriving domestic seats
Security Screening		Class III & IV rental rate x Security screening space + Allocated operating expenses (including equipment)		Departing Seats
International Facilities		Class III rental rate x Federal Inspection Services related space + Allocated operating expenses		Arriving International Seats
Outbound Baggage - O & M		Allocated operating expenses		Departing seats (excluding seats from Airlines that self- maintain e.g. AA)
Outbound Baggage - Capital		Allocated capital/debt service expenses		Departing seats

Terminal User Fees Calculation



AIRSIDE FY 2024 RATES, FEES & CHARGES



Landing Fee Calculation Miami International Airport For Fiscal Years Ended September 30,

		Budget Cal	culation		%
Landing Fee Calculation		FY 2022-23	FY 2023-24	Variance	Chg.
Airport System Requirement:					
Principal & Interest Requirement		\$370,008,814	\$370,009,405	\$591	0.0%
Less:					
Improvement Fund Contributionall cost cen	iters	-	-		0.0%
PFC RevenueTerminal cost centers		(60,000,000)	(54,000,000)	6,000,000	-10.0%
Airport Rescue Grant Offset to P&ITermina	al cost centers	(30,000,000)	(36,960,000)	(6,960,000)	23.2%
Airport Rescue Grant Offset to P&Iall cost	centers	(10,000,000)	(2,500,000)	7,500,000	-75.0%
Net P & I Requirement		\$270,008,814	\$276,549,405	\$6,540,591	2.4%
Times Coverage Factor		<u>1.20</u>	<u>1.20</u>		
P&I Requirement Plus Coverage		\$324,010,577	\$331,859,286	\$7,848,709	2.4%
Current Expenses		573,536,361	651,789,713	78,253,352	13.6%
Increase/(Decrease) in O&M Reserve		5,762,721	13,303,070	7,540,349	130.8%
Deposit from Bond Service Account (Interest)		(3,000,000)	(3,000,000)	0	0.0%
Deposit to Reserve Maintenance Fund		20,000,000	30,000,000	10,000,000	50.0%
Subordinate Debt Payment		13,698,668	19,381,484	5,682,816	41.5%
Total Requirement	[A]	\$934,008,327	\$1,043,333,553	\$109,325,226	11.7%
Less: Revenues Net of Landing Fees					
Aviation Fees		\$313,624,941	\$322,064,344	\$8,439,403	2.7%
Terminal Rentals		79,787,864	88,332,752	8,544,888	10.7%
Structure & Other Rentals		81,792,625	86,172,624	4,379,999	5.4%
Commercial Revenues		254,967,322	298,972,558	44,005,236	17.3%
Other Revenues		20,505,311	21,279,057	773,746	3.8%
G/A Airports		14,547,845	16,078,941	1,531,096	10.5%
Airport Rescue Grant Offset to O&Mall cost		-	-		0.0%
Airport Rescue Grant Offset to O&MTermin		24,000,000	50,698,785	26,698,785	111.2%
Transfer from Improvement Fund (Deposit to I	RF)	76,500,000	83,695,272	7,195,272	9.4%
Total Revenues	[B]	\$865,725,908	\$967,294,333	\$101,568,425	11.7%
Amount Recovered from Landing Fees	[A-B] [C]	\$68,282,419	\$76,039,220	\$7,756,801	11.4%
Less: Sept. collections (prior yr) from Ldg. Fees	5 [D]	\$4,147,740	\$6,283,035	2,135,295	51.5%
Net Amt Recovered from Landing Fees	[C-D] [E]	\$64,134,679	\$69,756,185	\$5,621,506	8.8%
Estimated Landed Weight in 1,000 lb. units (1)	[F]	39,490,000	43,140,000	3,650,000	9.2%
Landing Fee Rate (per 1,000 lb. unit)	[E/F] [G]	\$1.62	\$1.62	\$0.00	0.0%
Total Landing Fee Revenue	[G*F+D]	\$68,282,419	\$76,039,220	\$7,756,801	11.4%

(1) Represents estimated landed weight for 11 months.



Aircraft Parking Fees Miami International Airport Effective October 1, 2023

(Policy last updated October 1, 2008 and is subject to change)

<u>Regular Aircraft Parking</u> – Passenger aircraft using terminal gates, hardstands or remote positions will accrue parking fees if any of the following conditions exist:

- (A) Aircraft that park on a hardstand or remote position will be charged after a two (2) hour grace period. Subsequent daily charges will apply every 24 hours.
- (B) Aircraft that park at a terminal gate will be charged the first day parking charge after a four
 (4) hour grace period. Subsequent daily charges will apply every 24 hours.

Regular aircraft parking charges will reflect (24 hour) daily rates for 1 to 5 days, 6 to 15 days, 16 to 30 days, and 31+ days. Minimum charge for M-1 type aircraft will be <u>\$19.00 per day</u> for 1 to 5 days and increase thereafter. Aircraft parking rates for 1 to 5 days are calculated by multiplying the ground rental rate by aircraft shadow (length x wingspan) then dividing by 365 (days per year). This rate is then increased by a factor of 1.5 for the 6 to 15 day rate; a factor of 2 for the 16 to 30 day rate and a factor of 4 for the 31+ day rate. An aircraft take-off and landing will allow the parking rate to revert back to day one (1). No aircraft parking at MIA shall exceed forty-five (45) consecutive days without express written consent from the Assistant Director of Airside Operations, or an Airside Division designee.

Overtime Parking - Aircraft and/or ground service equipment (GSE) that do not depart or are not removed from the terminal gates, hardstands and cargo spots at the agreed upon time, and cause another aircraft to hold for that gate, hardstand or cargo spot, or block its departure from that gate, hardstand or cargo spot, or causes a gate or spot change will be charged for overtime parking.

Overtime parking charges are assessed at the rate of \$100.00 per 30 minutes or fraction thereof in excess of one hour for deplanements, one hour for enplanements, and two hours for an arrival/departure turnaround.

<u>Premium Charges</u> – Non-signatory Airlines that have separately complied with MDAD's Aviation User Credit Program (AUCP) requirements and Airlines that have diverted flight operations into MIA, shall be required to pay landing fees equal to 150% of such fees, as provided in Article 7(C) of the 2018 Airline Use Agreement (2018 AUA). Non-signatory Airline means any Airline that is not a Signatory Airline to the 2018 AUA. Any Non-signatory Airline not participating in the AUCP will be charged an additional 50% on <u>all</u> Aviation Fees.

<u>Major Maintenance</u> - Aircraft on regular aircraft parking that are performing major maintenance will be charged a major maintenance fee separately from the storage parking fee.

Aircraft requiring major maintenance (other than regular turn-around maintenance) while parked at common use aircraft parking positions will be charged \$300.00 per 24-hour period.



Aircraft Parking Fees (continued)

<u>Cargo Aircraft Parking Position Fees</u>—payable whenever an aircraft uses a designated MDAD cargo position. Fees commence on the arrival of the aircraft at the cargo position. Charges are listed below.

- Aircraft 60,000 lbs. and under in landed weight
 - First 4 hours \$60.00
 - Each additional hour \$15.00
 - 24 hour maximum \$360.00
- Aircraft between 60,001 and 270,000 lbs. in landed weight
 - First 4 hours \$120.00
 - Each additional hour \$30.00
 - 24 hour maximum \$720.00
- Aircraft in excess of 270,000 lbs. in landed weight
 - First 4 hours \$240.00
 - Each additional hour \$60.00
 - 24 hour maximum \$1,440.00

Derelict or Non-Operating Aircraft - Fee of \$500.00 per day for each day a tenant or airport user parks or stores a derelict or non-operating aircraft of any size or parts thereof on airport premises beyond the permitted sixty (60) day period.

Fees for Charter Airlines

VIP Ramp Escort Fee – MIA provides a premium service whereby passengers are escorted directly to or from the steps of the aircraft parked at an airfield location. The charter operator is responsible for providing the passenger ground transportation vehicle, which must be escorted onto the airfield by MDAD personnel.

All of the following fees apply to charter operators providing this service to their customers:

- 1. An escort/attendant fee associated with the mandatory escort of vehicle(s) to be used for transporting passengers on the airfield. Fee will be \$150.00 for each hour (2-hour minimum) to cover escort vehicles' operating costs and labor (escort/attendant).
- 2. A fee for the use of MDAD owned stair truck (if used) as listed in the Ground Support Charges schedule (page 11).
- 3. Landing Fee (for arriving charters) as shown on the Summary of Airline Charges (page 1) schedule.
- 4. Inspection Fees: charter operator will be responsible for arranging separately and paying for, applicable services required by Federal agencies including the TSA (Transportation Security Administration) for departing flights, and FIS (Federal Inspection Services) for arriving international flights.



Handling By FBO (Fixed Base Operator)

A charter operator may contract with an FBO to perform various ground handling services. Such services are provided on the premises of the FBO. In addition to landing fees and other charges that the FBO may be required to collect for the use of various Airport facilities and services, the FBO may establish its own charges for services rendered. Charter operators should contact the FBO for all charges.

Handling By Authorized Ground Handler

Authorized ground handlers compete for the services of charter and scheduled airline operators at MIA. Such ground handlers utilize the existing terminal facilities (check-in counters and gates) to process passengers, baggage and the aircraft. Charter and scheduled airline operators contract directly with such ground handlers. In addition to landing fees and other charges that the ground handler may be required to collect for the use of various Airport facilities and services, the ground handler may establish its own charges for services rendered. Any interested charter and scheduled airline operators should contact the ground handler for all charges.

Handling By Maintenance Repair Overhaul (MRO) Entity

For the privilege of providing maintenance, repair, and services for aircraft at MIA, MRO's are responsible for payment to MDAD of all landing and aviation fees applicable to aircraft during the time the aircraft is being serviced by an MRO from the time it arrives at MIA until the time it departs, except to the extent that the MRO user is a Signatory Airline to the 2018 Airline Use Agreement and will therefore pay such fees directly from its own account.

SEE SCHEDULE AT THE END OF THIS SECTION FOR LANDED WEIGHT AND AIRCRAFT PARKING COST BY AIRCRAFT TYPE



Ground Support Charges Miami International Airport Effective October 1, 2023

<u>Pre-conditioned Air Fee</u> - All aircraft using a gate equipped with preconditioned air will be charged preconditioned air fees. The use of the aircraft preconditioned air supply equipment will continue to be assessed to all airlines using the system by aircraft type. The rates will remain as follows:

Narrow Body (N)	\$17.61 for any use (per arrival – no time limit)
Wide Body (W)	\$38.96 for any use (per arrival – no time limit)
Jumbo Body (J)	\$51.98 for any use (per arrival – no time limit)

MDAD account customers will report all preconditioned air system uses directly to the MDAD Finance Division on a monthly basis. The Finance Division will supply the correct form for reporting the usage.

<u>MDAD Loading Bridges Fee</u> - **\$70.00 per arrival**. All aircraft using additional loading bridges (more than one) will be charged \$70.00 per arrival for each additional loading bridge used.

<u>MDAD VDGS (Visual Docking Guidance System) Fee</u> - **\$12.00 per Aircraft Arrival will be charged for gates equipped with VDGS aircraft arrival system**. This charge will be assessed in addition to the standard loading bridge fee. Gates not equipped with VDGS will be charged the standard loading bridge fee.

<u>MDAD Stair Truck Usage Fee</u> - \$100.00 per hour Note: This fee is only waived for use on United States military aircraft.

Escort Fee for Aircraft at MIA, (including GA Airports) - \$100.00 per escort

Escort Fee for Delivery Vehicles or Non-Passenger Vehicles at MIA (including GA Airports) - \$10.00 per escort

Escort Fee - Vehicle Escort for VIP Pickup at General Aviation Aircraft - \$20.00 per escort

Fuel Stop Fees

- Terminal Gate Aircraft using a terminal gate for a fuel stop will be charged a terminal fuel stop fee equivalent to a concourse fee, and a one-way loading bridge fee for a maximum of two (2) hours. Any additional time will incur overtime parking fees.
- Remote Locations and General Aviation Center (GAC) A fuel stop fee equivalent to a one-day parking charge per aircraft type will be charged at remote locations and the General Aviation Center for aircraft refueling operations up to a maximum of two (2) hours. Any additional parking time will incur parking fees.

General Aviation Center (GAC) Facility Fee

- GAC Domestic Fee The fee shall be equal to the base concourse use fee for each inbound and each outbound domestic operation performed by commercial operators carrying passengers for hire that use the domestic portion of the GAC facility.
- GAC International Fee The fee shall be equal to the base concourse use fee and international facility fee for each international arrival, and a base concourse fee for each international department performed by commercial operators carrying passengers for hire that use the international portion of the GAC facility.



Activity Fees by Aircraft Type

				All Airlines		CUTE		All Airlines	GAC				-	Aircraft		
		Landing	Landing	Domestic	All Departing	RENTAL	All Airlines	International	International	GAC Domestic	GAC/Remote	Terminal			16-30	
Aircraft Type	Size	Weight	Charges	Arrival	Cute Gates	FEE	Departure	Arrival	Arrival	Arriv/Dep	Fuel Stop	Fuel Stop	1-5 Days		Days	31+ Da
319NEO	N	141,000	228.42	588.80	20.48	139.52	833.28	1,319.68	1,319.68	518.40	140.00	588.40	140.00	210.00	280.00	
320NEO	N	149,000	241.38	846.40	29.44	200.56	1,197.84	1,897.04	1,897.04	745.20	156.00	815.20	156.00	234.00	312.00	
321NEO	N	175,000	283.50	906.20	31.52	214.73	1,282.47	2,031.07	2,031.07	797.85	184.00	867.85	184.00	276.00	368.00	
220-100	N	112,000	181.44	506.00	17.60	119.90	716.10	1,134.10	1,134.10	445.50	141.00	515.50	141.00	211.50	282.00	
220-300	N	127,000	205.74	621.00	21.60	147.15	878.85	1,391.85	1,391.85	546.75	156.00	616.75	156.00	234.00	312.00	
300-100/200/300	w	293,000	474.66	1,163.80	40.48	275.77	1,647.03	2,608.43	2,608.43	1,024.65	276.00	1,094.65	276.00	414.00	552.00	
300-600/600R	w	309,000	500.58	1,228.20	42.72	291.03	1,738.17	2,752.77	2,752.77	1,081.35	279.00	1,151.35	279.00	418.50	558.00	
310-200	w	261,000	422.82 440.64	933.80 883.20	32.48 30.72	221.27 209.28	1,321.53	2,092.93	2,092.93	822.15	236.00	892.15	236.00 236.00	354.00 354.00	472.00	
310-300	VV N	272,000	200.88	460.00			1,249.92	1,979.52	1,979.52	777.60 405.00	236.00 123.00	847.60 475.00	123.00		472.00 246.00	
.318 .319	N	124,000 136,000	200.88	611.80	16.00 21.28	109.00 144.97	651.00 865.83	1,031.00 1,371.23	1,031.00 1,371.23	405.00 538.65	123.00	475.00 608.65	123.00	184.50 199.50	246.00	
319 WINGLET	N	136,000	220.32	611.80	21.28	144.97	865.83	1,371.23	1,371.23	538.65	140.00	608.65	140.00	210.00	288.00	
320	N	142,000	230.04	736.00	21.28	174.40	1,041.60	1,649.60	1,649.60	648.00	140.00	718.00	140.00	220.50	294.00	
320 WINGLET	N	142,000	230.04	736.00	25.60	174.40	1,041.60	1,649.60	1,649.60	648.00	155.00	718.00	155.00	232.50	310.00	
321	N	161.000	260.82	887.80	30.88	210.37	1.256.43	1,989.83	1,989.83	781.65	173.00	851.65	173.00	252.50	346.00	
321 WINGLET	N	161,000	260.82	887.80	30.88	210.37	1,256.43	1,989.83	1,989.83	781.65	184.00	851.65	184.00	259.50	348.00	
330-200	Ŵ	402.000	651.24	1,196.00	41.60	283.40	1,692.60	2,680.60	2,680.60	1,053.00	408.00	1,123.00	408.00	612.00	816.00	
330-200F FREIGHTER	Ŵ	413,000	669.06	1,130.00	41.00	-	1,032.00	2,000.00	2,000.00	1,000.00	408.00	70.00	408.00	612.00	816.00	
330-300F FREIGHTER	Ŵ	413,000	669.06	-	-	-	-	-	-	-	408.00	70.00	408.00	663.00	884.00	
330-300F FREIGHTER	Ŵ	413,000	669.06	1,265.00	44.00	299.75	- 1,790.25	2,835.25	2,835.25	1,113.75	442.00	1,183.75	442.00	663.00	884.00	
330-800	Ŵ	413,000	665.82	1,182.20	44.00	299.75	1,673.07	2,635.25	2,635.25	1,040.85	442.00	1,110.85	442.00	649.50	866.00	
\330-900	Ŵ	422.000	683.64	1,182.20	41.12	324.82	1,939.98	2,649.67	3.072.38	1,040.85	453.00	1,110.85	433.00	703.50	938.00	
\340-200	Ŵ	407.000	659.34	1,370.80	39.52	269.23	1,939.98	2.546.57	2.546.57	1,208.90	409.00	1,278.90	409.00	618.00	824.00	
340-300	Ŵ	423,000	685.26	1,182.20	41.12	289.23	1,673.07	2,649.67	2,649.67	1,040.85	412.00	1,110.85	412.00	661.50	824.00	
340-500	w	543,000	879.66	1,545.60	53.76	366.24	2,187.36	3,464.16	3,464.16	1,360.80	495.00	1,430.80	495.00	742.50	990.00	
340-600	Ŵ	585,000	947.70	1,366.20	47.52	323.73	1,933.47	3,062.07	3,062.07	1,202.85	550.00	1,272.85	550.00	825.00	1,100.00	
350-1000	Ŵ	515,000	834.30	1,522.60	52.96	360.79	2,154.81	3,412.61	3,412.61	1,340.55	553.00	1,410.55	553.00	829.50	1,106.00	
350-800	Ŵ	425,000	688.50	1,288.00	44.80	305.20	1,822.80	2,886.80	2,886.80	1,134.00	453.00	1,204.00	453.00	679.50	906.00	
350-900	w	452.000	732.24	1.476.60	51.36	349.89	2.089.71	3.309.51	3.309.51	1,300.05	501.00	1.370.05	501.00	751.50	1.002.00	
380-800		871.000	1.411.02	2.359.80	82.08	559.17	3,339.63	5,289.03	5,289.03	2,077.65	669.00	2.147.65	669.00	1.003.50	1.338.00	
380F FREIGHTER		942.000	1,526.04	2,000.00	02.00	-	0,000.00	0,200.00	0,200.00	2,011.00	669.00	70.00	669.00	1,003.50	1,338.00	
400M	N	272,000	440.64	_	-	-		-			221.00	70.00	221.00	331.50	442.00	
N-12	N	122,000	197.64		-	-					145.00	70.00	145.00	217.50	290.00	
N-124		729,000	1,180.98	1,610.00	56.00	381.50	2,278.50	3,608.50	3,608.50	1,417.50	553.00	1,487.50	553.00	829.50	1,106.00	
N-2	c	15,000	24.30	41.40	1.44	9.81	58.59	92.79	92.79	36.45	26.00	106.45	26.00	39.00	52.00	
N-22	w	500.000	810.00			-	-	-	-	-	429.00	70.00	429.00	643.50	858.00	
AN-225	J	1.213.000	1.965.06	-	-	-	-		-		839.00	70.00	839.00	1.258.50	1.678.00	
AN-24	č	46.000	74.52	230.00	8.00	54.50	325.50	515.50	515.50	202.50	79.00	272.50	79.00	118.50	158.00	
AN-26	č	53,000	85.86	193.20	6.72	45.78	273.42	433.02	433.02	170.10	79.00	240.10	79.00	118.50	158.00	
AN-30	c	51,000	82.62	-	-					-	83.00	70.00	83.00	124.50	166.00	
AN-32	č	57,000	92.34	239.20	8.32	56.68	338.52	536.12	536.12	210.60	79.00	280.60	79.00	118.50	158.00	
N-72 / AN-74	Ň	66.000	106.92		-	-	-	-	-		87.00	70.00	87.00	130.50	174.00	
Astra SPX	c	21.000	34.02	36.80	1.28	8.72	52.08	82.48	82.48	32.40	33.00	102.40	33.00	49.50	66.00	
ATL98 (CARVAIR)	Ň	64.000	103.68	-	-	-	-	-	-	-	73.00	70.00	73.00	109.50	146.00	
ATR 42-300	c	36.000	58.32	193.20	6.72	45.78	273.42	433.02	433.02	170.10	64.00	240.10	64.00	96.00	128.00	
ATR 42-320	č	36.000	58.32	211.60	7.36	50.14	299.46	474.26	474.26	186.30	64.00	256.30	64.00	96.00	128.00	
ATR 42-500	č	40,000	64.80	211.60	7.36	50.14	299.46	474.26	474.26	186.30	64.00	256.30	64.00	96.00	128.00	
ATR 42-600	c	41,000	66.42	230.00	8.00	54.50	325.50	515.50	515.50	202.50	65.00	272.50	65.00	97.50	130.00	
TR 72-200 / 210	č	47.000	76.14	303.60	10.56	71.94	429.66	680.46	680.46	267.30	84.00	337.30	84.00	126.00	168.00	
TR 72-500	č	49.000	79.38	294.40	10.24	69.76	416.64	659.84	659.84	259.20	84.00	329.20	84.00	126.00	168.00	
TR 72-600	č	50.000	81.00	322.00	11.20	76.30	455.70	721.70	721.70	283.50	86.00	353.50	86.00	129.00	172.00	
3737 MAX7	Ň	146.000	236.52	690.00	24.00	163.50	976.50	1.546.50	1.546.50	607.50	148.00	677.50	148.00	222.00	296.00	
3737 MAX8	N	153.000	247.86	791.20	27.52	187.48	1.119.72	1,773.32	1.773.32	696.60	164.00	766.60	164.00	246.00	328.00	
737 MAX9	N	164,000	265.68	805.00	28.00	190.75	1,139.25	1,804.25	1,804.25	708.75	175.00	778.75	175.00	262.50	350.00	
707	N	247,000	400.14	676.20	23.52	160.23	956.97	1,515.57	1,515.57	595.35	238.00	665.35	238.00	357.00	476.00	
717-200	N	103.000	166.86	506.00	17.60	119.90	716.10	1,134.10	1,134.10	445.50	124.00	515.50	124.00	186.00	248.00	
3727-100	N	141.000	228.42	547.40	19.04	129.71	774.69	1,104.10	1,104.10	440.00	154.00	551.95	154.00	231.00	308.00	
727-200	N	155.000	251.10	690.00	24.00	163.50	976.50	1.546.50	1.546.50	607.50	177.00	677.50	177.00	265.50	354.00	
737-100	N	96,000	155.52	492.20	17.12	116.63	696.57	1,103.17	1,103.17	433.35	93.00	503.35	93.00	139.50	186.00	
737-200	N	98,000	158.76	552.00	19.20	130.80	781.20	1.237.20	1,237.20	486.00	100.00	556.00	100.00	150.00	200.00	
737-200 WINGLET	N	98.000	158.76	552.00	19.20	130.80	781.20	1,237.20	1,237.20	486.00	111.00	556.00	111.00	166.50	222.00	
737-200C	N	102,000	165.24	533.60	18.56	126.44	755.16	1,195.96	1,195.96	469.80	100.00	539.80	100.00	150.00	200.00	
737-300	N	117.000	189.54	561.20	19.52	132.98	794.22	1,155.50	1.257.82	403.00	111.00	564.10	111.00	166.50	222.00	
3737-300 WINGLET	N	117,000	189.54	561.20	19.52	132.98	794.22	1,257.82	1.257.82	494.10	120.00	564.10	120.00	180.00	240.00	
737-400	N	124.000	200.88	690.00	24.00	163.50	976.50	1,546.50	1.546.50	607.50	120.00	677.50	120.00	181.50	240.00	
3737-400 3737-400 WINGLET	N	124,000	200.88	690.00	24.00	163.50	976.50	1,546.50	1,546.50	607.50	121.00	677.50	130.00	195.00	242.00	
3737-400 WINGLET	N	124,000	178.20	552.00	19.20	130.80	781.20	1,237.20	1,237.20	486.00	103.00	556.00	103.00	154.50	200.00	
3737-500 3737-500 WINGLET	N	110,000	178.20	552.00	19.20	130.80	781.20	1,237.20	1,237.20	486.00	103.00	556.00	103.00	166.50	206.00	
	IN	110,000	1/8.20	55∠.00	19.20	130.80 123.17	781.20	1,237.20	1,237.20	400.00	111.00	556.00 527.65	111.00	166.50	222.00	44



Aircraft Parking

bp:7:3-res CAMB N 154/20 154					A // A india a a		OUTE		A // A :	040					Aircraft F	Parking	
Actuary Tage Size Weight Carge Tage Control Antion Antion <t< th=""><th></th><th></th><th>l anding</th><th>l anding</th><th></th><th>All Departing</th><th></th><th>All Airlines</th><th></th><th></th><th>GAC Domestic</th><th>GAC/Remote</th><th>Terminal</th><th></th><th></th><th>16-30</th><th></th></t<>			l anding	l anding		All Departing		All Airlines			GAC Domestic	GAC/Remote	Terminal			16-30	
DT7700 N 113,00 2106 2126 1123 <t< th=""><th>Aircraft Type</th><th>Size</th><th></th><th></th><th></th><th></th><th></th><th></th><th></th><th></th><th></th><th></th><th></th><th>1-5 Davs</th><th>6-15 Davs</th><th></th><th>31+ Days</th></t<>	Aircraft Type	Size												1-5 Davs	6-15 Davs		31+ Days
BT37-000 N 15800 27.20 159.40 142.27 59.30 138.00 69.55 158.00 157.00 BT37-000 N 147.000 144.00 124.40 146.00 124.20 142.21 142.21 142.21 142.21 142.20 124.20 <		N		210.60	625.60		148.24	,	1,402,16	1,402,16	550.80				199.50	266.00	532.00
IP372-000 IP372-000 IP32-000 P124-000 P142-000 P142-0000 P142-000 P142-000		N													207.00	276.00	552.00
B737-80 N 1 </td <td></td> <td>N</td> <td></td> <td>207.00</td> <td>276.00</td> <td>552.00</td>		N													207.00	276.00	552.00
BT7300 N 19230 S12.40 23.44 195.11 1,162.20 1,464.40 1,24.50 146.80 72.45 146.80 72.45 146.80 72.45 146.80 72.45 146.80 72.45 146.80 72.45 146.80 72.45 146.80 72.45 146.80 72.45 146.80 72.45 146.80 72.45 146.80 72.45 146.80 72.45 146.80 72.45 146.80 72.45 72.45 44.80 72.45 44.80 72.45 44.80 72.45 44.80 72.45		N													234.00	312.00	624.00
B737-80 F Total B33-60 B33-60 B33-60 B33-60		N													243.00	324.00	648.00
BY-T-1000 J TY-2000 BY-100 Light and Light an	B737-900	N	158,000	255.96	823.40	28.64	195.11	1,165.29	1,845.49	1,845.49	724.95	166.00	794.95	166.00	249.00	332.00	664.00
BYT-7000 J 68/00 91.300 83.00 93.00 53.07.50 5.07.50 2.27.20 44.50 1.28.25 1.28.25 1.28.25<	B737-900 WINGLET	N	158,000	255.96	823.40	28.64	195.11	1,165.29	1,845.49	1,845.49	724.95	173.00	794.95	173.00	259.50	346.00	692.00
BY7-300 J 630,00 1,282,60 1,882,00 1,882,00 1,882,00 1,882,00 1,282,60 1,882,00 1,882	B747-100	J	575,000	931.50	1,807.80	62.88	428.37	2,558.43	4,051.83	4,051.83	1,591.65	485.00	1,661.65	485.00	727.50	970.00	1,940.00
BYT-300C F J 68,00 1,22.06 1,12.2.0 30.4 285.60 1,588.40 1,588.40 1,588.40 1,588.60 </td <td>B747-100B/SR/SF</td> <td>J</td> <td>564,000</td> <td>913.68</td> <td>2,530.00</td> <td>88.00</td> <td>599.50</td> <td>3,580.50</td> <td>5,670.50</td> <td>5,670.50</td> <td>2,227.50</td> <td>485.00</td> <td>2,297.50</td> <td>485.00</td> <td>727.50</td> <td>970.00</td> <td>1,940.00</td>	B747-100B/SR/SF	J	564,000	913.68	2,530.00	88.00	599.50	3,580.50	5,670.50	5,670.50	2,227.50	485.00	2,297.50	485.00	727.50	970.00	1,940.00
BY7-300B J 863,00 963,00 963,00 1963,00 963,00 964,00 944,00 945,00 41,24,00 4,124,00 1962,00 445,00 1960,00 445,00 77,7 57,730G J 653,00 954,0 1966,00 44,00 954,0 1962,00 235,00 1963,00 445,00 1963,00 445,00 77,7 57,730G J 653,00 954,0 1964,0 954,0 1962,0 235,00 197,7 3,37,77 1,243,30 253,0 1473,3 123,00 197,7 57,740,7 197,7 197,740,	B747-200	J	630,000	1,020.60	1,688.20	58.72	400.03	2,389.17	3,783.77	3,783.77	1,486.35	485.00	1,556.35	485.00	727.50	970.00	1,940.00
BYA7-300C J C1,000 1,006.22 1,122.40 30.40 256.56 1,588.40 2,175.20 46.00 1,088.20 48.00 1,708.20 48.00 1,708.20 48.00 1,708.20 48.00 1,708.20 48.00 1,778.20 48.00 1,778.20 48.00 1,778.20 48.00 1,778.20 48.00 1,778.20 48.00 1,778.20 48.00 1,778.20 48.00 1,778.20 48.00 1,778.20 48.00 1,778.20 48.00 1,778.20 48.00 1,778.20 48.00 1,778.20 48.00 1,778.20 48.00 1,778.20 48.00 1,778.20 48.00 1,778.20 1,88.00 1,78.20 778.00 1,88.00 1,78.20 778.00 1,88.00 1,78.20 778.00 1,88.00 1,78.20 778.00 1,88.00 1,78.20 778.00 1,88.00 1,78.20 778.00 1,88.00 1,78.20 778.00 1,88.00 778.00 778.00 778.00 778.00 778.00 778.00 778.00 778.00	B747-200 CF	J	630,000	1,020.60	1,122.40	39.04	265.96	1,588.44	2,515.64	2,515.64	988.20	485.00	1,058.20	485.00	727.50	970.00	1,940.00
BYA7-300 J 64.600 17.38 1.08.400 1.08.40 4.64.4 44.03 2.00.04 4.16.24 1.64.24 1.64.240	B747-200B	J	595,000	963.90	1,840.00	64.00	436.00	2,604.00	4,124.00	4,124.00	1,620.00	485.00	1,690.00	485.00	727.50	970.00	1,940.00
BYT-300C J 66,000 981,0 1,198,00 14,60 283,00 1,688,00 1,683,00 1,683,00 1,684,00 1,683,00 1,684,00 1,683,00 1,683,00 1,683,00 1,683,00 1,683,00 1,683,00 1,683,00 1,683,00 1,684,00 1,784,00 <td>B747-200C</td> <td>J</td> <td>621,000</td> <td>1,006.02</td> <td>1,122.40</td> <td>39.04</td> <td>265.96</td> <td>1,588.44</td> <td>2,515.64</td> <td>2,515.64</td> <td>988.20</td> <td>485.00</td> <td>1,058.20</td> <td>485.00</td> <td>727.50</td> <td>970.00</td> <td>1,940.00</td>	B747-200C	J	621,000	1,006.02	1,122.40	39.04	265.96	1,588.44	2,515.64	2,515.64	988.20	485.00	1,058.20	485.00	727.50	970.00	1,940.00
BYA7-300SR J 52000 80.50 2.277.40 99.44 80.61 4.022.24 6.431.44 2.437.20 485.00 1.477.20 485.00 1.477.20 477.20 2.438.71 3.777.27 1.174.40 1.174.20	B747-300	J	564,000	913.68	1,858.40	64.64	440.36	2,630.04	4,165.24	4,165.24	1,636.20	485.00	1,706.20	485.00	727.50	970.00	1,940.00
BY74-400 J 66.000 884.85 1.66.20 54.22 77.23 1.277.27 1.475.35 52.00 1.475.35 52.00 1.475.35 52.00 1.475.35 52.00 1.475.35 52.00 1.475.35 52.00 1.475.35 52.00 1.475.35 52.00 1.475.35 52.00 1.475.35 52.00 1.475.35 52.00 1.475.35 52.00 1.475.35 52.00 1.475.35 52.00 1.475.35 52.00 1.475.35 52.00 1.475.36	B747-300C	J	605,000	980.10	1,196.00	41.60	283.40	1,692.60	2,680.60	2,680.60	1,053.00	485.00	1,123.00	485.00	727.50	970.00	1,940.00
BY7-400C J 011000 1984.82 1.844.80 4.144.31 4.144	B747-300SR	J	525,000	850.50	2,870.40	99.84	680.16	4,062.24	6,433.44	6,433.44	2,527.20	485.00	2,597.20	485.00	727.50	970.00	1,940.00
BY74 GP FREIGHTER J 86.000 1.075.20 1.075.20 1.075.20 1.075.20 1.075.20 1.075.20 1.075.20 1.075.20 1.075.20 1.075.20 1.055.20	B747-400	J	608,000	984.96	1,596.20	55.52	378.23	2,258.97	3,577.57	3,577.57	1,405.35	523.00	1,475.35	523.00	784.50	1,046.00	2,092.00
BYA7-607 FREIGHTER J 666.00 1.078.02 · · · ·<	B747-400C	J	611,000	989.82	1,844.60	64.16	437.09	2,610.51	4,134.31	4,134.31	1,624.05	523.00	1,694.05	523.00	784.50	1,046.00	2,092.00
BT/7-10F J 68.000 11.46.5 1.48.20 7.72 39.48 2.38.22 3.722.22 3.722.22 1.46.10 0000 1.33.10 0000 1.33.10 BT/7-10F J 57.300 N 200.00 77.40 11.60 1.43.14 1.969.21 1.77.55 27.00 1.43.54 2.260.00 1.43.54 2.260.00 1.43.54 2.260.00 1.43.54 2.260.00 1.43.54 2.260.00 1.43.54 2.260.00 1.43.54 2.260.00 1.43.54 2.260.00 1.43.54 2.260.00 1.43.54 2.260.00 1.43.54 2.260.00 1.33.56 2.260.00 1.33.56 2.260.00 1.33.56 2.260.00 3.262.00 1.33.56 2.260.00 3.27.22 1.46.00 1.33.56 2.260.00 3.260.00 1.33.56 2.250.00 3.27.22 1.46.00 1.30.50 2.260.00 3.27.22 1.46.20 3.260.00 1.33.56 2.220.00 3.260.00 1.33.56 2.250.00 3.27.22 2.455.70 2.250.00 3.27.52 2.260.00 <td>B747-400F FREIGHTER</td> <td>J</td> <td>666,000</td> <td>1,078.92</td> <td>-</td> <td>-</td> <td>-</td> <td>-</td> <td>-</td> <td>-</td> <td>-</td> <td>523.00</td> <td>70.00</td> <td>523.00</td> <td>784.50</td> <td>1,046.00</td> <td>2,092.00</td>	B747-400F FREIGHTER	J	666,000	1,078.92	-	-	-	-	-	-	-	523.00	70.00	523.00	784.50	1,046.00	2,092.00
BT/7-10F J 68.000 11.46.5 1.48.20 7.72 39.48 2.38.22 3.722.22 3.722.22 1.46.10 0000 1.33.10 0000 1.33.10 BT/7-10F J 57.300 N 200.00 77.40 11.60 1.43.14 1.969.21 1.77.55 27.00 1.43.54 2.260.00 1.43.54 2.260.00 1.43.54 2.260.00 1.43.54 2.260.00 1.43.54 2.260.00 1.43.54 2.260.00 1.43.54 2.260.00 1.43.54 2.260.00 1.43.54 2.260.00 1.43.54 2.260.00 1.43.54 2.260.00 1.33.56 2.260.00 1.33.56 2.260.00 1.33.56 2.260.00 3.262.00 1.33.56 2.260.00 3.27.22 1.46.00 1.33.56 2.260.00 3.260.00 1.33.56 2.250.00 3.27.22 1.46.00 1.30.50 2.260.00 3.27.22 1.46.20 3.260.00 1.33.56 2.220.00 3.260.00 1.33.56 2.250.00 3.27.22 2.455.70 2.250.00 3.27.52 2.260.00 <td>B747-8F FREIGHTER</td> <td>J</td> <td>763,000</td> <td>1,236.06</td> <td>-</td> <td>-</td> <td>-</td> <td>-</td> <td>-</td> <td></td> <td>-</td> <td>600.00</td> <td>70.00</td> <td>600.00</td> <td>900.00</td> <td>1,200.00</td> <td>2,400.00</td>	B747-8F FREIGHTER	J	763,000	1,236.06	-	-	-	-	-		-	600.00	70.00	600.00	900.00	1,200.00	2,400.00
BYA7LOF J 675.00 91.6 .		J			1,665.20	57.92	394.58	2,356.62	3,732.22	3,732.22	1,466.10		1,536.10		900.00	1,200.00	2,400.00
BTA75P J 40,000 72.00 1,168.40 40.64 278.68 1,68.74 2,618.74 1,028.70 38.60 1,88.70 38.60 777.00 87.60 32.00 77.60 22.00 77.60 22.00 77.60 22.00 77.60 22.00 77.60 22.00 77.60 22.00 77.60 22.00 77.60 22.00 77.60 22.00 77.60 22.00 77.60 22.00 77.60 22.00 77.60 22.00 77.60 22.00 77.60 22.00 77.60 22.00 77.60 22.00 77.60 22.00 77.60 20.00 77.60 20.00 77.60 20.00 77.60 20.00 77.60 20.00 77.60 20.00 77.60 20.00 77.60 20.00 77.60 20.00 77.60 20.00 77.60 20.00 77.60 20.00 77.60 20.00 77.60 20.00 77.60 20.00 77.60 77.60 77.60 77.60 77.60 77.60 <td></td> <td>J</td> <td></td> <td></td> <td>-</td> <td>-</td> <td>-</td> <td>-</td> <td>-</td> <td>-</td> <td>-</td> <td>531.00</td> <td></td> <td></td> <td>796.50</td> <td>1,062.00</td> <td>2,124.00</td>		J			-	-	-	-	-	-	-	531.00			796.50	1,062.00	2,124.00
BT7: 300 WINGLET N 200,000 344.00 87.8400 208.79 1.4 1.989.21 1.989.21 77.355 223.00 84.385 223.00 34.325 23.00 34.00 30.00 30.00 30.00 30.00 30.00 30.00 30.00 30.00 30.00 30.00 30.00 30.00 30.00 30.00 30.00 48.00 1.93.00 2.45.73 2.45.73 2.45.73 0.53.00 2.60.00 1.33.80 2.60.00 30.00 48.00 1.93.00 45.00 1.33.80 2.60.00 1.33.80 2.60.00 1.33.80 2.60.00 1.33.80 2.60.00 1.33.80 2.60.00 1.33.80 2.60.00 1.33.80 2.60.00 1.33.80 2.60.00 1.53.80 3.60.00 1.55.80 2.56.80	B747SP	J	450,000	729.00	1,168.40	40.64	276.86	1,653.54	2,618.74	2,618.74	1,028.70	386.00	1,098.70	386.00	579.00	772.00	1,544.00
BT7: 300 WINGLET N 200,000 344.00 87.8400 208.79 1.4 1.989.21 1.989.21 77.355 223.00 84.385 223.00 34.325 23.00 34.00 30.00 30.00 30.00 30.00 30.00 30.00 30.00 30.00 30.00 30.00 30.00 30.00 30.00 30.00 30.00 48.00 1.93.00 2.45.73 2.45.73 2.45.73 0.53.00 2.60.00 1.33.80 2.60.00 30.00 48.00 1.93.00 45.00 1.33.80 2.60.00 1.33.80 2.60.00 1.33.80 2.60.00 1.33.80 2.60.00 1.33.80 2.60.00 1.33.80 2.60.00 1.33.80 2.60.00 1.33.80 2.60.00 1.53.80 3.60.00 1.55.80 2.56.80	B757-200	N			878.60	30.56	208.19			1,969.21			843.55	207.00	310.50	414.00	828.00
B77-300 N 210,000 342,20 .		N	200,000	324.00	878.60	30.56	208.19	1,243.41	1,969.21	1,969.21	773.55	223.00	843.55	223.00	334.50	446.00	892.00
Bi75-300 Wi Z24,00 362.88 97.89.0 34.08 222.77 1,586.53 2,485.78 2,485.78 265.00 1,033.00 226.60 303.00 266.00 399.90 Bi75-200 FR W 300,00 466.00 1,044.00 38.06 298.42 1,449.38 2,445.78 245.78 963.90 266.00 1,033.40 366.00 399. Bi75-300 W 300,00 466.00 1,054.40 36.64 2,464.31 2,463.93 2,246.93 927.46 322.00 937.46 322.00 937.46 322.00 937.46 322.00 937.45 322.00 937.46 320.00 957.40 1,056.00 1,016.00 97.70 1,016.00 33.05 2,466.01 2,556.20 996.30 37.70 1,08.00 77.70 1,316.00 77.70 2,446.31 2,416.31 2,416.31 2,416.31 1,416.00 1,77.00 1,300.30 97.46 3,20.00 1,316.00 1,77.70 2,446.31 2,416.31 3,416.4 1,416.40 1,416.40 1,416.40 1,416.40 1,416.40 1,416.40 1,416.40 1,416	B757-200PF FREIGHTER	N	210,000	340.20	-	-	-		· -		-	207.00	70.00	207.00	310.50	414.00	828.00
Bi75-300 Wi Z24,00 362.88 97.89.0 34.08 222.77 1,586.53 2,485.78 2,485.78 265.00 1,033.00 226.60 303.00 266.00 399.90 Bi75-200 FR W 300,00 466.00 1,044.00 38.06 298.42 1,449.38 2,445.78 245.78 963.90 266.00 1,033.40 366.00 399. Bi75-300 W 300,00 466.00 1,054.40 36.64 2,464.31 2,463.93 2,246.93 927.46 322.00 937.46 322.00 937.46 322.00 937.46 322.00 937.45 322.00 937.46 320.00 957.40 1,056.00 1,016.00 97.70 1,016.00 33.05 2,466.01 2,556.20 996.30 37.70 1,08.00 77.70 1,316.00 77.70 2,446.31 2,416.31 2,416.31 2,416.31 1,416.00 1,77.00 1,300.30 97.46 3,20.00 1,316.00 1,77.70 2,446.31 2,416.31 3,416.4 1,416.40 1,416.40 1,416.40 1,416.40 1,416.40 1,416.40 1,416.40 1,416	B757-300	N	224,000	362.88	979.80	34.08	232.17	1,386.63	2,196.03	2,196.03	862.65	238.00	932.65	238.00	357.00	476.00	952.00
B/F7-200 W 377-300 44.64 1,04.80 38.08 259.42 1,443.3 2,453.78 2,453.78 69.39 266.00 1,03.30 266.00 399.39 B/F7-300C W 300,00 456.00 1,053.40 36.64 246.47 1,464.37 2,360.99 227.45 301.00 997.45 301.00 497.45 301.00 997.45 301.00 497.45 301.00 497.45 301.00 497.45 307.00 497.45 307.00 497.45 307.00 497.45 307.00 497.45 307.00 497.45 307.00 497.45 307.00 497.45 307.00 497.45 307.00 497.45 307.00 497.45 307.00 497.45 307.00 477.50 70.00 707.00 70.00	B757-300 WINGLET	N			979.80		232.17			2,196.03		257.00	932.65		385.50	514.00	1,028.00
B767-300ER W 300,000 486.00 1,084.00 286.02 1,484.30 2,483.78 2,483.78 98.30 286.00 1,083.30 266.00 399.1 B767-300ER W 320,000 618.40 1,685.40 36.64 2,486.1 1,400.77 2,380.39 2,380.39 827.45 301.00 974.6 301.00 451.4 B777-300ER W 320,000 618.40 1,535.40 356.64 2,491.41 1,400.77 2,380.39 2,374.63 310.10 977.4 301.60 457.60 772.00 1,777.30 2,870.20 2,670.20 1,046.36 475.00 1,775.30 446.00 1,775.30 446.00 1,775.30 445.00 877.4 3,340.44 1,321.20 516.00 1,451.00<		w			1.094.80	38.08	259.42					266.00	1.033.90		399.00	532.00	1,064.00
B767-300 W 300,000 486.00 1,05.340 56.40 248.61 1,480.79 2,360.39 2,360.39 27.45 301.00 997.45 301.00 497.45 B767-300ER WNGLET W 320,000 516.40 1,053.40 366.4 248.61 1,400.77 2,360.39 2,360.39 927.45 321.00 997.45 322.00 997.45 322.00 997.45 322.00 997.45 322.00 997.45 322.00 997.45 322.00 997.45 322.00 997.45 322.00 997.45 322.00 997.45 322.00 997.45 322.00 997.45 322.00 997.45 326.07 63.00 64.00 66.00 66.00 66.00 66.00 66.00 66.00 66.00 66.00 66.00 70.00 47.00 66.00 70.00 47.00 70.00 47.00 70.00 47.00 70.00 47.00 70.00 47.00 70.00 47.00 70.00 47.00 70.00 47.00 70.00 47.00		w													399.00	532.00	1,064.00
B767-300ER W 322,000 618.40 1,08.340 36.64 248.61 1,480.79 2,360.99 227.45 301.00 97.45 322.00 97.45 322.00 97.45 322.00 97.45 322.00 97.45 322.00 97.45 322.00 97.45 322.00 97.45 322.00 97.45 322.00 97.45 322.00 43.3 B767-306ER W 470.00 761.40 1,255.60 2,556.26 2,556.26 1,956.56 446.00 666.06 669.66 B777-2000LR W 442.00 77.44 1,114.40 41.44 222.13 3,516.11 3,516.36 1,426.35 475.00 1,415.36 476.00 1,415.06 1,220.30 670.00 1,405.00 77.00 476.00 77.00 476.00 77.00 476.00 77.00 476.00 77.00 476.00 77.00 476.00 77.00 476.00 77.00 476.00 77.00 476.00 77.00 476.00 77.00 476.00 77.00															451.50	602.00	1,204.00
B767-300ER WINGLET W 3520.00 618.40 (1,08.340 36.46 24.80.79 (2,360.99) (2,360.99) (2,74.5) 322.00 937.20 0.165.30 367.00 55.00 56.00 10.65.30 367.00 10.65.30 367.00 10.65.30 367.00 10.65.30 367.00 10.65.30 367.00 10.65.30 367.00 10.75.50 447.00 17.75.00 17.75.00 17.75.00 17.75.00 14.81.04 14.84.00 867.40 35.81.07 1.381.05 11.85.50 14.81.00 77.73.00 14.82.21 14.88.00 2.77.10 3.81.05 1.381.05 1.381.05 1.481.05 51.00 87.77.30 1.82.20 84.33.15 2.72.78 3.381.05 1.381.05 1.481.05 1.		w													451.50	602.00	1,204.00
brf2+00ER W 330,000 567.00 1,111.00 39.36 28.77 1,177.23 2,258.26 996.30 367.00 1,066.30 367.00 56.00 B777-20020R20ER W 452.000 797.44 1,181.40 41.44 22.57 1,177.23 2,476.29 2,676.29 1,048.95 475.00 1,118.95 475.00 777.00 B777-30020R W 554,000 897.48 1,480.40 51.41 351.51 3,515.17 3,313.13 531.00 1,382.20 551.00 777.00 B777.73 2,271.94 3,340.44 3,340.44 1,312.20 551.00 1,382.30 577.00 856.30 77.00 856.30 77.00 856.30 77.00 856.30 77.00 856.30 77.00 857.44 1,498.40 551.80 3,341.31 3,336.13 1,308.15 47.130.30 77.00 856.30 1,718.30 77.20 3,330.13 3,308.13 1,308.15 47.130.30 77.00 856.30 1,458.40 251.40 1,308.15															483.00	644.00	1,288.00
B777-2002/000/200E/200ER W 440.00 761.40 1,255.80 43.88 277.72.01 2,41.46.3 2,41.46.3 1,105.65 446.00 64.80 777.73.00 W 524.000 844.88 1,568.80 54.56 371.80 2,219.91 3,515.71 3,311.05 518.00 1,415.05 518.00 777.00 1,801.05 518.00 777.00 830.00 777.00 1,801.05 518.00 1,451.05 518.00 777.00 1,801.05 518.00 777.00 1,801.05 518.00 777.00 1,801.05 770.00 805.00 777.00 1,801.05 770.00 805.00 777.00 1,801.05 770.00 805.00 777.00 3,854.10 3,234.10 1,212.03 877.00 1,803.00 1,413.45 853.00 1,433.45 853.00 1,433.45 853.00 1,433.45 853.00 1,433.45 853.00 1,433.45 853.00 1,433.45 853.00 1,433.45 853.00 1,433.45 853.00 1,433.45 853.00 1,433.45 853.00 1															550.50	734.00	1.468.00
B777-300LR W 492,000 797.04 1,191.96 1,191.96 475.00 1,118.95 475.00 1,118.95 475.00 1,118.95 475.00 1,128.95 475.00 1,128.95 475.00 1,128.95 475.00 1,128.95 475.00 1,128.95 475.00 1,128.95 475.00 1,322.0 551.00 1,322.0 551.00 1,322.0 551.00 1,322.0 551.00 1,322.0 551.00 1,328.30 577.00 1,308.		w			1.255.80			1.777.23							669.00	892.00	1.784.00
B777-300 W 524,000 648.88 1,686.80 54.56 2,109.24 3,167.11 3,310.41 1,312.05 51.00 1,382.05 551.00 1,382.05 551.00 1,382.05 551.00 1,382.05 551.00 1,382.05 551.00 828.05 857.00 828.05 857.00 828.05 857.00 828.05 857.00 827.05 857.00 827.05 857.00 827.00 857.00 857.00 857.00 857.00 857.00 857.00 857.00 858.05 1,212.03 3,380.13 3,380.13 3,380.13 1,308.15 472.00 1,378.15 472.00 768.00 777.00 878.70 787.00 1,308.05 1,378.15 472.00 71.07.05 434.00 1,378.15 472.00 1,378.15 472.00 73.00 434.00 1,38.75 1,308.15 472.00 1,378.15 472.00 73.00 434.00 1,38.75 434.00 28.00 2,382.25 2,832.5 2,832.5 2,832.5 2,832.5 2,832.5 2,832.5 2,832.5 2,832.5 2,832.5 2,832.5 2,832.5 2,832.5 2,832.5 2		w			,			1.686.09				475.00	,		712.50	950.00	1,900.00
B777 S54,000 S75,000		w			1.568.60	54.56							1.451.05		777.00	1,036.00	2,072.00
B777 FREIGNTER W 575.00 931.69 - - - -<		w													826.50	1,102.00	2,204.00
PT77-8W542.0077.0.0 <td></td> <td>w</td> <td></td> <td></td> <td>-</td> <td>-</td> <td>-</td> <td>-</td> <td>-</td> <td>-</td> <td>-</td> <td></td> <td></td> <td></td> <td>712.50</td> <td>950.00</td> <td>1,900.00</td>		w			-	-	-	-	-	-	-				712.50	950.00	1,900.00
b777-9 W 557,000 95.94 1,605.40 55.84 32.07 2,271.39 3,588.19 1,413.45 65.00 1,433.45 637.00 762.09 722.90 1,485.80 51.88 352.07 2,273 3,30.13 3,30.13 1,31.36.15 472.00 1,78.15 472.00 75.85 75.74 W 330.01 1,337.15 472.00 75.85 75.85 2,402.23 943.65 332.00 1,013.65 332.00 658.65 558.65 558.65 154.65 167.75 30.00 1103.75 334.00 658.65 667.75 30.00 1102.40 28.00 42.00 42.00 42.00 42.00 42.00 42.00 42.00 42.00 42.00 42.00 42.00 42.00 42.00 42.00 42.00 43.00 42.00 42.00 43.00 42.00 43.00 43.00 42.00 43.00<		w			1.499.60	52.16	355.34	2.122.26	3.361.06	3.361.06	1.320.30	577.00			865.50	1,154.00	2,308.00
B737-10 W 445,000 72.09 1,485,80 51.88 52.07 2,102.73 3,330.13 1,308.15 472.00 1,378.15 472.00 788. B737-4 W 425.00 668.50 1,265.00 44.00 299.75 1,790.25 2,835.25 2,113.75 434.00 1,183.75 434.00 661.50 BAE 100 C 25.000 37.25 36.80 1.28 8.72 552.08 82.48 62.45 32.40 0.80 102.40 22.00 42.		w					380.41			3.598.19					952.50	1,270.00	2,540.00
B77-8 W 380.00 615.60 1.071.80 372.8 253.97 1.516.83 2.402.23 943.65 392.00 1.113.65 392.00 1.113.65 392.00 1.113.75 434.00 651.30 BAE 100 C 250.00 40.50 99.00 1.265.00 44.00 29.85.25 2.835.25 2.835.25 1.113.75 434.00 10.74 30.00 453.75 BAE 125.000 C 23.000 37.26 36.80 1.28 8.72 52.08 82.48 82.48 32.40 28.00 42.0 28.00 42.2 BAE 146-100 N 86.00 137.70 331.00 13.42 89.38 53.32 876.35 344.25 87.00 14.03 95.00 14.23 95.00 14.23 95.00 14.23 95.08 166.66 886.66 346.30 95.00 14.43 95.00 14.25 97.00 130.0 130.0 130.0 130.0 130.0 130.0 130.0 130.0 130.0		w		720.90		51.68	352.07								708.00	944.00	1.888.00
BAF74P W 425,000 686,500 1,260,00 299,75 1,700,25 2,283,25 1,113,75 434,00 61,183,75 434,00 61,183,75 BAE 1000 C 25,000 37,26 36,80 1,28 8.72 52,08 82,48 82,44 32,40 28,00 102,40 22,00 44,00 44,00 44,00 33,70 39,10 13,16 93,74 59,36 86,66 346,30 96,00 44,12 67,00 44	B787-8	w				37.28	253.97					392.00			588.00	784.00	1.568.00
BAE 1000 C 25,000 40.50 69.00 2.40 16.35 97.65 154.65 154.65 60.75 30.00 130.75 30.00 45. BAE 125,400 C 23,000 37.26 36.80 1.28 8.72 52.08 82.48 82.44 32.40 28.00 102.40 28.00 42. BAE 146-100 N 84,000 136.08 377.20 13.12 99.38 533.82 845.42 32.40 28.00 402.10 80.00 41.42 87.00 140.00 BAE 146-300 N 89,000 144.18 395.60 37.6 93.74 599.86 886.66 348.30 95.00 418.35 95.00 418.35 56.00 199. BAE 242 F43 /HS 748 C 38,000 61.56 230.00 8.00 53.37 455.9 15.50 202.50 73.00 272.50 73.00 172.5 35.0 92.00 138.0 92.65 553.35 876.35 344.25	B787-9	w	425.000	688.50		44.00	299.75				1,113,75	434.00	1,183,75	434.00	651.00	868.00	1.736.00
BAE 125 (ALL) C 23,000 37.26 36.80 1.28 8.72 52.08 82.48 82.44 32.40 28.00 102.40 28.00 42.8 BAE 125-800 C 23,000 37.26 36.80 1.28 8.72 52.08 82.48 82.44 32.40 28.00 102.40 28.00 42.2 BAE 146-200 N 85,000 137.70 391.00 13.60 92.65 553.35 876.35 374.55 344.25 87.00 414.8.30 95.00 148.3 95.00 148.3 95.00 142.3 87.00 142.3 87.00 142.3 87.00 142.3 87.00 142.3 87.00 142.3 87.00 142.3 87.00 142.3 87.00 142.3 87.00 142.3 87.00 142.3 87.00 142.3 87.00 142.3 87.00 142.3 87.00 142.3 87.00 142.3 87.00 142.3 87.00 142.3 87.00 142.4 87.00	BAE 1000	с	25.000	40.50	69.00	2.40	16.35	97.65	154.65	154.65	60.75	30.00	130.75	30.00	45.00	60.00	120.00
BAE 146-100 N 84,000 13.6.08 377.20 13.12 98.38 533.82 846.42 845.42 332.10 80.00 402.10 80.00 120. BAE 146-200 N 85,000 137.70 391.00 13.60 92.65 553.35 876.35 876.35 344.25 87.00 414.25 87.00 141.25 87.00 141.25 87.00 141.25 87.00 141.25 87.00 141.25 87.00 141.25 87.00 141.25 87.00 141.25 87.00 141.25 87.00 142.55 87.00 142.55 87.00 142.55 87.00 142.55 87.00 142.55 87.00 142.55 87.00 145.50 25.50 515.50 20.50 73.00 272.5 73.00 100.00 136.00 155.07 155.50 155.50 26.50 45.70 721.70 721.70 28.50 92.00 35.50 92.00 35.50 92.00 35.50 140.30 95.00 142.5 87.00 140.00 120.00 82.48 82.48 82.48 82.48 32.40		с													42.00	56.00	112.00
BAE 146-200 N 85,000 137.70 391.00 13.60 92.65 553.35 876.35 876.35 344.25 87.00 444.25 87.00 142.25 BAE 146-300 N 89,000 144.18 395.60 13.76 93.74 559.86 886.66 346.30 95.00 414.25 87.00 142.2 BAE 748 / HS 748 C 33,000 61.56 230.00 8.00 54.50 325.50 515.50 202.50 73.00 272.50 73.00 136.0 BAE AYRO RJ100 N 89,000 144.18 395.60 13.76 93.74 559.86 886.66 348.30 95.00 418.30 95.00 142.2 BAE AVRO RJ100 N 89,000 144.18 395.60 13.76 93.74 559.86 886.66 348.30 95.00 418.30 95.00 142.2 BAE AVRO RJ100 N 84,000 136.08 37.72 13.12 83.38 2845.2 845.42 344.52 <td< td=""><td></td><td>с</td><td></td><td></td><td></td><td></td><td></td><td></td><td></td><td></td><td></td><td></td><td></td><td></td><td>42.00</td><td>56.00</td><td>112.00</td></td<>		с													42.00	56.00	112.00
BAE 146-300 N 89,000 144.18 395.60 13.76 93.74 559.86 886.66 886.66 348.30 95.00 418.30 95.00 142.3 BAE 748 /HS 748 C 16,000 25.92 87.40 3.04 20.71 122.69 195.89 195.89 76.95 26.00 144.95 226.00 39. BAE 748 /HS 748 C 49.000 79.38 322.00 11.20 76.30 455.70 721.70 283.50 92.00 353.50 92.00 138.0 BAE AVRO RJ100 N 89.000 144.18 395.60 13.76 93.74 559.86 886.66 388.30 95.00 418.30 95.00 142.1 BAE AVRO RJ100 N 84.000 136.08 377.20 13.12 89.33 533.52 845.42 845.42 845.42 845.42 845.42 845.42 845.42 845.42 845.42 845.42 845.42 845.42 845.42 845.42 845.42 845.42	BAE 146-100	N	84.000	136.08	377.20	13.12	89.38	533.82	845.42	845.42	332.10	80.00	402.10	80.00	120.00	160.00	320.00
BAE 146-300 N 89,000 144.18 395.60 13.76 93.74 559.86 886.66 886.66 348.30 95.00 418.30 95.00 142.1 BAE 784 /HS 748 C 16,000 25.92 87.40 3.04 2.071 123.69 195.89 76.95 26.00 146.95 226.00 39.10 BAE 748 /HS 748 C 49,000 79.38 322.00 11.20 76.30 455.70 721.70 283.50 92.00 353.50 92.00 138.0 BAE AVRO RJ100 N 89,000 144.18 395.60 13.76 93.74 559.86 886.66 386.66 348.30 95.00 418.30 95.00 142.2 BAE AVRO RJ100 N 84.000 136.08 377.20 13.12 89.38 533.82 845.42 845.42 344.25 87.00 414.25 87.00 130.0 BAE AVRO RJ70 N 85.000 137.70 391.00 136.0 22.00 332.50 <td< td=""><td></td><td></td><td></td><td></td><td></td><td></td><td></td><td></td><td></td><td></td><td></td><td></td><td></td><td></td><td>130.50</td><td>174.00</td><td>348.00</td></td<>															130.50	174.00	348.00
BAE 32EP C 16,000 25.92 87.40 3.04 20.71 123.69 195.89 195.89 76.95 26.00 146.95 26.00 39.4 BAE 748 / HS 748 C 36,000 61.66 230.00 8.00 54.50 515.50 515.50 202.50 73.00 272.50 73.00 120.0 138.0 BAE ATP C 49,000 79.33 322.00 11.20 76.30 455.70 721.70 721.70 283.50 92.00 338.0 92.00 138.0 BAE AYRO RJ100 N 89,000 144.18 395.60 13.76 93.74 559.86 886.66 386.65 348.30 95.00 414.25 87.00 140.0 BAE AYRO RJ85 N 85.000 13.70 391.00 13.60 92.65 553.35 876.35 544.62 32.40 22.00 130.75 22.00 33.0 BEECH 400A C 16,000 25.92 87.40 3.04 20.71 1		N											418.30		142.50	190.00	380.00
BAE 748 / HS 748 C 39,000 61.56 230.00 8.00 54.50 325.50 515.50 202.50 73.00 272.50 73.00 109. BAE ATP C 49,000 79.38 322.00 11.20 76.30 455.70 721.70 721.70 283.50 92.00 353.50 92.00 136.0 95.00 142.18 395.60 142.0 353.50 92.00 136.0 95.00 142.18 395.60 142.0 850.00 142.18 395.00 142.0 80.00 140.0 80.00 140.0 80.00 142.0 80.00 142.0 80.00 142.0 80.00 142.0 80.00 142.0 80.00 142.0 80.00 142.0 80.00 142.0 80.00 142.0 80.00 142.0 80.00 142.0 81.0 80.00 142.0 81.0 81.0 82.48 82.48 82.48 82.40 102.0 102.40 120.0 33.82 82.48 82.48 82.48 82.4		c													39.00	52.00	104.00
BAE ATP C 49,000 79.38 322.00 11.20 76.30 455.70 721.70 721.70 283.50 92.00 353.50 92.00 138.0 BAE AYRO RJ70 N 89,000 144.18 395.60 13.76 93.74 559.86 886.66 886.66 348.30 95.00 418.30 95.00 120.0 BAE AYRO RJ70 N 85.00 137.70 391.00 13.60 92.65 553.35 876.35 344.25 87.00 414.25 87.00 130.0 BEECH 400A C 16,000 25.92 36.80 1.28 8.72 52.08 82.48 82.48 32.40 22.00 102.40 22.00 33. BEECH 499 C 15,000 24.30 69.00 2.40 16.35 97.65 154.65 164.65 60.75 22.00 130.76 33.00 51.00 4.00 2.43 36.80 12.8 87.2 52.08 82.48 82.48 32.40 19.00		С													109.50	146.00	292.00
BAE AVRO RJ100 N 89,000 144.18 395.00 13.76 93.74 559.86 886.66 348.30 95.00 418.30 95.00 142.0 BAE AVRO RJ50 N 84,000 136.08 377.20 13.12 89.38 533.82 845.42 845.42 332.10 80.00 402.10 80.00 120. BAE AVRO RJ85 N 85,000 137.70 391.00 13.60 92.65 553.35 876.35 344.25 87.00 414.25 87.00 412.20 33.0 BEECH 400A C 16,000 25.92 87.40 16.35 97.65 154.65 164.65 60.75 22.00 130.75 22.00 33.0 BEECH B-1900 C/D C 16,000 25.92 87.40 3.04 20.71 123.69 195.89 76.95 34.00 146.95 34.00 51.0 BEELH S-1900 C/D C 16,000 24.30 18.40 0.64 4.36 26.04 412.4 41.24	BAE ATP	с	49.000	79.38	322.00	11.20	76.30	455.70	721.70	721.70	283.50	92.00	353.50	92.00	138.00	184.00	368.00
BAE AVRO RJ70 N 84,000 136.08 377.20 13.12 89.38 533.82 845.42 332.10 80.00 402.10 80.00 120.0 BAE AVRO RJ85 N 85,000 137.70 391.00 13.60 92.65 553.35 876.35 876.35 344.25 87.00 414.25 87.00 130.2 33.82 BEECH 400A C 16,000 25.92 36.80 12.8 87.2 52.08 82.48 82.48 52.40 22.00 102.40 22.00 33.82 BEECH 99 C 15,000 24.30 69.00 2.40 16.35 97.65 154.65 60.75 22.00 130.75 22.00 33.82 BEECH B-1900 C/D C 16,000 24.30 36.80 12.8 87.2 52.8 82.48 82.48 32.40 19.00 40.2.0 19.00 24.0 19.00 24.0 19.00 24.0 19.00 24.0 19.00 24.0 19.00 24.0	BAE AVRO RJ100	N			395.60		93.74					95.00	418.30	95.00	142.50	190.00	380.00
BEECH 400A C 16,000 25.92 36.80 1.28 8.72 52.08 82.48 82.48 32.40 22.00 102.40 22.00 33.3 BEECH 99 C 15,000 24.30 69.00 2.40 16.35 97.65 154.65 154.65 60.75 22.00 130.75 22.00 33.4 BEECH 99 C 15,000 24.30 36.80 1.28 97.65 154.65 154.65 60.75 22.00 130.75 22.00 35.4 BEECH H900 C/D C 16,000 24.30 36.80 1.28 8.72 52.08 82.48 82.48 32.40 19.00 102.40 19.00 28.4 BELLANCA (ALL) M-1 15,000 24.30 18.40 0.64 4.36 26.04 41.24 41.24 16.20 19.00 86.20 19.00 22.00 33.4 BOEING BUSINESS BBJ N 147,000 238.14 115.00 4.00 27.25 162.75		N		136.08	377.20	13.12	89.38	533.82	845.42	845.42	332.10	80.00	402.10	80.00	120.00	160.00	320.00
BEECH 400A C 16,000 25.92 36.80 1.28 8.72 52.08 82.48 32.40 22.00 102.40 22.00 33.3 BEECH 99 C 15,000 24.30 69.00 2.40 16.35 97.65 154.65 154.65 60.75 22.00 130.75 22.00 33.4 BEECH 99 C 16,000 25.92 87.40 3.04 20.71 123.89 195.89 156.55 54.40 146.95 34.00 146.95 34.00 102.40 19.00 2.40 15.00 24.30 36.80 1.28 8.72 52.08 82.48 82.48 32.40 19.00 102.40 19.00 2.80 BELCH (EXCEPT LISTED) M-1 15.00 24.30 36.80 1.28 8.72 52.08 82.48 82.48 32.40 19.00 86.20 19.00 2.40 19.00 2.40 19.00 2.40 19.00 2.40 19.00 2.40 19.00 2.40 10	BAE AVRO RJ85	N	85.000			13.60		553.35	876.35				414.25		130.50	174.00	348.00
BEECH 99 C 15,000 24.30 69.00 2.40 16.35 97.65 154.65 154.65 60.75 22.00 130.75 22.00 33.3 BEECH B-1900 C/D C 16,000 25.92 87.40 3.04 20.71 123.69 195.89 195.89 76.95 34.00 146.95 34.00 51.00 23.0 BEECH B-1900 C/D M-1 15,000 24.30 36.80 1.28 8.72 52.08 82.48 82.40 19.00 102.40 19.00 28.0 BELLANCA (ALL) M-1 15,000 24.30 18.40 0.64 4.36 26.04 41.24 41.24 16.20 19.00 86.20 19.00 28.0 BOEING BUSINESS BBJ2 N 134,000 238.14 115.00 4.00 27.25 162.75 257.75 257.75 101.25 138.00 171.25 138.00 207.25 162.75 257.75 257.75 101.25 173.00 171.25 173.00 250.0 <td></td> <td>33.00</td> <td>44.00</td> <td>88.00</td>															33.00	44.00	88.00
BEECH B-1900 C/D C 16,000 25.92 87.40 3.04 20.71 123.69 195.89 76.95 34.00 146.95 34.00 51.1 BEECH B-1900 C/D M-1 15,000 24.30 36.80 1.28 8.72 52.08 82.48 82.48 32.40 19.00 102.40 19.00 28. BELLANCA (ALL) M-1 15,000 24.30 18.40 0.64 4.36 26.04 41.24 41.24 16.20 19.00 86.20 19.00 28. BOEING BUSINESS BBJ N 134,000 217.08 115.00 4.00 27.25 162.75 257.75 101.25 138.00 171.25 138.00 243.30 BOEING BUSINESS BBJ3 N 146,000 236.52 115.00 4.00 27.25 162.75 257.75 101.25 173.00 171.25 173.00 243.30 BOEING BUSINESS BBJ3 N 134,000 217.08 131.89 787.71 1,247.51 1,247.51 138.0		ċ			69.00				154 65	154 65					33.00	44.00	88.00
BEECH(EXCEPT LISTED) M-1 15,000 24.30 36.80 1.28 8.72 52.08 82.48 32.40 19.00 102.40 19.00 28.40 BEELANCA (ALL) M-1 15,000 24.30 18.40 0.64 4.36 26.04 41.24 41.24 16.20 19.00 86.20 19.00 28.40 BOEING BUSINESS BBJ N 134,000 217.08 115.00 4.00 27.25 162.75 257.75 257.75 101.25 138.00 171.25 162.00 243.3 BOEING BUSINESS BBJ2 N 147,000 238.14 115.00 4.00 27.25 162.75 257.75 257.75 101.25 173.00 171.25 162.00 243.3 BOEING BUSINESS BBJ3 N 146,000 236.52 115.00 4.00 27.25 162.75 257.75 257.75 101.25 173.00 171.25 173.00 273.0 250.00 243.3 BOEING KC-46 W 310,000 556.60		•													51.00	68.00	136.00
BELANCA (ALL) M-1 15,000 24.30 18.40 0.64 4.36 26.04 41.24 41.24 16.20 19.00 86.20 19.00 28.3 BOEING BUSINESS BBJ N 134,000 217.08 115.00 4.00 27.25 162.75 257.75 257.75 101.25 138.00 171.25 138.00 243.0 BOEING BUSINESS BBJ2 N 147,000 238.14 115.00 4.00 27.25 162.75 257.75 257.75 101.25 138.00 171.25 138.00 243.3 BOEING BUSINESS BBJ3 N 146,000 238.52 115.00 4.00 27.25 162.75 257.75 257.75 101.25 173.00 171.25 173.00 250.275 101.25 173.00 171.25 173.00 272.5 162.75 257.75 101.25 173.00 171.25 173.00 250.275 101.25 173.00 171.25 173.00 250.275 101.25 138.00 560.05 138.00 207.25		•													28.50	38.00	76.00
BOEING BUSINESS BBJ N 134,000 217.08 115.00 4.00 27.25 162.75 257.75 101.25 138.00 171.25 138.00 207.4 BOEING BUSINESS BBJ2 N 147,000 238.14 115.00 4.00 27.25 162.75 257.75 257.75 101.25 162.00 171.25 162.00 243.00 27.25 162.75 257.75 257.75 101.25 162.00 171.25 162.00 243.00 259.15 101.25 162.00 171.25 173.00 171.25 173.00 259.15 257.75 257.75 257.75 101.25 173.00 171.25 173.00 259.15 259.15 101.25 173.00 171.25 173.00 259.15 259.15 101.25 173.00 171.25 173.00 259.15 257.75 125.1 124.01 124.01 124.01 124.01 124.01 124.01 124.01 124.01 124.01 126.00 259.15 257.75 125.1 126.01 136.00 126															28.50	38.00	76.00
BOEING BUSINESS BBJ2 N 147,000 238.14 115.00 4.00 27.25 162.75 257.75 101.25 162.00 171.25 162.00 243.15 BOEING BUSINESS BBJ3 N 146,000 236.52 115.00 4.00 27.25 162.75 257.75 257.75 101.25 173.00 171.25 173.00 254.3 BOEING GUSINESS BBJ3 N 146,000 236.52 115.00 4.00 27.25 162.75 257.75 101.25 173.00 171.25 173.00 250.05 173.00 272.0 162.75 257.75 101.25 173.00 171.25 173.00 250.05 133.00 560.05 133.00 260.02 260.00 270.0 270.0 270.0 280.00 240.05 280.00 70.00 280.00 280.00 240.05 280.00 240.05 280.00 240.05 250.00 70.00 280.00 240.05 260.00 70.00 280.00 240.05 260.00 70.00 142.90 97.00			,			0.01									207.00	276.00	552.00
BOEING BUSINESS BBJ3 N 146,00 236,52 115,00 4.00 27.25 162.75 257.75 257.75 101.25 173.00 171.25 173.00 259.75 BOEING C40A N 134,000 217.08 556.00 19.36 131.89 787.71 1,247.51 1,90.05 138.00 560.05 138.00 207.75 BOEING C40A N 130,000 502.20 - - - 280.00 70.00 280.00 420.00 BOBBARDIER700 GLOBAL C 79,000 127.98 82.80 2.88 19.62 117.18 185.58 185.58 72.90 97.00 142.90 97.00 142.90 97.00 142.90 240.0 C+30 HERCULES/L100 N 135,000 188.70 - - - - - 160.00 70.00 160.00 240.0 TRANSALL C-160 N 104,000 168.48 - - - - - 161.00 70.00 151.00<						-1100									243.00	324.00	648.00
BOEING C40A N 134,000 217.08 556.60 19.36 131.89 787.71 1,247.51 1,247.51 490.05 138.00 560.05 138.00 207.00 BOEING KC-46 W 310,000 502.0 - - - - - - 280.00 70.00 280.00 420.0 BOMBARDIER700 GLOBAL C 79,000 127.98 82.80 2.88 19.62 117.18 185.58 72.90 97.00 142.90 97.00 142.90 27.00 240.00 240.00 240.00 240.00 160.00 70.00 160.00 240.00 240.00 240.00 240.00 151.00 70.00 150.00 240.00 240.00 240.00 151.00 70.00 151.00 240.00 240.00 240.00 240.00 151.00 70.00 151.00 70.00 151.00 240.00 240.00 240.00 240.00 240.00 240.00 240.00 240.00 240.00 240.00 240.00															259.50	346.00	692.00
BOEING KC-46 W 310,000 502.20 - - - - - - 280.00 70.00 280.00 420.00 BOMBARDIER700 GLOBAL C 79,000 127.98 82.80 2.88 19.62 117.18 185.58 185.58 72.90 97.00 142.90 97.00 142.90 97.00 145.90 240.00															207.00	276.00	552.00
BOMBARDIER700 GLOBAL C 79,000 127.98 82.80 2.88 19.62 117.18 185.58 185.58 72.90 97.00 142.90 97.00 145.55 C-130 HERCULES/L100 N 135,000 218.70 - - - - 160.00 70.00 160.00 240.00 TRANSALL C-160 N 104,000 168.48 - - - - - 151.00 70.00 151.00 226.00								-	1,247.31	1,247.31	+30.05				420.00	560.00	1,120.00
C-130 HERCULES/L100 N 135,000 218.70 160.00 70.00 160.00 240. TRANSALL C-160 N 104,000 168.48 151.00 70.00 151.00 226.		••			82.80	2.89	19.62	117 19	185 59	185 59	72 00				420.00	194.00	388.00
TRANSALL C-160 N 104,000 168.48 151.00 70.00 151.00 226.					02.00	2.00	15.02	117.10	105.50	105.50	12.30				240.00	320.00	640.00
					-	-	-	-	-	-	-					320.00	604.00
0-1/ GLOBENNASTEN W 300,000 333.00					-	-	-	-	-	-	-					632.00	1,264.00
	G-17 GLODEWASTER	vv	560,000	333.00	-	-	-	-	-	-	-	310.00	10.00	310.00	4/4.00	032.00	1,204.00



				All Airlines		CUTE		All Airlines	GAC					Aircraft F	arking	
		Landing	Landing	Domestic	All Departing	RENTAL	All Airlines	International	International	GAC Domestic	GAC/Remote	Terminal			16-30	
Aircraft Type	Size	Weight	Charges	Arrival	Cute Gates	FEE	Departure	Arrival	Arrival	Arriv/Dep	Fuel Stop	Fuel Stop	1-5 Days		Days	31+ Day
-12J HURON	с	16,000	25.92	87.40	3.04	20.71	123.69	195.89	195.89	76.95	34.00	146.95	34.00	51.00	68.00	
-27J Spartan -5 GALAXY	J	67,000 636,000	108.54 1,030.32	-	-	-	-	-	-	-	76.00 574.00	70.00 70.00	76.00 574.00	114.00 861.00	152.00 1,148.00	
-390 MILLENNIUM	J	165,000	1,030.32	368.00	- 12.80	- 87.20	- 520.80	824.80	- 824.80	- 324.00	138.00	394.00	574.00	207.00	276.00	
ESSNA, 408SkyCourier	c	19,000	30.78	87.40	3.04	20.71	123.69	195.89	195.89	76.95	43.00	146.95	43.00	64.50	86.00	
ESSNA, 408 SkyCourier Freighter	č	19,000	30.78	-	-	-	-	-	-	-	43.00	70.00	43.00	64.50	86.00	
anadair CL-415	с	37,000	59.94	-	-	-	-	-	-	-	65.00	70.00	65.00	97.50	130.00	260
anadair CL-44D4	N	175,000	283.50	-	-	-	-	-	-	-	231.00	70.00	231.00	346.50	462.00	
anadair CL-600s	С	33,000	53.46	55.20	1.92	13.08	78.12	123.72	123.72	48.60	47.00	118.60	47.00	70.50	94.00	
ASA 212/100/300/400	c	17,000	27.54	119.60	4.16	28.34	169.26	268.06	268.06	105.30	30.00	175.30	30.00	45.00	60.00	
ASA CN-235-300 ESSNA 100 Series	С М-1	32,000 15.000	51.84 24.30	161.00 18.40	5.60 0.64	38.15 4.36	227.85 26.04	360.85 41.24	360.85 41.24	141.75 16.20	64.00 19.00	211.75 86.20	64.00 19.00	96.00 28.50	128.00 38.00	
ESSNA 100 Series ESSNA 200 Series	M-1	15,000	24.30	27.60	0.84	4.36	26.04	61.86	61.86	24.30	19.00	94.30	19.00	28.50	38.00	
ESSNA 200 Series	M-1	15,000	24.30	36.80	1.28	8.72	52.08	82.48	82.48	32.40	19.00	102.40	19.00	28.50	38.00	
hallenger 300	c	34,000	55.08	36.80	1.28	8.72	52.08	82.48	82.48	32.40	47.00	102.40	47.00	70.50	94.00	
hallenger 650	с	38,000	61.56	46.00	1.60	10.90	65.10	103.10	103.10	40.50	48.00	110.50	48.00	72.00	96.00	192
hallenger 850	С	47,000	76.14	64.40	2.24	15.26	91.14	144.34	144.34	56.70	65.00	126.70	65.00	97.50	130.00	260
irrus SR20/SR22	M-1	15,000	24.30	18.40	0.64	4.36	26.04	41.24	41.24	16.20	19.00	86.20	19.00	28.50	38.00	
irrus Vision Jet SF 50	с	15,000	24.30	27.60	0.96	6.54	39.06	61.86	61.86	24.30	19.00	94.30	19.00	28.50	38.00	
ITATION 680	с	27,000	43.74	36.80	1.28	8.72	52.08	82.48	82.48	32.40	43.00	102.40	43.00	64.50	86.00	
	c	28,000	45.36 24.30	41.40 32.20	1.44	9.81 7.63	58.59	92.79 72.17	92.79	36.45	49.00 22.00	106.45 98.35	49.00	73.50 33.00	98.00	
ITATION JET CJ1	с с	15,000 15.000	24.30 24.30	32.20 41.40	1.12 1.44	7.63 9.81	45.57 58.59	72.17 92.79	72.17 92.79	28.35 36.45	22.00 26.00	98.35 106.45	22.00 26.00	33.00 39.00	44.00 52.00	
ITATION JET CJ2	c	15,000	24.30	41.40	1.44	9.81	58.59	92.79	92.79	36.45	30.00	106.45	30.00	45.00	60.00	
ITATION JET CJ4	č	16,000	25.92	46.00	1.60	10.90	65.10	103.10	103.10	40.50	29.00	110.50	29.00	43.50	58.00	
itation C560XL	č	19,000	30.78	50.60	1.76	11.99	71.61	113.41	113.41	44.55	31.00	114.55	31.00	46.50	62.00	
itation 700 Longitude	c	34,000	55.08	27.60	0.96	6.54	39.06	61.86	61.86	24.30	55.00	94.30	55.00	82.50	110.00	
itation I / II	с	15,000	24.30	36.80	1.28	8.72	52.08	82.48	82.48	32.40	22.00	102.40	22.00	33.00	44.00	
itation III/VI/VII	С	20,000	32.40	41.40	1.44	9.81	58.59	92.79	92.79	36.45	32.00	106.45	32.00	48.00	64.00	12
itation V	с	15,000	24.30	36.80	1.28	8.72	52.08	82.48	82.48	32.40	27.00	102.40	27.00	40.50	54.00	
TATION X	С	31,000	50.22	55.20	1.92	13.08	78.12	123.72	123.72	48.60	43.00	118.60	43.00	64.50	86.00	
N-235-220	с	32,000	51.84	161.00	5.60	38.15	227.85	360.85	360.85	141.75	64.00	211.75	64.00	96.00	128.00	
ONVAIR 340/440/600	C N	47,000	76.14	207.00	7.20	49.05	292.95	463.95	463.95	182.25	89.00	252.25	89.00	133.50	178.00	
ONVAIR 5800U ONVAIR CV240	N C	58,000 40,000	93.96 64.80	- 197.80	- 6.88	- 46.87	- 279.93	- 443.33	443.33	- 174.15	92.00 73.00	70.00 244.15	92.00 73.00	138.00 109.50	184.00 146.00	
ONVAIR CV240 ONVAIR CV580	c	52,000	84.24	207.00	7.20	49.05	292.95	443.33	443.33	174.15	92.00	252.25	92.00	138.00	184.00	
ONVAIR CV640	č	52,000	84.24	207.00	7.20	49.05	292.95	463.95	463.95	182.25	92.00	252.25	92.00	138.00	184.00	
S100	Ň	112,000	181.44	506.00	17.60	119.90	716.10	1,134.10	1,134.10	445.50	141.00	515.50	141.00	211.50	282.00	
S300	N	127,000	205.74	621.00	21.60	147.15	878.85	1,391.85	1,391.85	546.75	156.00	616.75	156.00	234.00	312.00	
URTISS C-46	С	46,000	74.52	285.20	9.92	67.58	403.62	639.22	639.22	251.10	88.00	321.10	88.00	132.00	176.00	
C-3 Pax	с	27,000	43.74	142.60	4.96	33.79	201.81	319.61	319.61	125.55	65.00	195.55	65.00	97.50	130.00	
C-4 (C-54)	N	63,000	102.06	202.40	7.04	47.96	286.44	453.64	453.64	178.20	118.00	248.20	118.00	177.00	236.00	
C-6B Pax	N	88,000	142.56	354.20	12.32	83.93	501.27	793.87	793.87	311.85	132.00	381.85	132.00	198.00	264.00	
C-7	N	102,000	165.24	418.60	14.56	99.19	592.41	938.21	938.21	368.55	140.00	438.55	140.00	210.00	280.00	
C-8-51/52/53	N N	207,000	335.34 388.80	777.40	27.04	184.21	1,100.19	1,742.39	1,742.39	684.45	229.00 229.00	754.45 754.45	229.00	343.50	458.00 458.00	
C-8-54 / 55 C-8-61/71	N	240,000 249.000	388.80 403.38	777.40 874.00	27.04 30.40	184.21 207.10	1,100.19 1.236.90	1,742.39 1.958.90	1,742.39 1,958.90	684.45 769.50	229.00	754.45 839.50	229.00 285.00	343.50 427.50	458.00 570.00	
C-8-62/72	N	249,000	396.90	768.20	26.72	182.03	1,236.90	1,958.90	1,721.77	676.35	250.00	746.35	250.00	375.00	500.00	
C-8-63/73	N	275,000	445.50	952.20	33.12	225.63	1,347.57	2,134.17	2,134.17	838.35	297.00	908.35	297.00	445.50	594.00	
C-9-10 Pax	N	82,000	132.84	386.40	13.44	91.56	546.84	866.04	866.04	340.20	100.00	410.20	100.00	150.00	200.00	
C-9-30 Pax	N	99.000	160.38	464.60	16.16	110.09	657.51	1,041.31	1.041.31	409.05	119.00	479.05	119.00	178.50	238.00	
C-9-40 Pax	N	102,000	165.24	460.00	16.00	109.00	651.00	1,031.00	1,031.00	405.00	125.00	475.00	125.00	187.50	250.00	
C-9-50 Pax	N	110,000	178.20	552.00	19.20	130.80	781.20	1,237.20	1,237.20	486.00	133.00	556.00	133.00	199.50	266.00	53
C-10-10/15 Pax	w	363,000	588.06	1,389.20	48.32	329.18	1,966.02	3,113.62	3,113.62	1,223.10	303.00	1,293.10	303.00	454.50	606.00	
C-10-30/40 Ftr	w	436,000	706.32	-	-	-	-	-	-	-	321.00	70.00	321.00	481.50	642.00	
C-10-30/40 Pax	w	403,000	652.86	1,255.80	43.68	297.57	1,777.23	2,814.63	2,814.63	1,105.65	319.00	1,175.65	319.00	478.50	638.00	
Havilland 114	M-1	15,000	24.30	64.40	2.24	15.26	91.14	144.34	144.34	56.70	19.00	126.70	19.00	28.50	38.00	
C-6 Twin Otter	M-1	15,000	24.30	92.00	3.20	21.80	130.20	206.20	206.20	81.00	19.00	151.00	19.00	28.50	38.00	
IC-7 Dash 7	c	45,000	72.90	230.00	8.00	54.50	325.50	515.50	515.50	202.50	80.00	272.50	80.00	120.00	160.00	
IC-8-100	с с	35,000	56.70 56.70	170.20	5.92	40.33	240.87	381.47 381.47	381.47 381.47	149.85	66.00	219.85	66.00 66.00	99.00	132.00	
1C-8-200 1C-8-300	c	35,000 42.000	56.70 68.04	170.20 230.00	5.92 8.00	40.33 54.50	240.87 325.50	381.47 515.50	381.47 515.50	149.85 202.50	66.00 81.00	219.85 272.50	66.00 81.00	99.00 121.50	132.00 162.00	
1C-8-300	c	42,000	100.44	322.00	11.20	54.50 76.30	325.50 455.70	721.70	721.70	202.50 283.50	107.00	272.50	107.00	121.50	214.00	
amond DA20	M-1	15,000	24.30	9.20	0.32	2.18	455.70	20.62	20.62	203.50	19.00	78.10	19.00	28.50	38.00	
amond DA20	M-1	15,000	24.30	18.40	0.64	4.36	26.04	41.24	41.24	16.20	19.00	86.20	19.00	28.50	38.00	
iamond DA42	M-1	15,000	24.30	18.40	0.64	4.36	26.04	41.24	41.24	16.20	19.00	86.20	19.00	28.50	38.00	
iamond DA50	c	15,000	24.30	18.40	0.64	4.36	26.04	41.24	41.24	16.20	19.00	86.20	19.00	28.50	38.00	
iamond DA62	M-1	15,000	24.30	27.60	0.96	6.54	39.06	61.86	61.86	24.30	19.00	94.30	19.00	28.50	38.00	
ORNIER DO 228	M-1	15,000	24.30	87.40	3.04	20.71	123.69	195.89	195.89	76.95	19.00	146.95	19.00	28.50	38.00	
ORNIER 328-110	с	29,000	46.98	151.80	5.28	35.97	214.83	340.23	340.23	133.65	52.00	203.65	52.00	78.00	104.00	20
ORNIER 328-300JET	С	31,000	50.22	147.20	5.12	34.88	208.32	329.92	329.92	129.60	50.00	199.60	50.00	75.00	100.00	20



Aircraft Parking

				All Airlines		CUTE		All Airlines	GAC					Aircraft	arking	
	a .	Landing	Landing	Domestic	All Departing	RENTAL	All Airlines	International	International	GAC Domestic	GAC/Remote	Terminal			16-30	
Aircraft Type Eclipse EA500	Size M-1	Weight 15.000	Charges 24.30	Arrival 36.80	Cute Gates 1.28	FEE 8.72	Departure 52.08	Arrival 82.48	Arrival 82.48	Arriv/Dep 32.40	Fuel Stop 19.00	Fuel Stop 102.40	1-5 Days 19.00	6-15 Days 28,50	Days 38.00	31+ Days 76.00
EMB-110 Bandeirante	C	15,000	24.30	87.40	3.04	20.71	123.69	195.89	195.89	76.95	27.00	146.95	27.00	40.50	54.00	108.00
EMB-120 Brasilia	č	26,000	42.12	138.00	4.80	32.70	195.30	309.30	309.30	121.50	45.00	191.50	45.00	67.50	90.00	180.00
EMBRAER RJ145EP	Ν	42,000	68.04	138.00	4.80	32.70	195.30	309.30	309.30	121.50	69.00	191.50	69.00		138.00	276.00
EMBRAER 175/170-200	N	75,000	121.50	349.60	12.16	82.84	494.76	783.56	783.56	307.80	95.00	377.80	95.00		190.00	380.00
EMBRAER 195/190-200 EMBRAER ERJ170-100	N N	101,000 72,000	163.62 116.64	542.80 322.00	18.88 11.20	128.62 76.30	768.18 455.70	1,216.58 721.70	1,216.58 721.70	477.90 283.50	129.00 90.00	547.90 353.50	129.00 90.00	193.50 135.00	258.00 180.00	516.00 360.00
EMBRAER ERJ-190-100	N	98.000	158.76	455.40	15.84	107.91	644.49	1,020.69	1,020.69	400.95	121.00	470.95	121.00		242.00	484.00
EMBRAER 175E2/190-500	N	89,000	144.18	414.00	14.40	98.10	585.90	927.90	927.90	364.50	117.00	434.50	117.00	175.50	234.00	
EMBRAER 190E2/190-300	Ν	109,000	176.58	524.40	18.24	124.26	742.14	1,175.34	1,175.34	461.70	141.00	531.70	141.00		282.00	564.00
EMBRAER 195E2/190-400	N	120,000	194.40	671.60	23.36	159.14	950.46	1,505.26	1,505.26	591.30	170.00	661.30	170.00		340.00	
Embraer Phenom 100 Embraer Phenom 300	M-1 C	15,000 17,000	24.30 27.54	27.60 27.60	0.96 0.96	6.54 6.54	39.06 39.06	61.86 61.86	61.86 61.86	24.30 24.30	19.00 30.00	94.30 94.30	19.00 30.00		38.00 60.00	76.00 120.00
EMBRAER EMB-550 (LEGACY 500)	c	35,000	56.70	36.80	1.28	8.72	52.08	82.48	82.48	32.40	49.00	102.40	49.00	73.50	98.00	120.00
FALCON 10 / 100	č	18,000	29.16	36.80	1.28	8.72	52.08	82.48	82.48	32.40	21.00	102.40	21.00	31.50	42.00	84.00
FALCON 2000	с	40,000	64.80	87.40	3.04	20.71	123.69	195.89	195.89	76.95	51.00	146.95	51.00	76.50	102.00	204.00
FALCON 20D/20F/200	с	27,000	43.74	64.40	2.24	15.26	91.14	144.34	144.34	56.70	32.00	126.70	32.00		64.00	128.00
FALCON 50	c	36,000	58.32	46.00	1.60	10.90	65.10	103.10	103.10	40.50	40.00	110.50	40.00		80.00	160.00
FALCON 6X FALCON 7X	с с	67,000 63,000	108.54 102.06	73.60 36.80	2.56 1.28	17.44 8.72	104.16 52.08	164.96 82.48	164.96 82.48	64.80 32.40	78.00 71.00	134.80 102.40	78.00 71.00	117.00 106.50	156.00 142.00	312.00 284.00
FALCON 8X	c	63,000	102.06	64.40	2.24	15.26	91.14	144.34	144.34	56.70	71.00	126.70	75.00	112.50	142.00	284.00
FALCON 900	c	45,000	72.90	36.80	1.28	8.72	52.08	82.48	82.48	32.40	51.00	102.40	51.00	76.50	102.00	204.00
FOKKER 100	Ν	88,000	142.56	496.80	17.28	117.72	703.08	1,113.48	1,113.48	437.40	115.00	507.40	115.00	172.50	230.00	460.00
FOKKER 50 (F27-50)	с	43,000	69.66	266.80	9.28	63.22	377.58	597.98	597.98	234.90	84.00	304.90	84.00	126.00	168.00	336.00
FOKKER 70 (F28-70)	с с	78,000	126.36	368.00	12.80	87.20	520.80	824.80	824.80	324.00	85.00	394.00	85.00		170.00	
FOKKER F27 FOKKER F28 1000	c	42,000 59,000	68.04 95.58	230.00 289.80	8.00 10.08	54.50 68.67	325.50 410.13	515.50 649.53	515.50 649.53	202.50 255.15	84.00 74.00	272.50 325.15	84.00 74.00	126.00 111.00	168.00 148.00	336.00 296.00
FOKKER F28 2000	č	59,000	95.58	289.80	10.08	68.67	410.13	649.53	649.53	255.15	74.00	325.15	74.00	111.00	148.00	296.00
FOKKER F28 3000	c	69,000	111.78	391.00	13.60	92.65	553.35	876.35	876.35	344.25	85.00	414.25	85.00	127.50	170.00	340.00
FOKKER F28 4000	с	69,000	111.78	391.00	13.60	92.65	553.35	876.35	876.35	344.25	85.00	414.25	85.00	127.50	170.00	340.00
GRUMMAN EXCEPT G-111	M-1	15,000	24.30	36.80	1.28	8.72	52.08	82.48	82.48	32.40	19.00	102.40	19.00		38.00	76.00
Grumman G-111 Gulfstream G150	c	32,000	51.84	128.80	4.48	30.52	182.28	288.68 82.48	288.68 82.48	113.40	63.00	183.40 102.40	63.00		126.00	
GULFSTREAM G500/G-VII-500	с с	22,000 65.000	35.64 105.30	36.80 87.40	1.28 3.04	8.72 20.71	52.08 123.69	82.48 195.89	82.48 195.89	32.40 76.95	34.00 87.00	102.40	34.00 87.00	51.00 130.50	68.00 174.00	136.00 348.00
GULFSTREAM G600/G-VII-600	č	77,000	124.74	87.40	3.04	20.71	123.69	195.89	195.89	76.95	98.00	146.95	98.00		196.00	392.00
BOMBARDIER GLOBAL 7000	с	86,000	139.32	78.20	2.72	18.53	110.67	175.27	175.27	68.85	124.00	138.85	124.00	186.00	248.00	496.00
BOMBARDIER GLOBAL 8000	с	86,000	139.32	59.80	2.08	14.17	84.63	134.03	134.03	52.65	114.00	122.65	114.00	171.00	228.00	456.00
Gulfstream G-159	с с	33,000	53.46	101.20 46.00	3.52	23.98 10.90	143.22	226.82	226.82 103.10	89.10	54.00	159.10	54.00		108.00	216.00
Gulfstream G280 Gulfstream G450/G-IV-X	c	33,000 66,000	53.46 106.92	46.00	1.60 2.56	10.90 17.44	65.10 104.16	103.10 164.96	103.10	40.50 64.80	45.00 74.00	110.50 134.80	45.00 74.00		90.00 148.00	180.00 296.00
Gulfstream G550/G-V-SP	č	75,000	121.50	82.80	2.88	19.62	117.18	185.58	185.58	72.90	96.00	142.90	96.00	144.00	192.00	384.00
Gulfstream G650/G-VI	c	84,000	136.08	55.20	1.92	13.08	78.12	123.72	123.72	48.60	106.00	118.60	106.00	159.00	212.00	424.00
Gulfstream G700/G-VIII-700	с	84,000	136.08	87.40	3.04	20.71	123.69	195.89	195.89	76.95	121.00	146.95	121.00		242.00	484.00
Gulfstream G800/G-VIII-800	с	85,000	137.70	87.40	3.04	20.71	123.69	195.89	195.89	76.95	110.00	146.95	110.00		220.00	
Gulfstream Galaxy	с с	28,000	45.36 95.58	46.00 73.60	1.60 2.56	10.90 17.44	65.10	103.10 164.96	103.10 164.96	40.50 64.80	39.00 69.00	110.50 134.80	39.00 69.00		78.00 138.00	
Gulfstream II/III/IV Gulfstream V	c	59,000 66.000	95.58 106.92	36.80	2.56	8.72	104.16 52.08	82.48	82.48	64.80 32.40	91.00	134.80	91.00		138.00	
HA-420	M-1	15,000	24.30	27.60	0.96	6.54	39.06	61.86	61.86	24.30	19.00	94.30	19.00		38.00	76.00
Hawker 700	С	23,000	37.26	36.80	1.28	8.72	52.08	82.48	82.48	32.40	28.00	102.40	28.00		56.00	112.00
Hawker 750	с	23,000	37.26	36.80	1.28	8.72	52.08	82.48	82.48	32.40	28.00	102.40	28.00		56.00	112.00
Hawker 800 Hawker 850	с с	23,000 23,000	37.26 37.26	36.80 36.80	1.28 1.28	8.72 8.72	52.08 52.08	82.48 82.48	82.48 82.48	32.40 32.40	28.00 28.00	102.40 102.40	28.00 28.00	42.00 42.00	56.00 56.00	112.00 112.00
Hawker 900XP	c	23,000	37.26	36.80	1.20	8.72	52.08	82.48	82.48	32.40	28.00	102.40	28.00	42.00	56.00	112.00
Hawker 1000	č	31,000	50.22	41.40	1.44	9.81	58.59	92.79	92.79	36.45	30.00	106.45	30.00		60.00	120.00
Hawker 4000	с	34,000	55.08	36.80	1.28	8.72	52.08	82.48	82.48	32.40	46.00	102.40	46.00	69.00	92.00	184.00
Helicopters	M-1	15,000	24.30	18.40	0.64	4.36	26.04	41.24	41.24	16.20	19.00	86.20	19.00		38.00	76.00
HS 125 (except 1000)	c	23,000	37.26	36.80	1.28	8.72	52.08	82.48	82.48	32.40	24.00	102.40	24.00	36.00	48.00	96.00
II-114 II-62 / 62M / 62MK	C N	50,000 252,000	81.00 408.24	294.40 841.80	10.24 29.28	69.76 199.47	416.64 1,191.33	659.84 1,886.73	659.84 1,886.73	259.20 741.15	91.00 264.00	329.20 811.15	91.00 264.00	136.50 396.00	182.00 528.00	
II-62 / 6210 / 62101	Ŵ	334,000	541.08	-	-	-	1,131.33	- 1,000.73	- 1,000.75		264.00	70.00	269.00		528.00	
II-86	w	386,000	625.32	1,610.00	56.00	381.50	2,278.50	3,608.50	3,608.50	1,417.50	329.00	1,487.50	329.00		658.00	
II-96-300	w	386,000	625.32	1,081.00	37.60	256.15	1,529.85	2,422.85	2,422.85	951.75	383.00	1,021.75	383.00		766.00	
ISLANDER (PILATUS)	M-1	15,000	24.30	46.00	1.60	10.90	65.10	103.10	103.10	40.50	19.00	110.50	19.00		38.00	76.00
Jetstream 31 Jetstream 32	с с	15,000	24.30 24.30	82.80 87.40	2.88 3.04	19.62 20.71	117.18 123.69	185.58 195.89	185.58 195.89	72.90 76.95	26.00 26.00	142.90 146.95	26.00 26.00	39.00 39.00	52.00 52.00	104.00 104.00
Jetstream 32 Jetstream 41	c	15,000 23,000	24.30 37.26	87.40 138.00	3.04 4.80	20.71 32.70	123.69	195.89 309.30	195.89	76.95	26.00	146.95	26.00 41.00	39.00 61.50	52.00 82.00	104.00 164.00
Jetstream Super 31	c	16,000	25.92	87.40	3.04	20.71	123.69	195.89	195.89	76.95	26.00	146.95	26.00	39.00	52.00	104.00
L-1011 Tristar Pax	w	368,000	596.16	1,127.00	39.20	267.05	1,594.95	2,525.95	2,525.95	992.25	292.00	1,062.25	292.00		584.00	
L-1329 Jetstar 1&2	С	36,000	58.32	59.80	2.08	14.17	84.63	134.03	134.03	52.65	35.00	122.65	35.00		70.00	140.00
L-188 Electra	N C	96,000	155.52	377.20	13.12	89.38	533.82	845.42	845.42	332.10	124.00	402.10	124.00	186.00	248.00	496.00
L-610G LA42/ILA-4-260/BUCCA	С M-1	33,000 15,000	53.46 24.30	184.00 18.40	6.40 0.64	43.60 4.36	260.40 26.04	412.40 41.24	412.40 41.24	162.00 16.20	33.00 19.00	232.00 86.20	33.00 19.00	49.50 28.50	66.00 38.00	132.00 76.00
LATZ/LATZOV/BOCCA	141-1	13,000	24.30	10.40	0.04	4.50	20.04	41.24	41.24	10.20	13.00	00.20	13.00	20.50	30.00	70.00



Aircraft Parking

				All Airlines		CUTE		All Airlines	GAC					Aircraft	arking	
A	Size	Landing Weight	Landing Charges	Domestic Arrival	All Departing Cute Gates	RENTAL FEE	All Airlines Departure	International Arrival	International Arrival	GAC Domestic Arriv/Dep	GAC/Remote Fuel Stop	Terminal Fuel Stop	1-5 Days	6 15 Dava	16-30 Days	31+ Days
Aircraft Type Learjet C-21A	5/2e C	16,000	25.92	36.80	1.28	8.72	52.08	82.48	82.48	32.40	22.00	102.40	22.00	33.00	44.00	88.00
Learjet 20 series	M-1	15,000	24.30	46.00	1.60	10.90	65.10	103.10	103.10	40.50	19.00	110.50	19.00	28.50	38.00	76.00
Learjet 30 series	С	16,000	25.92	46.00	1.60	10.90	65.10	103.10	103.10	40.50	22.00	110.50	22.00	33.00	44.00	88.00
Learjet 45	с	19,000	30.78	46.00	1.60	10.90	65.10	103.10	103.10	40.50	22.00	110.50	22.00	33.00	44.00	88.00
Learjet 55	с с	16,000 20,000	25.92	46.00 46.00	1.60	10.90 10.90	65.10	103.10 103.10	103.10 103.10	40.50	22.00 22.00	110.50 110.50	22.00 22.00	33.00 33.00	44.00 44.00	88.00
Learjet 60 Learjet 70	c	20,000	32.40 32.40	46.00	1.60 1.28	8.72	65.10 52.08	82.48	82.48	40.50 32.40	31.00	102.40	31.00	46.50	44.00 62.00	88.00 124.00
Learjet 75	č	20,000	32.40	36.80	1.28	8.72	52.08	82.48	82.48	32.40	32.00	102.40	32.00	48.00	64.00	128.00
LET 420	с	15,000	24.30	87.40	3.04	20.71	123.69	195.89	195.89	76.95	32.00	146.95	32.00	48.00	64.00	128.00
LM200	С	19,000	30.78	124.20	4.32	29.43	175.77	278.37	278.37	109.35	106.00	179.35	106.00	159.00	212.00	424.00
Maule (ALL) MD-11 Ftr	M-1 W	15,000 472,000	24.30 764.64	18.40	0.64	4.36	26.04	41.24	41.24	16.20	19.00 364.00	86.20 70.00	19.00 364.00	28.50 546.00	38.00 728.00	76.00 1,456.00
MD-11 Ftr MD-11 Pax 11ER	w	472,000	696.60	- 1,311.00	- 45.60	- 310.65	- 1,855.35	- 2,938.35	- 2,938.35	- 1,154.25	363.00	1,224.25	363.00	546.00 544.50	726.00	1,456.00
MD-81	N	128,000	207.36	671.60	23.36	159.14	950.46	1,505.26	1,505.26	591.30	170.00	661.30	170.00	255.00	340.00	680.00
MD-82	Ν	130,000	210.60	713.00	24.80	168.95	1,009.05	1,598.05	1,598.05	627.75	170.00	697.75	170.00	255.00	340.00	680.00
MD-83	N	139,000	225.18	713.00	24.80	168.95	1,009.05	1,598.05	1,598.05	627.75	170.00	697.75	170.00	255.00	340.00	680.00
MD-87	N	130,000	210.60	501.40	17.44	118.81	709.59	1,123.79	1,123.79	441.45	150.00	511.45	150.00	225.00	300.00	600.00
MD-88 MD-90-30	N N	130,000 142,000	210.60 230.04	685.40 726.80	23.84 25.28	162.41 172.22	969.99 1,028.58	1,536.19 1,628.98	1,536.19 1,628.98	603.45 639.90	170.00 176.00	673.45 709.90	170.00 176.00	255.00 264.00	340.00 352.00	680.00 704.00
Merlin (all)	C	16,000	25.92	87.40	3.04	20.71	123.69	1,020.98	195.89	76.95	36.00	146.95	36.00	264.00	72.00	144.00
Metro (all)	č	16,000	25.92	87.40	3.04	20.71	123.69	195.89	195.89	76.95	36.00	146.95	36.00	54.00	72.00	144.00
Mooney (All)	M-1	15,000	24.30	18.40	0.64	4.36	26.04	41.24	41.24	16.20	19.00	86.20	19.00	28.50	38.00	76.00
MU-2/24/26	M-1	15,000	24.30	36.80	1.28	8.72	52.08	82.48	82.48	32.40	19.00	102.40	19.00	28.50	38.00	76.00
Navion (All) Nord 262	M-1 C	15,000 23.000	24.30 37.26	18.40 133.40	0.64 4.64	4.36 31.61	26.04 188.79	41.24 298.99	41.24 298.99	16.20 117.45	19.00 48.00	86.20 187.45	19.00 48.00	28.50 72.00	38.00 96.00	76.00 192.00
P180 Avanti	c	23,000	37.26 24.30	133.40	4.64 1.44	31.61 9.81	188.79	298.99	298.99	117.45 36.45	48.00	187.45 106.45	48.00	72.00	96.00 46.00	192.00 92.00
Tecnam P2012 Traveller	c	15,000	24.30	41.40	1.44	9.81	58.59	92.79	92.79	36.45	19.00	106.45	19.00	28.50	38.00	76.00
PILATUS PC-24	č	15,000	24.30	46.00	1.60	10.90	65.10	103.10	103.10	40.50	34.00	110.50	34.00	51.00	68.00	136.00
P-3 Orion	Ν	96,000	155.52	377.20	13.12	89.38	533.82	845.42	845.42	332.10	124.00	402.10	124.00	186.00	248.00	496.00
PC-12/PC-6	M-1	15,000	24.30	46.00	1.60	10.90	65.10	103.10	103.10	40.50	19.00	110.50	19.00	28.50	38.00	76.00
Piper (MALIBU & MULTI ENGINE)	M-1	15,000	24.30	36.80	1.28	8.72	52.08	82.48	82.48	32.40	19.00	102.40	19.00	28.50	38.00	76.00
Piper Single Engine Pitts (All)	M-1 M-1	15,000 15,000	24.30 24.30	18.40 9.20	0.64 0.32	4.36 2.18	26.04 13.02	41.24 20.62	41.24 20.62	16.20 8.10	19.00 19.00	86.20 78.10	19.00 19.00	28.50 28.50	38.00 38.00	76.00 76.00
RJ100 Regional Jet	N	45,000	72.90	230.00	8.00	54.50	325.50	515.50	515.50	202.50	66.00	272.50	66.00	99.00	132.00	264.00
RJ200 Regional Jet	Ν	47,000	76.14	230.00	8.00	54.50	325.50	515.50	515.50	202.50	65.00	272.50	65.00	97.50	130.00	260.00
RJ700 / Challenger 870	Ν	67,000	108.54	322.00	11.20	76.30	455.70	721.70	721.70	283.50	87.00	353.50	87.00	130.50	174.00	348.00
RJ900 / Challenger 890	N	74,000	119.88	322.00	11.20	76.30	455.70	721.70	721.70	283.50	97.00	353.50	97.00	145.50	194.00	388.00
RJ1000 RJ135	N C	82,000 41,000	132.84 66.42	478.40 170.20	16.64 5.92	113.36 40.33	677.04 240.87	1,072.24 381.47	1,072.24 381.47	421.20 149.85	118.00 61.00	491.20 219.85	118.00 61.00	177.00 91.50	236.00 122.00	472.00 244.00
RJ135 RJ140	N	41,000	66.42	202.40	7.04	40.33	240.87 286.44	453.64	453.64	178.20	66.00	219.85	66.00	91.50	122.00	264.00
RJ145	N	42,000	68.04	230.00	8.00	54.50	325.50	515.50	515.50	202.50	69.00	272.50	69.00	103.50	138.00	276.00
RJ70	Ν	80,000	129.60	368.00	12.80	87.20	520.80	824.80	824.80	324.00	113.00	394.00	113.00	169.50	226.00	452.00
RJ90	С	84,000	136.08	423.20	14.72	100.28	598.92	948.52	948.52	372.60	121.00	442.60	121.00	181.50	242.00	484.00
Saab 2000	c	48,000	77.76	156.40	5.44	37.06	221.34	350.54	350.54	137.70	77.00	207.70	77.00	115.50	154.00	308.00
Saab 340 Except 340A Saab 340A	с с	28,000 28.000	45.36 45.36	138.00 82.80	4.80 2.88	32.70 19.62	195.30 117.18	309.30 185.58	309.30 185.58	121.50 72.90	49.00 49.00	191.50 142.90	49.00 49.00	73.50 73.50	98.00 98.00	196.00 196.00
Saberliner (ALL)	č	20,000	32.40	46.00	1.60	10.90	65.10	103.10	103.10	40.50	25.00	110.50	25.00	37.50	50.00	100.00
Shorts 330 (SD3-30)	c	23,000	37.26	138.00	4.80	32.70	195.30	309.30	309.30	121.50	46.00	191.50	46.00	69.00	92.00	184.00
Shorts 360 (SD3-60)	С	27,000	43.74	165.60	5.76	39.24	234.36	371.16	371.16	145.80	57.00	215.80	57.00	85.50	114.00	228.00
Sukhoi SSJ100-95	N	90,000	145.80	427.80	14.88	101.37	605.43	958.83	958.83	376.65	96.00	446.65	96.00	144.00	192.00	384.00
Swearingen Merlin TECNAM ASTORE	M-1 M-1	15,000 15.000	24.30 24.30	36.80 9.20	1.28 0.32	8.72 2.18	52.08 13.02	82.48 20.62	82.48 20.62	32.40 8.10	19.00 19.00	102.40 78.10	19.00 19.00	28.50 28.50	38.00 38.00	76.00 76.00
TECNAM ASTORE	M-1	15,000	24.30	9.20	0.32	4.36	26.04	41.24	41.24	16.20	19.00	86.20	19.00	28.50	38.00	76.00
TECNAM P2002 SIERRA	M-1	15,000	24.30	9.20	0.32	2.18	13.02	20.62	20.62	8.10	19.00	78.10	19.00	28.50	38.00	76.00
TECNAM P2004 BRAVO	M-1	15,000	24.30	18.40	0.64	4.36	26.04	41.24	41.24	16.20	19.00	86.20	19.00	28.50	38.00	76.00
TECNAM P2010 TWENTY-TEN	M-1	15,000	24.30	18.40	0.64	4.36	26.04	41.24	41.24	16.20	19.00	86.20	19.00	28.50	38.00	76.00
TECNAM P2008	M-1	15,000	24.30	9.20	0.32	2.18	13.02	20.62	20.62	8.10	19.00	78.10	19.00	28.50	38.00	76.00
TECNAM P92 TRISLANDER BN-2A	M-1 M-1	15,000 15.000	24.30 24.30	9.20 41.40	0.32 1.44	2.18 9.81	13.02 58.59	20.62 92.79	20.62 92.79	8.10 36.45	19.00 19.00	78.10 106.45	19.00 19.00	28.50 28.50	38.00 38.00	76.00 76.00
Tu-154	NI-1	15,000	24.30 285.12	41.40 791.20	1.44 27.52	9.81 187.48	58.59 1,119.72	92.79 1,773.32	92.79 1,773.32	36.45	19.00	106.45 766.60	19.00	28.50 172.50	38.00 230.00	460.00
Tu-134 Tu-204 / Tu-214	N	190,000	307.80	906.20	31.52	214.73	1,282.47	2,031.07	2,031.07	797.85	223.00	867.85	223.00	334.50	446.00	892.00
Aero Commander All	M-1	15,000	24.30	36.80	1.28	8.72	52.08	82.48	82.48	32.40	19.00	102.40	19.00	28.50	38.00	76.00
Unlisted M-1 planes	M-1	15,000	24.30	36.80	1.28	8.72	52.08	82.48	82.48	32.40	19.00	102.40	19.00	28.50	38.00	76.00
Vickers Viscount	С	54,000	87.48	289.80	10.08	68.67	410.13	649.53	649.53	255.15	248.00	325.15	248.00	372.00	496.00	992.00
Westwind 1/2/Astra Yak-40	с с	17,000 37.000	27.54 59.94	59.80 165.60	2.08 5.76	14.17 39.24	84.63 234.36	134.03 371.16	134.03 371.16	52.65 145.80	25.00 58.00	122.65 215.80	25.00 58.00	37.50 87.00	50.00 116.00	100.00 232.00
Yak-40 Yak-42 / Yak-142	N	114.000	59.94 184.68	386.40	13.44	39.24 91.56	234.36 546.84	866.04	866.04	340.20	143.00	410.20	143.00	214.50	286.00	572.00
YS-11	c	52,000	84.24	294.40	10.44	69.76	416.64	659.84	659.84	259.20	97.00	329.20	97.00	145.50	194.00	388.00



TERMINAL FY 2024 RATES, FEES & CHARGES

FINAL



Airline Activity Based Fees Calculation Miami International Airport For Fiscal Years Ending September 30,

Concourse Use Fee Calculation

Concourse est reconcumuon		FY 2022-23	FY 2023-24
Holdroom Square Feet	[A]	459,882	459,882
Circulation Square Feet	[B]	564,778	564,778
Total Holdroom and Circulation Square Feet	[C=A+B]	1,024,660	1,024,660
Preferential Gate Fee			
Class III Terminal Rental Rate	[D]	\$89.80	\$89.80
Equivalent Concourse Rent	[E=CxD]	\$92,014,468	\$92,014,468
Active Gates	[E 6, E]	135	135
Fee per Preferential Gate - Annually	[G=E/F]	\$681,588.65	\$681,588.65
Preferential Gates	[H=F-J]	91	89
Equivalent Concourse Rent - Preferential Gates	[I=GxH]	\$62,024,567	\$60,661,390
	L]	**)*)**	
Common Use Gate Fee Common Use Gates	[J]	44	46
Equivalent Concourse Rent - Common Use Gates	[J] [K=GxJ]	\$29,989,901	\$31,353,078
Total Domestic Arr./Dep., Int'l Dep. plus Precleared	[K=0,5] [L]	529,989,901 7,197,447	7,740,254
Fee per Seat - Common Use	[M=K/L]	\$4.17	\$4.05
ree per seat - Common Ose		\$ 4.1 7	94.05
Baggage Claim Fee Calculation			
Baggage Claim Square Feet	[A]	90,435	89,509
Class III Terminal Rental Rate	[B]	\$89.80	\$89.80
Equivalent Rent	[C=AxB]	\$8,121,063	\$8,037,908
Baggage Claim Eqpmt & Maintenance Costs	[D]	2,250,995	2,358,980
Total for Recovery	[E=C+D]	\$10,372,058	\$10,396,888
Domestic Arriving Seats	[F]	17,069,656	18,915,030
Fee per Seat	[E/F]	\$0.61	\$0.55
Screening Use Fee Calculation			
Screening Costs		\$16,703,011	\$19,585,856
Less: Reimbursement from TSA		(500,000)	(500,000)
	[A]	\$16,203,011	\$19,085,856
Class III Screening Sq. Ft.	[B]	169,365	168,563
Class III Terminal Rental Rate	[C]	\$89.80	\$89.80
Class III Screening Space Costs	[D=BxC]	\$15,208,977	\$15,136,957
Class IV Screening Sq. Ft.	[E]	47,289	48,880
Class IV Terminal Rental Rate	[F]	\$44.90	\$44.90
Class IV Screening Space Costs	[G=ExF]	\$2,123,276	\$2,194,712
Screening Space Costs - Total	[H=D+G]	\$17,332,253	\$17,331,669
Total Departing Seats	[I]	27,351,965	31,255,949
Fee per Seat	[J=(A+H)/I]	\$1.23	\$1.17
International Facilities Use Fee Calculation			
International Facilities Costs	[A]	\$22,638,615	\$21,144,577
QAS Porter Service Equipment Reimbursement	[B]	0	
	[C=A+B]	\$22,638,615	\$21,144,577
Class III - Int'l Sterile, FIS and Bag Claim Sq. Ft.	[D]	1,141,440	1,141,440
Class III Terminal Rental Rate	[E]	\$89.80	\$89.80
International Space Costs	[F=DxE]	\$102,501,312	\$102,501,312
International Inbound - Class IV - South Terminal	[G]	16,995	16,995
International Inbound - Class IV - North Terminal	[H]	59,840	59,840
	[I=G+H]	76,835	76,835
Class IV Terminal Rental Rate	[1]	\$44.90	\$44.90
International Inbound Costs	[K=IxJ]	\$3,449,892	\$3,449,892
International Facilities and Inbound Costs	[L=C+F+K]	\$128,589,818	\$127,095,781
International Arriving Seats	[M]	10,278,379	12,329,021
Fee per Seat	[L/M]	\$12.51	\$10.31



Terminal Rental Rates and Fees Calculations Miami International Airport For Fiscal Years Ending September 30,

Average (Class III) Terminal Rental Rates Calculation

		FY 2022-23	FY 2023-24
Terminal Rent Requirement	[A]	\$413,955,265	\$413,820,351
Weighted Revenue Sq. Ft.	[B]	4,609,561	4,608,297
Class III Rate per Sq. Ft.	[A/B]	\$89.80	\$89.80

Weighted Rental Rates Calculation

Type of Space	Class III Rate	Weight Factor	Rate	Airline Rented Space	Total Airline Revenue
Type of Space	[A]	[B]	[C=AxB]	[D]	[CxD]
FY 2022-23	[]	[2]		[2]	[0.12]
Class I	\$89.80	1.00	\$89.80	20,983	\$1,884,273
Class II	89.80	1.50	134.70	146,292	19,705,532
Class III	89.80	1.00	89.80	293,278	26,336,364
Class IV	89.80	0.50	44.90	243,643	10,939,571
Class V	89.80	0.25	22.45	11,879	266,684
Class VI	89.80	1.00	89.80	3,597	323,011
				719,672	\$59,455,435
<u>FY 2023-24</u> Class I	\$89.80	1.00	\$89.80	21,023	\$1,887,865
Class II	89.80	1.50	134.70	165,582	22,303,882
Class III	89.80	1.00	89.80	305,185	27,405,613
Class IV	89.80	0.50	44.90	243,994	10,955,331
Class V	89.80	0.25	22.45	12,039	270,276
Class VI	89.80	1.00	89.80	4,028	361,714
				751,851	\$63,184,681



CUTE Rates (Common Use Terminal Equipment) Miami International Airport Effective October 1, 2023

CUTE Gate Rates

Gate Usage Fee (CUTE Equipment Rental)-<u>\$0.16 per departing seat</u>

Ticket Counter Usage Fee - The Aviation Department began recovering CUTE costs through departing seats effective Oct. 1, 2014.

	Fee per Departing Seat	<u>Fee per ticket counter hour *</u>
CUTE Equipment Rental	\$0.39	\$6.75
Class I Rental Expense for Ticket Counter	0.20	3.40
Class IV Rental Expense for Baggage Makeup	0.49	9.25
CUTE Dynamic Signage (Back-wall Displays)	0.01	0.19
Total	<u>\$1.09</u>	<u>\$19.59</u>

Maximum daily rate per ticket counter - \$235.08 (12 hours multiplied by Ticket Counter Usage Fee)*

* Applies to CUTE-exempt carriers only

CUTE Dynamic Signage (Back-wall Display)

- Maximum monthly rate \$30.00 per ticket counter position.
- Annual rate for back-wall displays located within leased areas \$720.00 per display.

<u>CUTE Back-office / Operations / Educational Equipment</u> – the monthly charge will apply to vendor-maintained CUTE equipment located in leased areas. Wiring and cabling installation will be charged separately.

• Monthly Charge per Unit - \$122.80

Manual CUTE Ticket Counter Rates

Rates apply to airlines that use CUTE ticket counters but process their passengers manually. These rates also apply to General Aeronautical Service Permittees (GASPer) who process passengers for airlines that do not have a Terminal Agreement with MDAD.

• Standard Manual Rate -

- Wide-body aircraft (over 200 seats) \$548.61 per flight Based on seven ticket counters at four hours each = 7 x 4 x hourly ticket counter usage fee of \$18.95
- <u>Narrow aircraft (101 seats through 200 seats</u>) <u>\$313.49 per flight</u>
 Based on four ticket counters at four hours each = 4 x 4 x hourly ticket counter usage fee of \$18.95
- * Regional Commuter aircraft (20 seats through 100 seats) \$156.75 per flight Based on two ticket counters at four hours each = 2 x 4 x hourly ticket counter usage fee of \$18.95
- <u>Small Turbo aircraft (under 20 seats)</u> <u>\$78.37 per flight</u>
 Based on two ticket counters at four hours each = 1 x 4 x hourly ticket counter usage fee of \$18.95
- Unauthorized Manual Rate Airline is charged unauthorized rates if the CUTE system was available and they did not use it.
- * <u>Wide-body aircraft (over 200 seats)</u> \$1,097.23 per flight Based on seven ticket counters at four hours each = 7 x 4 x hourly ticket counter usage fee of \$18.95 + 100% premium
- <u>Narrow aircraft (101 seats through 200 seats)</u> <u>\$626.99 per flight</u> Based on four ticket counters at four hours each = 4 x 4 x hourly ticket counter usage fee of \$18.95 + 100% premium
- <u>Regional Commuter aircraft (20 seats through 100 seats)</u> <u>\$313.49 per flight</u>
 Based on four ticket counters at four hours each = 2 x 4 x hourly ticket counter usage fee of \$18.95 + 100% premium
- * <u>Small Turbo aircraft (under 20 seats)</u> **\$156.75 per flight** Based on four ticket counters at four hours each = 1 x 4 x hourly ticket counter usage fee of \$18.95 + 100% premium



CUTE Rates Miami International Airport Effective October 1, 2023

Miscellaneous CUTE Charges

Hourly Charges (TWOV lounges, ITI lounges, ITI baggage, and Ramp Baggage Make-up) - the fee shall be \$6.75 per hour for each respective area.

Cruise Check-In Facility at Miami Seaport maintenance charges (added to CUTE hourly usage fees) – on-site maintenance single circuit is \$10.00 per hour with back-up circuit at \$10.34 per hour. For on-call maintenance (response within two hours) the fee is \$3.16 per hour for single circuit and \$3.51 per hour for back-up circuit.

CUTE Rate Based on Departing Aircraft Seat – A CUTE rate of \$1.09 per departing aircraft seat will be charged to non-exempt carriers.

CUSS Charges (Common Use Self Service)

Per Transaction Fee – the fee shall be <u>**\$0.58 per transaction**</u> at all Miami-Dade Aviation Department common use CUSS units.

Monthly Fee (Desktop Unit) – The fee shall be <u>\$197.45 per unit, per month</u>. Includes hardware/software costs and operation & maintenance costs.

Monthly Fee (Standalone Unit) – The fee shall be <u>\$242.35 per unit, per month.</u> Includes hardware/software costs, 6 sq. ft. of class I space at current rate and operation & maintenance costs.

CCTV Charges (Closed-Circuit Television)

Cameras			
•	PTZ (Pan-Tilt-Zoom)		\$24.00 each, per month
•	Fixed		\$16.00 each, per month
Viewing/V	Vorkstations		
•	Cellstack/NICE	(1)	\$614.00 each, per month
•	Cellstack	(2)	\$553.00 each, per month
•	NICE	(3)	\$461.00 each, per month
Recording	g – Per Port		
•	NICE Pro	(30-day recording)	\$14.00 each, per month
•	NICE Harmony	(20-day recording)	\$9.00 each, per month

- (1) Required for recording
- (2) Digital quality viewing without recording capability
- (3) Standard quality viewing without recording capability



Calculation of CUTE Fees CUTE Rate Summary and Prior Year Comparison Miami-Dade Aviation Department For Fiscal Years Ending September 30,

Introduction for (included in Concourse Use Free) PY2023 PY2024 Operating Costs 50.00 50.00 50.00 Equipment Costs (Core Room Hardware/Servers) [A] 50.00 50.00 All Departing Seats Estimate [B] 27.365,124 $31.255,949$ Cast per Departing Seat [A/B] 50.00 50.00 Operating Costs $51.372,361$ 43.333 43.333 Training Cost Allocation (5) 44.353 44.353 44.353 Telecon Charges $22.55.44$ 32.2544 32.2544 Total Costs [C] $51.475.3261$ $51.372.361$ Operating Costs [C] $51.475.3261$ $51.372.361$ Operating Costs [C] $51.453.2584$ $51.372.361$ Ott Costs [C] $51.453.2584$ $51.372.361$ Operating Cost [C] $51.453.2584$ $51.372.361$ Ott Costs [C] $51.653.591$ $53.673.591$ $12.433.31$ Telecon Charge Teer Departing Seate Cost [C] $51.0634.507$ 5					Budget			
Operating Costs 0.00 \$0.00 \$0.00 Equipment Costs (Core Room Hardware/Servers) [/] \$0.00 \$0.00 All Departing Sost Estimate [/] \$27,363,124 \$31,255,949 Cast per Departing Sost [//] \$0.00 \$0.00 Operating Costs \$1,372,361 \$1,372,361 \$43,353 Training Cost Milocation (5) \$43,353 \$43,353 \$43,353 Operating Costs [/] \$7,935,008 \$8,847,932 Cutte Larging Fee [/] \$2,2544 \$22,544 Operating Costs [/] \$2,735,008 \$8,847,932 Cutte Larging Fee [/] \$2,743 \$2,673,591 Training Cost Allocation (5) [/] \$2,744 \$2,773 Training Cost Allocation (5) [/] \$2,7103 \$2,673,591 Training Cost Allocation (5) [/] \$2,7103 \$2,7744 Training Cost Allocation (5) [/] \$2,7103 \$2,7744 Training Cost Allocation (5) [/] \$2,7103 \$2,7103 X Cass IV Terminal S			FY	2023		FY	2024	
Equipment Costs (Core Room Hardware/Servers) 0.00 [A] 0.00 50.00 0.00 50.00 All Departing Seats Estimate [B] 27,63,124 31,255,949 Cost per Departing Seats [A/B] 50.00 50.00 Operating Costs 41,372,361 31,372,361 31,372,361 Total Costs 61,3372,361 31,372,361 34,353 34,353,33 Total Costs 10 7,935,008 8,847,932 32,554 COTE Airlines Departing Seats Estimate [B] 7,935,008 8,847,932 31,272,361 Cotte Usage Fee proparting Seats Estimate [B] 7,935,008 8,847,932 31,473,591 Cotte Usage Fee proparting Seats Estimate [B] 7,935,008 8,847,932 31,473,591 Cotte Usage Fee proparting Seats Estimate [B] 7,935,008 8,867,932 31,473,991 1,947,000 Cotte Const Ferminal Space Cost [C/D] 50,000 107,498 4,826,660 107,498 4,826,660 107,498 4,826,660 107,498 4,826,660 107,498 510,634,5077 510,634,507 510,634,507 <th></th> <th></th> <th></th> <th>¢0.00</th> <th></th> <th></th> <th>¢0.00</th> <th></th>				¢0.00			¢0.00	
All Departing Souts Estimate [A] \$0.00 \$0.00 All Departing Souts Estimate [B] \$27,363,124 \$31,255,949 Cost per Departing Sout (A/B) \$0.00 \$0.00 Cast Usage Fre 0 \$1,372,361 \$1,372,361 \$43,353 Training Cost Allocation [5] \$1,372,361 \$43,353 \$43,353 \$43,353 Total Costs [C] \$1,483,258 \$1,1872,361 \$43,353 \$22,544 Total Costs [C] \$1,483,258 \$1,483,258 \$1,483,258 \$1,483,258 CUTE Airlines Departing Seat [C/D] \$0.18 \$0.16 \$11,274,33 \$1,274,33 Telecon Charges [a] \$5,7744 \$1,774,980 \$27,103 \$29,930 Telecon Charges [a] \$27,103 \$29,930 \$29,930 \$29,930 X-Cass I Terminal Space Cost [b] \$17,744 \$1,97,980 \$27,103 \$29,930 \$29,930 \$29,930 \$29,930 \$29,930 \$29,930 \$29,930 \$29,930 \$29,930 \$29,930 \$29,930 \$29,930 \$29,930 \$20,96 \$20,96 \$20,96 \$								
Algorithm Sect $ A/B $ S0.00 S0.00 Star Dispersing Costs S1.372.361 S1.372.361 S1.372.361 Operating Costs S1.372.361 S1.372.361 S1.372.361 Deparating Cost Blocation (S) Training Cost Blocation (S) Training Cost Blocation (S) S1.453.258 S1.453.258 Total Costs [C] S1.453.258 S1.453.258 S1.453.258 CUTE Adrines Departing Seat (C/D) S0.18 S0.16 Fidecon Charges [C] S1.472.351 S1.453.258 Operating Cost Biographic Counter Usage Fee [C] S0.18 S0.16 Fidecon Charges [C] S1.472.591 S3.673.591 S3.673.591 Operating Cost Biographic Cost Cost Cost Counter Hours Biographic Cost S [C] S2.673.591 S3.673.591 S3.673.591 Outbound Bag Maleup Terminal Space Cost Cost Cort Cort Cost S [C] S1.0634.507 S1.0634.507 S1.0634.507 Outbound Bag Maleup Terminal Space (sq. ft.) [C] S2.000 S22.000 S22.000 CUTE Clast I Terminal Space (sq. ft.) [E] S1.0634.507 S1.0634.507 S1.0634.507 S1.0634.507 S1.0634.507 <td>- 1-1 k</td> <td>[A]</td> <td>-</td> <td></td> <td></td> <td></td> <td></td> <td></td>	- 1-1 k	[A]	-					
State Usage See St.372.361 St.372.361 Operating Costs $31.372.361$ $31.372.361$ $31.372.361$ Training Cost Allocation (5) 22.544 32.544 32.544 Total Costs [C] $51.472.361$ $31.473.3258$ CUTE Airlines Departing Seats Estimate [D] $7.935.008$ $8.847.932$ Cate Usage Fee [O] 50.188 50.166 Departing Costs [o] $52.473.591$ $53.673.591$ Training Cost Allocation (5) [o] $52.473.591$ $53.673.591$ Telecon Charges [o] $52.473.591$ $53.673.591$ Total Costs [o] $52.473.591$ $53.673.591$ VITE Ciast Perminal Space (6, th (1)) 58.980 27.003 27.003 x Class IV Terminal Retic Alste [f] $510.634.507$	All Departing Seats Estimate	[B]		27,363,124			31,255,949	
Operating Costs Training Cost Milocation (5) \$1,372,361 \$1,372,361 \$1,372,361 Training Cost Milocation (5) 48,353 348,353 348,353 Total Costs [C] \$1,472,361 \$1,472,361 Total Costs [C] \$1,472,361 \$32,554 \$32,554 CUTE Arilines Departing Seats Estimate [D] 7,995,008 8,847,932 Cutte Conter Usage Kee [O] \$0,181 \$80,16 Prictate Conter Usage Kee [D] 7,935,008 8,847,932 Operating Costs [a] \$3,673,591 \$3,673,591 Telecom Charges [a] \$3,673,591 \$3,673,591 Training Cost Allocation (5) [a] \$2,743 \$2,743 Telecom Charges [a] \$2,774 \$1,947,080 \$2,7103 X Cass I Ferminal Rend Rate [a] \$2,7103 \$2,996 \$2,996 X Vacancy Factor applied to CUTE Coss Is qf [107,498 \$4,826,660 [107,498 \$4,826,660 CUTE Class I Terminal Rend Rate [b] \$10,634,507 \$10,634,507 \$10,634,507 CUTE Class I Terminal Rend Rate [b] \$10,7498	Cost per Departing Seat	[A/B]	Ī	\$0.00]	\$0.00	[
Training Case Allocation (5) 48.333 48.333 Telecom Charges 12.544 32.544 Total Costs [C] 51.453.258 51.453.258 CUTE Airlines Departing Seats Estimate [D] 7.935.008 8.847.932 Cute Usage Fee per Departing Seat [c/D] 50.18 50.673.591 Operating Costs [a] 53.673.591 53.673.591 Training Cost Allocation (5) [a] 57.744 57.744 Telecom Charges [a] 57.744 57.744 Ticket Counter Terminal Space Cost [a] 57.744 57.744 CUTTE Class I Terminal Rental Rate [a] 590.90 20.90 x Class I Terminal Rental Rate [b] 107.498 \$89.200 x Class I Terminal Rental Rate [b] 51.0634.507 510.634.507 CUTE Class IV Terminal Rental Rate [b] 51.0634.507 510.634.507 CUTE Ticket Counter Hours Estimate (2) [F] 51.0634.507 510.634.507 CUTE Ticket Counter Hours Estimate (2) [F] 51.0634.507 51.0634.507 CUTE Ticket Counter Hours Estimate (2) [F] 51.0634.507	Gate Usage Fee]						
Telecon Charges 32,544 32,544 Total Costs [C] \$1,453,258 CUTE Airlines Departing Seats Estimate [D] 7,935,008 8,847,932 Cate Board Costs [a] \$3,673,591 \$3,673,591 \$3,673,591 Telecon Charges [a] \$3,673,591 \$3,673,591 \$3,673,591 Telecon Charges [a] \$2,744 \$3,774 Telecon Charges [a] \$2,7103 \$39,80 Training Cost Allocation (5) [a] \$3,673,591 \$3,673,591 Telecon Charges [a] \$3,673,591 \$3,673,591 Telecon Charges [a] \$3,673,591 \$3,673,591 Total Treemal Space (sq. ft.) (1) \$2,7103 \$39,800 \$29,60 X Cass I Ferminal Space (sq. ft.) (1) \$2,7103 \$39,800 \$29,60 CUTE Class I Terminal Space (sq. ft.) (1) \$2,7103 \$39,800 \$29,60 X Cass I Ferminal Space (sq. ft.) (1) \$107,498 \$10,634,507 \$10,634,507 CUTE Class I V Terminal Space (sq. ft.) (1) \$10,544,501 \$10,534,501 \$10,553,500 CUTE Taket Counter USege Fee [a] <t< td=""><td>1 8</td><td></td><td></td><td></td><td></td><td></td><td></td><td></td></t<>	1 8							
Total Costs [C] \$1,453,258 \$1,453,258 CUTE Airlines Departing Seats Estimate [D] 7,935,008 8,847,932 Gate Usage Fee per Departing Seat [C/D] \$0.18 \$0.16 Training Cost Micration (S) [a] \$3,673,591 \$3,673,591 Training Cost Micration (S) [a] \$2,7744 \$7,744 Treecon Charges [a] \$2,7703 \$7,744 Treete Counter Terminal Space Cost [a] \$2,7103 \$2,7103 CUTE Class I Terminal Space (sg. ft.) (27,103 \$2,7103 \$2,996 Outhound Bag Makeup Terminal Space (sg. ft.) (27,103 \$2,996 \$2,096 CUTE Class IV Terminal Space (sg. ft.) (27,103 \$2,996 \$2,096 CUTE Class IV Terminal Space (sg. ft.) (27,103 \$2,996 \$2,096 CUTE Class IV Terminal Space (sg. ft.) (27,103 \$2,2000 \$2,2000 CUTE Ticket Counter Hours Estimate (2) [E] \$10,634,507 \$10,634,507 CUTE Ticket Counter Hours Estimate (2) [E] \$10,493 \$0,40 Stote State State State								
CUTE Airlines Departing Seats Estimate [D] 7,935,008 8,847,932 Gate Usage Fee per Departing Seat [C/D] 50.16 50.16 Training Cost Allocation (5) [a] \$3,673,591 \$3,673,591 Operating Cost Allocation (5) [a] \$2,7744 \$2,7433 Telecom Charges [a] \$5,77,744 \$7,744 Scase (5g, fk) (1) \$2,683 \$89,90 \$20% Vacancy Factor applied to CUTE Class I sq ft \$107,498 \$20% \$20% Cutte Class IV Terminal Space (sq, fk.) \$107,498 \$10,634,507 \$10,634,507 CUTE Ticket Counter CUTE Costs [E] \$10,634,507 \$10,634,507 \$20,000 CUTE Ticket Counter Hours Estimate (2) [F] \$52,000 \$22,000 \$22,000 Ticket Counter Hours Estimate (2) [F] \$10,634,507 \$10,634,507 \$20,000 CUTE Ticket Counter Hours Estimate (2) [F] \$52,000 \$20,000 <t< td=""><td></td><td>101</td><td>-</td><td></td><td></td><td></td><td></td><td></td></t<>		101	-					
Gate Usage Fee per Departing Seat [C/D] \$0.18 \$0.16 Ticket Counter Usage Fee [a] \$3,673,591 \$3,673,591 \$3,673,591 Training Cost Allocation (5) [a] 129,433 129,433 129,433 Telecon Charges [a] \$27,103 \$89.80 \$27,103 \$89.80 X Cass I Terminal Space (sq. ft.) [a] \$27,103 \$89.80 \$20% \$29% Vacancy Factor applied to CUTE Class I sq ft \$107,498 \$29% \$20% \$20% \$4,826,660 \$27,103 \$89.80 \$20% \$20	Total Costs	[C]		\$1,453,258			\$1,453,258	
Ficket Counter Usage Fee [a] \$3,673,591 \$3,673,591 Training Cost Allocation (5) [a] 129,433 129,433 Telecom Charges [a] 57,744 57,744 Ticket Counter Terminal Space Cost [a] 1,947,080 1,947,080 CUTE Class I Terminal Space (sq. ft.) (1) 27,103 \$89,80 20% X class IT Terminal Rate 20% 20% 4,826,660 Outbound Bag Makeup Terminal Space (sq. ft.) 107,498 \$44.90 \$4,826,660 CUTE Class I Terminal Rate 107,498 \$44.90 \$51,06,34,507 CUTE Class IV Terminal Space (sq. ft.) 107,498 \$44.90 \$52,000 CUTE Class IV Terminal Rental Rate 107,498 \$44.90 \$52,000 Total Ticket Counter Hours Estimate (2) [F] 572,000 \$522,000 CUTE Ticket Counter Hours Estimate (2) [F] \$19,40 \$1.08 Ticket Counter Usage Fee [E/F] \$19,40 \$1.08 Ticket Counter Usage Fee [E/F] \$10,634,507 \$1.08 Ticket Counter Usage Fee [E/F]	CUTE Airlines Departing Seats Estimate	[D]		7,935,008			8,847,932	
Operating Costs [a] \$3,673,591 \$3,673,591 Training Cost Allocation (5) [a] 129,433 129,433 Training Cost Allocation (5) [a] 57,744 57,7744 Ticket Counter Terminal Space Cost [a] 57,744 57,7744 CUTE Class I Terminal Space (sq. ft.) (1) 27,103 \$89,80 20% x Class I Terminal Space (sq. ft.) (1) 27,103 \$89,80 20% CUTE Class I Terminal Space (sq. ft.) (1) 27,103 \$89,80 20% CUTE Class I Terminal Space (sq. ft.) (2UTE Class I sq. ft 107,498 \$844.90 \$844.90 CUTE Ticket Counter CUTE Costs [E] \$10,634,507 \$10,634,507 CUTE Ticket Counter Hours Estimate (2) [F] 572,000 \$22,000 CUTE Ticket Counter Hours Estimate (2) [E] \$10,634,507 \$10,634,507 CUTE Ticket Counter Usage Fee [a/F] \$12,40 \$0,00 \$12,40 Stock E Counter Usage Fee [a/F] \$10,634,507 \$10,15 \$0,00 Hourly Egent Fee Chg for VIP Lounge [a/F] \$10,15 \$0,00 </td <td>Gate Usage Fee per Departing Seat</td> <td>[C/D]</td> <td>I</td> <td>\$0.18</td> <td></td> <td>]</td> <td>\$0.16</td> <td>[</td>	Gate Usage Fee per Departing Seat	[C/D]	I	\$0.18]	\$0.16	[
Training Cost Allocation (5) (a) 129,433 129,433 Telecom Charges (a) 57,744 57,744 Ticket Counter Terminal Space Cost 1,947,080 27,103 CUTE Class I Terminal Space (sq. ft.) 27,103 \$89,80 20% Outbound Bag Makeup Terminal Space (sq. ft.) 107,498 \$4,826,660 4,826,660 CUTE Class IV Terminal Space (sq. ft.) 107,498 \$44.90 \$107,498 x Class IV Terminal Space (sq. ft.) 107,498 \$44.90 \$10,634,507 CUTE Class IV Terminal Space (sq. ft.) 107,498 \$44.90 \$10,634,507 CUTE Ticket Counter CUTE Costs [E] \$10,634,507 \$10,634,507 CUTE Ticket Counter Hours Estimate (2) [F] \$72,000 \$72,000 CUTE Ticket Counter Usage Fee [E/G] \$10,634,507 \$10,634,507 Ficket Counter Usage Fee [E/F] \$572,000 \$522,000 \$10,80 Jourly Egamt Fee Chg for VIP Lounge [a/F] \$10,634,507 \$10,634,507 \$10,634,507 Icket Counter Usage Fee [a/F] \$50,00 \$10,40 \$10,80 \$10,80 Jourly Egamt Fee Chg for VIP Lounge </td <td></td> <td></td> <td></td> <td></td> <td></td> <td></td> <td></td> <td></td>								
Telecom Charges [a] 57,744 57,744 Ticket Counter Terminal Space Cost 1,947,080 1,947,080 1,947,080 CUTE Class I Terminal Space (sq. ft.) (1) 27,103 \$89,80 20% 20% Outbound Bag Makeup Terminal Space (sq. ft.) 107,498 4,826,660 4,826,660 4,826,660 CUTE Class I Terminal Rental Rate 107,498 \$44.90 107,498 \$44.90 Total Ticket Counter CUTE Costs [E] \$10,634,507 \$10,634,507 \$10,634,507 CUTE Ticket Counter CUTE Costs [E] \$10,634,507 \$10,634,507 \$10,634,507 CUTE Ticket Counter Hours Estimate (2) [F] \$72,000 \$22,000 \$22,000 CUTE Ticket Counter Hours Estimate (2) [F] \$10,634,507 \$10,634,507 \$10,634,507 CUTE Ticket Counter Hours Estimate (2) [F] \$57,2000 \$22,000 \$22,000 \$22,000 Ticket Counter Usage Fee [a/F] \$10,634,507 \$10,634,507 \$10,634,507 \$10,634,507 Ticket Counter Usage Fee [a/F] \$52,000 \$22,000 \$10,43 \$10,43 \$10,54 \$10,54 \$10,54 \$10,54 <td></td> <td></td> <td></td> <td></td> <td></td> <td></td> <td></td> <td></td>								
Ticket Counter Terminal Space Cost 1,947,080 1,947,080 CUTE Class I Terminal Space (sq. ft.) 27,103 27,103 x Class IT Terminal Space (sq. ft.) 27,003 27,003 Outbound Bag Makeup Terminal Space (sq. ft.) 4,826,660 4,826,660 CUTE Class IV Terminal Space (sq. ft.) 107,498 \$4,826,660 CUTE Class IV Terminal Space (sq. ft.) 107,498 \$4,826,660 CUTE Class IV Terminal Space (sq. ft.) 107,498 \$4,826,660 CUTE Class IV Terminal Space (sq. ft.) 107,498 \$4,826,660 CUTE Ticket Counter CUTE Costs [E] \$10,634,507 CUTE Ticket Counter Hours Estimate (2) [F] 572,000 572,000 CUTE Ticket Counter Usage Fee [E/f] \$19,40 \$0,00 \$19,40 \$1,08 Ticket Counter Usage Fee [E/f] \$19,40 \$10,51 \$50,60 \$19,40 \$1,08 Ticket Counter Usage Fee [A/F] \$6,75 n/a \$6,75 n/a Ticket Counter Usage Fee [A/F] \$1,169,93 n/a \$1,169,93 n/a Ticket Counter Usage Fee (A/g) or VIP Lounge [A/F] \$6,75 n/a								
CUTE Class I Terminal Space (sq. ft.) (1) 27,103 \$89.80 27,103 x Vacancy Factor applied to CUTE Class I sq ft 20% 20% 20% Outbound Bag Makeup Terminal Space (sq. ft.) 107,498 \$20% 20% CUTE Class IV Terminal Space in sq ft. 107,498 \$44.90 \$107,498 x Class IV Terminal Space in sq ft. 107,498 \$44.90 \$107,498 x Class IV Terminal Rental Rate 107,498 \$44.90 \$107,498 Total Ticket Counter CUTE Costs [E] \$10,634,507 \$10,634,507 CUTE Ticket Counter Hours Estimate (2) [F] 572,000 \$72,000 CUTE Ticket Counter Hours Estimate (2) [F] \$19,40 \$0.00 Ticket Counter Usage Fee [E/F] \$19,40 \$0.00 Ticket Counter Usage Fee [A/F] \$6,75 n/a Stones Eqpmt Monthly Charge Cap (4) [A/F] \$6,75 n/a Mirline Back Office / Operations Eqpmt Monthly Charge \$110,564 \$110,564 \$110,564 Operating Costs \$110,564 \$110,564 \$110,564 \$110,564 \$110,564 Common Use Display Charge [F] \$7		Įaj					,	
x Class I Terminal Rantal Rate \$89.80 \$89.80 x Vacancy Factor applied to CUTE Class I sq ft 20% 20% Outbound Bag Makeup Terminal Space (sq.ft.) 107,498 107,498 CUTE Class IV Terminal Space (sq.ft.) 107,498 \$10,634,507 CUTE Class IV Terminal Space (sq.ft.) 107,498 \$10,634,507 CUTE Class IV Terminal Rental Rate 107,498 \$44.90 x Class IV Terminal Rental Rent	-		27 103	1,947,080		27 103	1,947,080	
x Vacancy Factor applied to CUTE Class I sq ft 20% 20% Outbound Bag Makeup Terminal Space (sq. ft.) 4,826,660 4,826,660 CUTE Class IV Terminal Space in sq ft. 107,498 \$44.90 x Class IV Terminal Rental Rate 107,498 \$44.90 Total Ticket Counter CUTE Costs [E] \$10,634,507 \$10,634,507 CUTE Ticket Counter Hours Estimate (2) [F] 572,000 572,000 CUTE Ticket Counter Hours Estimate (2) [F] \$52,000 \$522,000 Ticket Counter Usage Fee [E/F] \$10,634,507 \$10,634,507 Ticket Counter Usage Fee W/O OUTBOUND BMU (3) [G] \$22,000 \$572,000 Ticket Counter Usage Fee W/O OUTBOUND BMU [E/F] \$10,634,507 \$10,634,507 Ticket Counter Usage Fee W/O OUTBOUND BMU [E/F] \$10,15 \$0.00 \$10,15 \$0.00 Joury Eqpmt Fee Chg for VIP Lounge [a/F] \$6.75 n/a \$10,634,507 \$10,15 VIP Lounge Eapmt Monthly Charge Cap (4) [a/F] \$10,15 \$0.00 n/a \$10,15 \$0.00 n/a Airline Back Office / Operations Eqpmt Monthly Charge \$10,564 \$110,564								
CUTE Class IV Terminal Space in sq ft. 107,498 x Class IV Terminal Rental Rate 107,498 Total Ticket Counter CUTE Costs [E] S10,634,507 \$10,634,507 CUTE Ticket Counter Hours Estimate (2) [F] CUTE Ticket Counter Hours Estimate (2) [F] S10,634,507 \$10,634,507 CUTE Ticket Counter Hours Estimate (2) [F] S10,634,507 \$10,634,507 CUTE Ticket Counter Hours Estimate without Outbd BMU (3) [G] Ticket Counter Usage Fee [E/F] S19,40 \$0.00 S10,15 \$0.00 Hourly Eqpmt Fee Chg for VIP Lounge [a/F] S1,169,93 n/a S1,169,93 n/a S1,169,93 n/a VIP Lounge Eqpmt Monthly Charge \$0.00 n/a Operating Costs \$110,564 \$110,564 \$110,564 Common Use Display Charge [A/H]								
CUTE Class IV Terminal Space in sq ft. 107,498 x Class IV Terminal Rental Rate 107,498 Total Ticket Counter CUTE Costs [E] S10,634,507 \$10,634,507 CUTE Ticket Counter Hours Estimate (2) [F] CUTE Ticket Counter Hours Estimate (2) [F] S10,634,507 \$10,634,507 CUTE Ticket Counter Hours Estimate (2) [F] S10,634,507 \$10,634,507 CUTE Ticket Counter Hours Estimate without Outbd BMU (3) [G] Ticket Counter Usage Fee [E/F] S19,40 \$0.00 S10,15 \$0.00 Hourly Eqpmt Fee Chg for VIP Lounge [a/F] S1,169,93 n/a S1,169,93 n/a S1,169,93 n/a VIP Lounge Eqpmt Monthly Charge \$0.00 n/a Operating Costs \$110,564 \$110,564 \$110,564 Common Use Display Charge [A/H]	Outbound Bag Makeup Terminal Space (so. ft.)			4.826.660			4.826.660	
x Class IV Terminal Rate \$44.90 \$44.90 Total Ticket Counter CUTE Costs [E] \$10,634,507 \$10,634,507 CUTE Ticket Counter Hours Estimate (2) [F] 572,000 572,000 CUTE Ticket Counter Hours Estimate without Outbd BMU (3) [G] 522,000 522,000 Ficket Counter Usage Fee [E/F] 519,40 \$0.00 \$119,40 \$1.08 Ficket Counter Usage Fee [E/F] \$10,15 \$0.00 \$10.15 \$0.60 Hourly Eqpmt Fee Chg for VIP Lounge [a/F] \$6.75 n/a \$1.08 VIP Lounge Eqpmt Monthly Charge Cap (4) [a/F] \$1.169.93 n/a \$1.169.93 n/a Airline Back Office / Operations Eqpmt Monthly Charge [a/F] \$1.0564 \$110,564			107,498	-,,		107,498	-,,	
CUTE Ticket Counter Hours Estimate (2) [F] 572,000 572,000 CUTE Ticket Counter Hours Estimate without Outbd BMU (3) [G] 572,000 522,000 Ticket Counter Usage Fee [E/F] \$19,40 \$0,00 \$19,40 \$1,08 Ticket Counter Usage Fee [E/G] \$10,15 \$0,00 \$10,15 \$0,60 Hourly Eqpmt Fee Chg for VIP Lounge [a/F] \$6,75 n/a \$6,75 n/a VIP Lounge Eqpmt Monthly Charge Cap (4) \$1,169,93 n/a \$1,169,93 n/a Airline Back Office / Operations Eqpmt Monthly Charge \$0,00 n/a \$0,00 n/a Common Use Display Charge [H] \$72,000 7,935,008 \$72,000 8,847,932 Display Charge per Position [G/H] \$0,19 \$0,01 \$0,19 \$0,01								
CUTE Ticket Counter Hours Estimate without Outbd BMU (3) [G] 522,000 Ticket Counter Usage Fee [E/F] \$19.40 \$0.00 Ticket Counter Usage Fee [E/G] \$10.15 \$0.00 Stin.ts \$0.00 \$10.15 \$0.00 Hourly Eqpmt Fee Chg for VIP Lounge [a/F] \$6.75 n/a VIP Lounge Eqpmt Monthly Charge Cap (4) \$1,169.93 n/a \$1,169.93 n/a Airline Back Office / Operations Eqpmt Monthly Charge \$0.00 n/a \$0.00 n/a Common Use Display Charge \$110,564 \$110,564 \$110,564 \$110,564 \$110,564 CUTE Ticket Counter Hours (2) or Seats Estimate [H] \$72,000 7,935,008 \$72,000 8,847,932 Display Charge per Position [G/H] \$0.19 \$0.01 \$0.19 \$0.01	Total Ticket Counter CUTE Costs	[E]	-	\$10,634,507			\$10,634,507	
CUTE Ticket Counter Hours Estimate without Outbd BMU (3) [G] 522,000 Ticket Counter Usage Fee [E/F] \$19.40 \$0.00 Ticket Counter Usage Fee [E/G] \$10.15 \$0.00 Stin.ts \$0.00 \$10.15 \$0.60 Hourly Eqpmt Fee Chg for VIP Lounge [a/F] \$6.75 n/a VIP Lounge Eqpmt Monthly Charge Cap (4) \$1,169.93 n/a \$1,169.93 n/a Airline Back Office / Operations Eqpmt Monthly Charge \$0.00 n/a \$0.00 n/a Common Use Display Charge \$110,564 \$110,564 \$110,564 \$110,564 \$110,564 CUTE Ticket Counter Hours (2) or Seats Estimate [H] \$72,000 7,935,008 \$72,000 8,847,932 Display Charge per Position [G/H] \$0.19 \$0.01 \$0.19 \$0.01	(UTF Ticket Counter Hours Estimate (2)	[F]		572 000			572 000	
Ticket Counter Usage Fee [E/F] \$19.40 \$0.00 \$19.40 \$1.08 Ticket Counter Usage Fee W/O OUTBOUND BMU [E/G] \$10.15 \$0.00 \$10.15 \$0.60 Hourly Eqpmt Fee Chg for VIP Lounge [a/F] \$6.75 n/a \$6.75 n/a VIP Lounge Eqpmt Monthly Charge Cap (4) \$1,169.93 n/a \$1,169.93 n/a Airline Back Office / Operations Eqpmt Monthly Charge \$0.00 n/a \$0.00 n/a Common Use Display Charge \$110,564 \$110,564 \$110,564 \$110,564 \$110,564 CUTE Ticket Counter Hours (2) or Seats Estimate [H] \$72,000 7,935,008 \$72,000 8,847,932 Display Charge per Position [G/H] \$0.19 \$0.01 \$0.19 \$0.01								
Ticket Counter Usage Fee [E/F] \$19.40 \$0.00 \$19.40 \$1.08 Ticket Counter Usage Fee W/O OUTBOUND BMU [E/G] \$10.15 \$0.00 \$10.15 \$0.60 Hourly Eqpmt Fee Chg for VIP Lounge [a/F] \$6.75 n/a \$6.75 n/a VIP Lounge Eqpmt Monthly Charge Cap (4) \$1,169.93 n/a \$1,169.93 n/a Airline Back Office / Operations Eqpmt Monthly Charge \$0.00 n/a \$0.00 n/a Common Use Display Charge \$110,564 \$110,564 \$110,564 \$110,564 \$110,564 CUTE Ticket Counter Hours (2) or Seats Estimate [H] \$72,000 7,935,008 \$72,000 8,847,932 Display Charge per Position [G/H] \$0.19 \$0.01 \$0.19 \$0.01							11h-	Den Grant (C)
Ticket Counter Usage Fee W/O OUTBOUND BMU [E/G] \$10.15 \$0.00 \$10.15 \$0.60 Hourly Eqpmt Fee Chg for VIP Lounge [a/F] \$6.75 n/a \$6.75 n/a VIP Lounge Eqpmt Monthly Charge Cap (4) \$1,169.93 n/a \$1,169.93 n/a Airline Back Office / Operations Eqpmt Monthly Charge \$0.00 n/a \$0.00 n/a Common Use Display Charge \$10,564 \$110,564 \$110,564 \$110,564 \$110,564 CUTE Ticket Counter Hours (2) or Seats Estimate [H] 572,000 7,935,008 572,000 8,847,932 Display Charge per Position [G/H] \$0.19 \$0.01 \$0.19 \$0.01	Ticket Counter Usage Fee	[F/F]	1			1		
VIP Lounge Eqpmt Monthly Charge Cap (4) \$1,169.93 n/a Airline Back Office / Operations Eqpmt Monthly Charge \$0.00 n/a Solution \$0.00 n/a Common Use Display Charge \$110,564 \$110,564 Operating Costs \$110,564 \$110,564 CUTE Ticket Counter Hours (2) or Seats Estimate [H] 572,000 7,935,008 Display Charge per Position [G/H] \$0.19 \$0.01								
Airline Back Office / Operations Eqpmt Monthly Charge \$0.00 n/a Airline Back Office / Operations Eqpmt Monthly Charge \$0.00 n/a Common Use Display Charge \$0.00 n/a Operating Costs \$110,564 \$110,564 \$110,564 CUTE Ticket Counter Hours (2) or Seats Estimate [H] 572,000 7,935,008 572,000 8,847,932 Display Charge per Position [G/H] \$0.19 \$0.01 \$0.19 \$0.01	Hourly Eqpmt Fee Chg for VIP Lounge	[a/F]]	\$6.75	n/a]	\$6.75	n/a
Common Use Display Charge \$110,564 \$10,564	VIP Lounge Eqpmt Monthly Charge Cap (4)		I	\$1,169.93	n/a		\$1,169.93	n/a
Operating Costs \$110,564 \$10,564 \$1	Airline Back Office / Operations Eqpmt Monthly Charge		I	\$0.00	n/a		\$0.00	n/a
CUTE Ticket Counter Hours (2) or Seats Estimate [H] 572,000 7,935,008 572,000 8,847,932 Display Charge per Position [G/H] \$0.19 \$0.01 \$0.19 \$0.01	Common Use Display Charge							
Display Charge per Position [G/H] \$0.19 \$0.01	Operating Costs	•		\$110,564	\$110,564		\$110,564	\$110,564
	CUTE Ticket Counter Hours (2) or Seats Estimate	[H]		572,000	7,935,008		572,000	8,847,932
Exempt Airline Monthly Charge Cap \$30.00 n/a \$30.00 n/a	Display Charge per Position	[G/H]	I	\$0.19	\$0.01]	\$0.19	\$0.01
	Exempt Airline Monthly Charge Cap		ļ	\$30.00	n/a		\$30.00	n/a

(1) Exempt status ticket counter space is excluded from CUTE rate calculation.

(2) Based on an average of 4 hours per day per ticket counter position for 360 days.

(3) Same assumptions as footnote #(2) above, but excludes the CUTE ticket counter positions that feed to the AA/NTD baggage system.

(4) Based on hourly equipment rate multiplied by 40 hours per week multiplied by 52 weeks per year (2,080 hrs) divided by 12 months.

(5) Training costs include MDAD Training Room space rental at Class III rates.

(6) Effective Oct. 1, 2014 MDAD began charging non-exempt carriers for ticket counter usage based on departing seats.



LANDSIDE FY 2024 RATES, FEES & CHARGES

FINAL



Public and Employee Parking At Miami International Airport Effective October 1, 2023

Public Parking

Miami International Airport's parking facilities consist of two multi-level parking garages, identified as the DOLPHIN GARAGE and the FLAMINGO GARAGE.

Standard and Remote Parking Rates:

• Standard and Remote parking rate of \$2.00 for each 20 minutes or part thereof to a Standard Parking maximum rate of \$25.00 per day and Remote Parking maximum rate of \$12.00 per day plus convenience fee, will remain in effect during this fiscal year, or until new rates are implemented by the Department during this fiscal year.

Motorcycle Parking:

• \$2.00 for each 20 minutes or part thereof to a maximum of \$12.00 per day, plus convenience fee.

Convenience Fee:

• \$0.27 per transaction will be applied to remote vehicle parking charges and motorcycle parking charges.

Valet Parking:

• \$25.00 for the first 1-3 hours or part thereof. After 3 hours, the daily maximum will be \$39.00 per day. All vehicles parked in valet are limited to a maximum length of stay of 20 days.

Parking Space Reservation:

• \$10.00 per vehicle parking space. This is a prepaid fee and charged in addition to existing vehicle parking rates. The space reservation expires when vehicle exits the reserved parking space.

Terminal Garages:

Both the DOLPHIN GARAGE and the FLAMINGO GARAGE connect to the Terminal Building by moving sidewalks, located on the 3rd level of the garages.

Disabled Parking:

Designated disabled permit parking and stroller permit parking is available on the 3rd level of the garages.

Over-height Vehicles:

Over-height vehicles may use the "High-Vehicle" surface lot parking area located adjacent to the East side of the DOLPHIN GARAGE.



Public and Employee Parking At Miami International Airport Effective October 1, 2023

Employee Parking

Employee Parking Decals - the fee shall be <u>\$30.00 per decal per month</u> (Park 8 and Employee Parking Lot).

Motorcycle Parking Decals – the fee shall be <u>\$180.00 per decal per year.</u>

Long-term Parking Magnetic Cards - the fee shall be <u>\$100.00 per employee, per month</u>.

Contractor Parking

Contractor Parking Cards - the fee shall be <u>\$200.00 per card, per year</u>.

Towed Vehicles

The fee for towed vehicles shall be **<u>\$50.00 per occurrence.</u>**



Ground Transportation Fees Miami International Airport Effective October 1, 2023

SUB-CLASS	FEE				
The following deposit applies to all sub-classes e	except for Class D:				
• \$500 security deposit per company with less	1 0				
 \$1,000 per company with 10 or more vehicle 					
	s rement for a company paying fees on a per trip				
basis and having a maximum of one trip per					
	very Service				
A1—Bus	\$7.00 per trip				
A2—Van	\$3.00 per trip				
A3—Limo	\$2.00 per trip				
B1—Hotel/Motel (Small)	\$1.00 per trip				
B2—Hotel/Motel (Large)	\$2.00 per trip				
B3—Commercial (Small)	\$2.50 per trip				
B4—Commercial (Large)	\$3.00 per trip				
C1—Crew Service (Small)	\$1.00 per trip				
C2—Crew Service (Large)	\$2.00 per trip				
Class D—Delivery Service	MDAD may assess a fee within the range of \$1-				
	\$12.00 which reflects the appropriate operating				
	costs applicable to the service performed and the				
size of vehicle used.					
	al Car Companies				
B5—Off-airport Car Rental Companies with less	\$3.00 for each MIA contract				
than \$500,000 annual MIA gross revenues					
B6—Off-airport Car Rental Companies with MIA gross revenues between \$500,000 and \$4.9 million	4.5% of gross revenues from MIA passengers				
annually					
B7—Off-airport Car Rental Companies with MIA	7.5% of gross revenues from MIA passengers				
gross revenues in excess of \$5 million annually but					
less than 20 million					
B7 —Off-airport Car Rental Companies gross	9.0% of gross revenues from MIA passengers				
revenues in excess of \$20 million annually					
Off-Airport Parking Lot Operators					
B8—Off Airport Parking Lot Operators	Upper Level—\$1.00 per trip				
(Small vans) B9—Off Airport Parking Lot Operators	Lower Level—\$2.50 per trip Upper Level—\$2.00 per trip				
(Large vans)	Lower Level—\$2.00 per trip				
	rvice Vehicle				
Class E Vehicles (companies with courier vehicles,	\$200.00 annual permit fee per vehicle				
armored cars and expedite late baggage vehicles)	r				

Class E permits also include food vendors who pay a \$360.00 yearly fee for the annual permit, which expires each December 31st.

For sub-class B7 having *less* than \$20 million in annual gross revenues from MIA passengers, the Aviation Department charges 7.5% of gross revenues. For sub-class B7 having \$20 million or *more* in annual gross revenues from MIA passengers, 9% of gross revenues is charged.



Ground Transportation Fees (continued)

- **Mobile Food Truck Vendor Fee:** the annual fee shall be <u>\$360.00 per vehicle</u>. This fee will be assessed to mobile food truck vendors that sell food to the labor force at MIA.
- Taxicab Operation Fee: the fee shall be <u>\$2.00 per trip</u>.
- Ground Transportation Annual Permit Renewal Fee: the annual fee shall be <u>\$100.00 per permit.</u>
- Ground Transportation Permit Late Renewal Fee: the annual fee shall be <u>\$100.00 per permit.</u>

Authority to Revise or Adjust Building and Land Rental Rates During Period Following Board of County Commissioners Action and Before Next Approval by Board Based on Revised Appraisal

By establishing and authorizing the imposition of the rental rates reflected on the attached appraisal document or in this Budget, the Board also establishes and authorizes the Aviation Department to impose, during the period following the Board's action and before the next approval by the Board of rental rates for the properties, any revised rental rates that are based on appraisals of any of the properties described in the attached document or the Budget that are obtained as a result of an appraisal performed under the authority of Board's action or agreement previously approved by the Board.



Miami International Airport Land Rental Rates Effective October 1, 2023

The following rental rates are to be effective October 2023 and applied to all present and future leaseholds, when applicable. Land Zone 7 was previously (two years ago) commercial sites on NW 12th Street and North of NW 36th Street. These two locations were separated two years ago into Zone 7 (NW 12th Street) and Zone 8 (North of NW 36th Street in Miami Springs). Land Zones 9 and 10 are new land added in 2021; while Land Zone 11 is added for the current rate estimate (2023/2024). A map of land zone areas is attached.

	Land Zone	Actual 2022-2023 Rates	Proposed 2023-2024 Rates
1	Airport	\$2.50 per sq.ft.	\$2.85 per sq.ft.
2	Commercial sites at SEC of NW 36th St & NW 72nd Ave	\$3.25 per sq.ft.	\$4.00 per sq.ft.
3	N.W. 21 st St. and N.W. 39 th Avenue	\$3.75 per sq.ft.	\$4.25 per sq.ft.
4	Fuel Farm, NW 72nd Avenue & eastern Perimeter Road	\$2.60 per sq.ft.	\$3.00 per sq.ft.
5 1	N.W. 16 th Street (non-buildable sites)	\$0.50 per sq.ft.	\$0.50 per sq.ft.
6	Jai-Alai fronton land area & NW 36th Street Frontage	\$2.95 per sq.ft.	\$3.60 per sq.ft.
7 (Commercial Sites on NW 12 th St	\$2.65 per sq.ft.	\$3.25 per sq.ft.
8 1	North of NW 36 th Street, west of Le Jeune Road, Miami Springs	\$2.75 per sq.ft.	\$3.30 per sq.ft.
9 3	3795 NW South River Drive	\$3.50 per sq.ft.	\$4.25 per sq.ft.
	Between NW 21 st to NW 25 th Street, west of NW 37 th Avenue east of MIC)	\$4.00 per sq.ft.	\$5.00 per sq.ft.
11 N	NE 36 th Street & NW 72 nd Avenue	N/A	\$4.00 per sq.ft.

NOTE: There is an additional charge of \$.10 per square foot where special services are provided, such as high intensity lighting, power cost, etc. Tenants are responsible for keeping the site clean of debris.

Paving Rates

Paving rates are charged in addition to land rental rates.

Type of Paving	Actual 2022-2023 Rates	Proposed 2022-2023 Rates
Standard (Vehicular) Landside	\$0.55 per sq.ft.	\$0.60 per sq.ft.
Standard (Vehicular) Airside	\$0.80 per sq.ft.	\$0.85 per sq.ft.
Heavy Duty (Aircraft) Existing	\$1.00 per sq.ft.	\$1.05 per sq.ft.



Building Rental Rates - Miami International Airport Effective October 1, 2023

The following are the estimated annual square foot building rates for the period October 2023 to September 2024. Rental rates exclude land, water, sewer, electric, and common area janitorial, except where footnoted.

Unless otherwise waived by the Aviation Department, it is a requirement that every tenant leasing Airport warehouse space must also lease mezzanine office space equivalent to no less than 5% of the total square footage of the warehouse leased.

Building #.	Building Description	Actual Rate	Proposed Rate
(Old bldg. #)		2022-2023	2023-2024
49	Offices (A/C)	\$6.00	\$6.00
	Shop (A/C)	\$6.00	\$6.00
700	Cargo – Belly Building (Non-A/C)	\$12.00 (1)	\$14.00
	Offices (A/C) 1st Floor	\$15.00 (1)	\$15.00
	Mezzanine Office (A/C)	\$12.50	\$12.75
	3 rd Floor Storage (storage only)	\$10.00	\$10.00
701	Cargo – Belly Building (Non-A/C)	\$12.00 (1)	\$14.00
	Offices (A/C) 1 st Floor	\$15.00 (1)	\$15.00
	Mezzanine Office (A/C)	\$12.50	\$12.75
	3 rd Floor Storage (storage only)	\$10.00	\$10.00
702	Cargo – Belly Building (Non-A/C)	\$12.00 (1)	\$14.00
	Offices (A/C) 1 st Floor	\$15.00 (1)	\$15.00
	Mezzanine Office (A/C)	\$12.50	\$12.75
	3rd Floor Storage (storage only)	\$10.00	\$10.00
704 (2121)	Warehouse (Non-A/C) Offices (A/C) Shop (A/C) Storage (A/C)	\$6.00 (1) \$6.25 \$6.50 \$6.25	\$6.75 (1) \$6.75 \$6.75 \$6.75 \$6.75
706	Cargo – Freighter Building (Non-A/C)	\$18.75 <i>(1)</i>	\$19.50 <i>(1)</i>
	Offices (A/C) 1 st Floor	\$17.75 <i>(1)</i>	\$19.50 <i>(1)</i>
	Mezzanine Office (A/C)	\$15.25	\$15.50
	3 rd Floor Storage (storage only)	\$10.00	\$10.00
707	Cargo – Freighter Building (Non-A/C)	\$18.75 <i>(1)</i>	\$19.50 <i>(1)</i>
	Offices (A/C) 1 st Floor	\$17.75 <i>(1)</i>	\$19.50 <i>(1)</i>
	Mezzanine Office (A/C)	\$15.25	\$15.50
	3 rd Floor Storage (storage only)	\$10.00	\$10.00
708	Cargo – Freighter Building (Non-A/C)	\$18.75 <i>(1)</i>	\$19.50 <i>(1)</i>
	Offices (A/C) 1 st Floor	\$17.75 <i>(1)</i>	\$19.50 <i>(1)</i>
	Mezzanine Office (A/C)	\$15.25	\$15.50
	3 rd Floor Storage (storage only)	\$10.00	\$10.00



Building Rental Rates - Miami International Airport Effective as of October 2023 (continued)

Building #. (Old bldg. #)	Building Description	Actual Rate 2022-2023	Proposed Rate 2023-2024
709	LanChile (Airis)	Tenant Constr	ucted Building
710	LanChile (Airis)	Tenant Constr	ucted Building
711	Arrow Cargo (Aeroterm)	Tenant Constr	ucted Building
712	Arrow Cargo (AMB Codina)	Tenant Constr	ucted Building
714	Cargo – Freighter Building (Non-A/C) Offices First Floor (A/C) Mezzanine Office	\$14.75 <i>(1)</i> \$14.00 <i>(1)</i> \$13.00	\$15.75 (1) \$15.75 (1) \$13.25
716A, B. E, F, G, H, I, J	Cargo – Freight Building (Non-A/C) Offices (A/C) 2 nd Floor Offices (A/C) 1 st Floor	\$16.00 <i>(1)</i> \$14.25 \$16.00	\$17.00 <i>(1)</i> \$14.50 \$16.50
716 C & D	Cargo – Freight Building (Non-A/C) Offices (A/C) 2 nd Floor Offices (A/C) 1 st Floor	\$17.00 <i>(1)</i> \$15.00 \$16.50	\$17.50 <i>(1)</i> \$15.00 \$16.75
719 (2122)	Governmental Service Bldg CCC	\$19.75	\$20.25
741 (2204)	Decompression chamber	\$52,000 per year	\$54,000 per year
805	Cargo – Freight Building (Non-A/C) Offices (A/C)	\$14.00 <i>(1)</i> \$13.00	\$15.50 <i>(1)</i> \$13.50
807	UPS (Cargo)	Tenant Constr	ucted Building
812	PPQ Building	MDAD/Tenant Co	onstructed Building
815	USDA Veterinary Services	MDAD/Tenant Co	onstructed Building
820 (1011)	Warehouse (Non-A/C) Offices (A/C)	\$10.25 <i>(1)</i> \$11.00	\$12.00 <i>(1)</i> \$12.00
831	Office/Warehouse (FedEx)	Tenant Constr	ucted Building
836 <i>(1054)</i>	FBO Sports Terminal	\$21.00	\$23.00
837	GSE Facility	\$14.00	\$14.75
837A	GSE Facility	\$14.00	\$14.75
839	Hangar (Signature Flight Center) Offices (A/C)	\$13.00 \$16.00	\$14.50 \$17.00
840	Signature Flight Support (Terminal)	\$21.00	\$23.00
844 (101)	Hanger (Non-A/C) Shop - (Non-A/C) Offices (A/C) Storage (A/C)	\$9.50 <i>(1)</i> \$11.75 \$6.75	\$12.00 <i>(1)</i> \$10.00 <i>(1)</i> \$12.00 \$7.00
845 (100)	Offices (A/C) Warehouse (Non-A/C) Warehouse (A/C) Warehouse Office (A/C) Double Height Warehouse (A/C) Atrium Space—1 st Floor (A/C) Atrium Space—Above 1 st Floor (A/C)	\$17.50 (2) \$12.00 \$12.50 \$12.25 \$13.50 \$20.00 (2) \$20.00 (2)	\$20.00 (2) \$13.00 \$13.50 \$13.50 \$14.25 \$22.00 (2) \$22.00 (2)



Building Rental Rates - Miami International Airport Effective as of October 2023 (continued)

Building #. (Old bldg. #)	Building Description	Actual Rate 2022-2023	Proposed Rate 2023-2024
850	Hanger (Non-A/C)	N/A	\$14.00
	Offices (A/C) 1 st Floor	N/A	\$13.50
	Offices (A/C) 2 nd Floor	N/A	\$15.00
855	Storage (A/C)	\$6.75	\$7.00
(53)			
856	Storage (A/C)	\$6.50	\$7.00
(52)		<i>Q</i> 0.00	φ,
857	Wash Rack & Drum Storage	\$6.75	\$7.00
(55)	Wash Rack & Drum Storage	φ0.75	φ7.00
861 ⁴	Aircraft—Hangars	\$11.00	\$12.00
(60)	Shops (A/C)	\$6.35	\$12.00
(00)	Shops (A/C)		
	Storage (A/C)	\$6.35 \$6.50	\$10.00
	Offices (A/C) 1 st Floor	\$6.50 \$6.50	\$10.00
	Formerly Offices (A/C) Above 1 st Floor (Raw)	\$6.50	\$6.50
862 ⁴	Aircraft—Hangars	\$11.00	\$12.00
(60)	Shops (A/C)	\$6.35	\$10.00
	Storage (A/C)	\$6.35	\$10.00
	Offices (A/C) 1 st Floor	\$6.50	N/A
	Remodeled Offices (A/C) 1st Floor	N/A	\$14.00
	(executive office)		
	Remodeled Offices (A/C) Above 1st Floor	N/A	\$14.00
	(executive office)		¥
863	Engine Overhaul and Service	\$6.50	\$9.50
(60-A)	Storage 2 nd Floor	\$4.50 <i>(</i> 3 <i>)</i>	\$6.00 (3)
(00-11)	Offices (A/C) 1 st Floor	\$10.00	\$13.00
	Offices (A/C) Above 1 st Floor (Raw)	\$8.00	\$8.00
871			
	Hangar (Non-A/C)	\$9.00 <i>(1)</i>	\$12.00 (1)
(48)	Office (A/C) 1 st Floor	\$6.25	\$11.00
	Shop and Storage	\$4.50 <i>(3)</i>	\$5.25 <i>(</i> 3 <i>)</i>
875	Flight Academy		
(43)	Office (A/C) Pan Am	\$12.50	\$13.00
	Office (A/C) Individual tenants	\$16.50	\$16.75
	Simulator Bays (A/C)	\$9.50	\$9.75
890	Hangar (Non-A/C)		1
(25)	Office Space (A/C)		_
(20)	Storage (A/C)	Develop	nent Lease
	Shops (A/C)		
891	First Floor: Maintenance-Shops (A/C)		
(24)	Second Floor: Shops (A/C)		
(24)		Develop	nent Lease
	Third Floor: Shops (A/C)	-	
	Fourth Floor: Storage (Non-A/C)		
896	Hangar—Maintenance (Non-A/C)	\$11.00 <i>(1)</i>	\$11.50 <i>(1)</i>
(22)	Office Space (A/C) 1 st Floor	\$10.50	\$11.00
	Formerly Offices (A/C) 2 nd Floor (Raw)	\$8.00	\$8.00
	Shops—Maintenance (A/C)	\$6.25	\$6.50
	Third Floor: Storage	\$3.00	\$4.00
		\$10.00	\$10.50
	Composite Shop	\$10.00	$\psi_{10.50}$
	Composite Shop Third Floor: Office (if converted from storage space)	N/A	\$10.50
909		N/A	



Building Rental Rates - Miami International Airport Effective as of October 2023 (continued)

Building #. (Old bldg. #)	Building Description	Actual Rate 2022-2023	Proposed Rate 2023-2024
918 & 919 <i>(5A)</i>	Office – Entire Building (A/C) Office – Per Floor or less (A/C) Storage Loading Dock	\$11.50 \$14.50 \$6.00 (3) \$1.75	\$12.50 \$14.75 \$6.25 <i>(3)</i> \$2.00
2082	Warehouse (El Dorado) – Entire Building		\$11.00
3010	Cabstand Café (A/C)	\$30.00 (5)	\$30.00 (5)
3030	Small Offices for Baker Audio Visual/N & K Enterprises	\$11.50	\$11.75
3030	Offices (A/C)— All Wings of 3030 (Entire Wing A, B, & C)	\$10.50	\$10.75
3033	Police Station (A/C)	\$10.00	\$12.00
3037	Maintenance-Garage (Non-A/C) Offices (A/C)	\$7.50 \$7.00	\$8.00 \$7.50
3038	Building Services—Maintenance/Office (A/C)	\$7.50	\$7.50
3040	Maintenance Shops (Non-A/C) and Offices (A/C)	\$7.00	\$8.00
3046	Offices (A/C) Shop	\$10.50 \$6.75 <i>(3)</i>	\$11.00 \$7.00 <i>(3)</i>
3047	Offices (A/C)	\$10.50	\$11.00
3048	Offices (A/C)	\$10.50	\$11.00
3049	Maintenance Garage (Non-A/C)	\$7.00	\$7.25
3050	Administration Building (Multiple Tenancy)	\$15.00	\$15.50 (to be demolished)
3074	In-flight Caterers: Kitchen	\$8.50 <i>(3)</i>	\$9.50 <i>(3)</i>
3077	Triturator	\$22,000/yr. <i>(6)</i>	\$24,000/yr. <i>(6)</i>
3078	Fuel Building (A/C) Offices (A/C)	\$10.50 \$11.00	\$11.00 \$12.00
3089	Existing Parking Garage	\$65.00/month/space	\$70.00/month/space
3091	Maintenance/Offices (A/C)	\$9.00	\$9.50
3094	Existing Parking Garage	\$65.00/month/space	\$70.00/month/space
3095	Hangar Building Hangar Area (Non-A/C) – 1st Floor Office – 1 st and 2 nd Floors Shops & Storage 1 st and 2 nd Floors Formerly Offices (A/C) 3 rd to 11 th floor (Raw)	\$13.00 \$10.00 \$8.00 N/A	\$14.50 \$11.00 \$9.00 N/A
3101	Maintenance Garage—Storage (Non-A/C)	\$6.75	\$7.25
3110	Offices—Security	\$22.00	\$22.00
3150	Offices (A/C)	\$12.00	\$12.50
3151	Maintenance—Shop (Non-A/C) Offices (A/C)	\$6.75 \$11.50	\$7.25 \$12.00



Building Rental Rates - Miami International Airport Effective as of October 2023 (continued)

Building #. (Old bldg. #)	Building Description	Actual Rate 2022-2023	Proposed Rate 2023-2024
3152	Service Station (Non-A/C)	\$6.25	\$6.75
3153	Car Wash Building	\$6.25	\$6.75
3241	RCC Office (A/C) RCC Storage (A/C)	\$26.50 (7) \$15.50 (7)	\$26.50 (7) \$15.50 (7)
4001	Traffic Control Center	\$14.00	\$14.50
4002	Public Works Office	\$13.00	\$13.50
4003	Corrections Office (A/C)	To be Demolished	To be Demolished
4003A	Offices (A/C) Storage (Non-A/C)	\$8.00 \$6.00	\$8.50 \$6.50
4004	Sign Shop (Non-A/C)	\$6.75	\$7.25
MIC	Platform - Unfinished space	\$30.00	\$30.00
Bldg. 770 / AKA 2205 NW 70 th Avenue	Industrial Building outside of MIA	\$11.25 (NNN)	\$12.50 (NNN)
788	Showroom (A/C) Office (A/C) Warehouse	\$9.50 \$9.00 \$8.75	\$11.00 \$10.75 \$10.75
Miami Intermodal Center (MIC)	Bus Parking Space Greyhound (Bldg. plus 3 bus lanes) Small Office Space (Police)	\$2,500 per month \$11,500 per month \$15.00	\$2,750 per month \$12,500 per month \$15.00

NNN= Triple Net lease with tenant paying prorate share of all expenses



Additional Rental Rate Estimates

Loading Dock

Loading dock area has an additional rate of \$1.75 per square foot.

Utility Rates

The rental rates herein exclude utilities (water, sewer and electric), except as foot noted. Utilities shall be applied as a separate charge. These rates are not estimated by the appraiser and are supplied by MDAD.

Trailer Parking, Tractor Trailer Parking & Modular Units

Trailer parking has a rate of \$250.00 per space per month for single wide trailers, \$500.00 per space per month for double wide trailers, \$600.00 per space per month for a triple wide and \$500.00 per space for tractor trailers. Modular units are authorized for temporary use by tenants for office or storage purposes, preceding and/or during construction, and have the rates of \$250.00 per space per month for single wide trailers, \$500.00 per space per month for double wide trailers.

Automobile Parking

Automobile parking (grade level & non-garage space) has a charge of \$70.00 per space per month. Newly built parking garages have a charge of \$85.00 per space per month. Limousines that occupy no more than a standard parking space/area will be charged \$75.00 per month. Larger limousines have a rate of \$125.00 per month. Tour buses and buses more than eight (8) feet wide and 18 feet long have a rate of \$300.00 per month.

Antennae Installation

Any antenna and its associated equipment for data collection, reception, or transmission related to (i) the monitoring of aircraft movements in the air or on the ground or (ii) any other aviation activity as determined by MDAD, shall pay a fee of \$2,500.00 annually per antenna, plus rental charges for the land or any facility on which or in which any antenna or associated equipment is installed, based on MDAD's sole determination of the dimensions of the land or facility allocable to such antenna or equipment. For all other antenna and associated equipment for non-aviation or specialty use, fees and rental charges in an amount not to exceed \$250,000.00 annually shall be separately imposed by MDAD as a condition of a lease, license, or permit applicable to the installation of the antenna or equipment.

Fuel Tender Parking Facility Rental Rate

This represents truck parking for approximately 30 vehicles at the new fuel tender facility. A rate of \$500.00 per month is per vehicle.



Footnotes

The following footnotes are applicable to the "Building Rental Rates-MIA" items set forth above:

- Note: Footnotes from previous years have been modified to simplify the rental rates. There are additional considerations that may affect some tenants which no longer have an assigned footnote. The new footnotes now apply solely for identifying the estimated market rents. Additional items in the previous footnotes, and no longer included in the new footnotes, include the following:
- Non-airline tenants shall pay the said per square foot rate or 3% of all gross revenues produced from providing aircraft maintenance services to others, whichever is greater.
- Airline tenants shall pay 3% of all gross revenues produced from providing aircraft maintenance services to others in addition to the said per square foot rental rates.
- Additional rent may be applicable to cover costs of 40-year recertification and costs of repairs to comply with life safety codes.
- In addition to the rent some tenants may pay an opportunity fee of 7.5% of the revenues collected. In this situation the tenant is responsible for all maintenance and repairs.
- Rate includes amortization of 40-year recertification and cost of repairs to comply with life safety codes.
- Common area maintenance is not charged by MDAD.

Most of the multi-tenant office rentals have an estimated rent and there is no additional charge for the underlying land rent.

Most of the cargo and hangar buildings have an estimated market rent and in addition the tenant pays for the underlying land rent.

Most of the buildings and the spaces are not separately metered. Miami-Dade County Aviation Department has applicable rate charges to the tenant for electric, air conditioning, et al. These rates are not part of the estimated market rents and are separate from this document. The footnotes currently used in the analysis are as follows:

- 1. In addition to the building rate charge there is a land rate charge for "Land Under Building" which is added to the building rate.
- 2. Rent includes electricity, water, and sewer. There is no land charge for office space, above the first floor.
- 3. If space is converted to A/C space, tenant pays applicable electric and is responsible for A/C repair and replacement.
- 4. Appraised rate includes a charge of \$.10 per square foot as a trash removal fee.
- 5. Tenant pays minimum guarantee.
- 6. In addition to rent, tenant pays an opportunity fee of 7.5% of the revenues collected. Tenant is responsible for all maintenance and repairs.
- 7. Includes land rent and janitorial. Utilities are paid by rental car agencies in MIC.



Land Zone 1, 2, 3, 4, 5 & 7



Legend



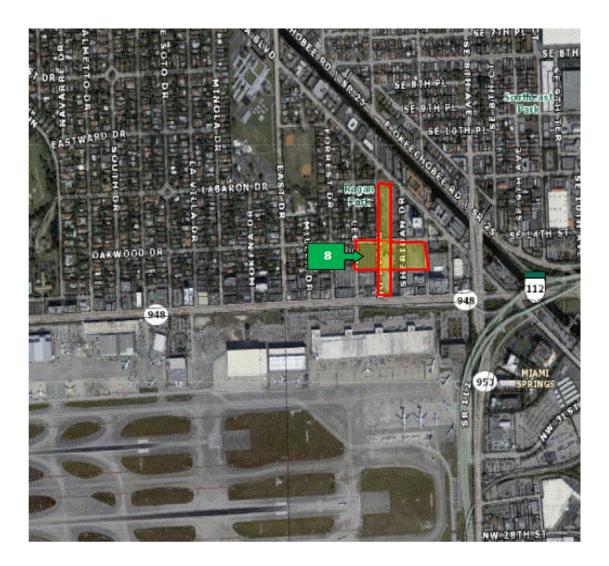


Land Zone 6



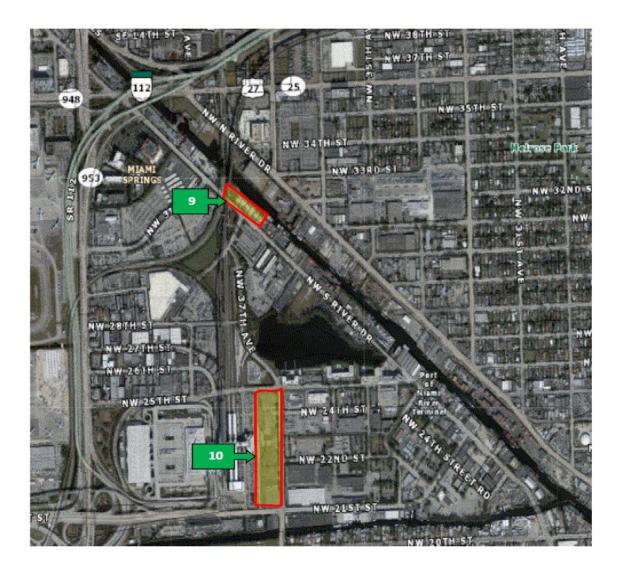


Land Zone 8





Land Zones 9 & 10





Land Zone 11





FUEL FARM FY 2024 RATES, FEES & CHARGES



Fuel Flowage Fees Miami International Airport Effective October 1, 2023

		STORAGE	TRUCK	HYDRANT
Direct Expenses		\$4,502,959	\$1,091,542	\$1,321,906
Indirect Expenses		1,459,852	0	844,555
Total Operating Expenses		\$5,962,811	\$1,091,542	\$2,166,461
Debt Service		2,454,636	605,366	4,745,400
Reserve Maintenance Fund				
Deposit				
Management Fee		583,212		
Less: County Credit				
Total Requirement	[A]	\$9,000,659	\$1,696,908	\$6,911,861
Estimated Gallonage	[B]	918,010,000	342,360,000	575,650,000
Total Cost per Gallon	[C=A/B]	\$0.009805	\$0.004957	\$0.012007
Add Storage (a)	[D]		\$0.009805	\$0.009805
Fuel Flowage Fee	[C+D]		\$0.014762	\$0.021812

(a) Storage costs are spread amongst the truck and hydrant users equally.

Fuel Flowage Fee Calculation Explanation

Because MDAD operates the fuel farm at MIA, it strives to recover the operating and capital costs related to the fuel farm directly from the fuel consumers through the fuel flowage fee. The operating costs are determined through the annual budget process by a fuel management company and reviewed by the Environmental Division. The cost is allocated amongst the following three areas: storage (represents the cost related to the above ground fuel storage tanks owned by MDAD), hydrant fueling (represents any costs related to providing fuel to air carriers through the hydrant system) and truck (represents any costs related to providing fuel to air carriers through fuel trucks rather than using the hydrant system). In addition, the costs of any assets acquired for the fuel farm are categorized by these three areas depending on how the asset is utilized. These assets are then included in the costs by amortizing them over their useful life using MDAD's current cost of capital. After aggregating these costs, a fuel flowage fee is calculated by dividing these costs by the estimated gallons to be purchased (either through truck or hydrant) during the fiscal year.

A separate fuel flowage fee is charged for general aviation users.

Opportunity Fee on fueling service into commercial aircraft does not apply.



GENERAL AVIATION FY 2024 RATES, FEES & CHARGES



General Aviation Airport Fees and Charges Miami International Airport Effective October 1, 2023

Operational Closure Fee—a fee of <u>\$4,800.00 per day (or portion thereof)</u>, or <u>\$200.00 per hour for</u> <u>government entities</u> shall be required for operational closure at the Training and Transition Airport (or part thereof) or General Aviation Airport (or part thereof) to cover costs incurred by safety officer and vehicle required by the Federal Aviation Administration.

Aerial Advertising Fee—a fee of \$14.00 will be charged for aerial advertising (banner towing) at the General Aviation Airports. This fee will apply to the combination of banner pick-up, recovery and will not exceed three (3) charges per day, per aircraft.

Aircraft Parking at General Aviation Airports— For M-1 aircraft, the same rates charged at Miami International Airport for 1-5 days. The M-1 daily base rate is currently <u>\$19.00 per day</u> and will apply for the entire parking period. For all other aircraft, the same rates charged at MIA but the rates shall increase over time as reflected on the attached aircraft parking rates schedule. Please reference the Aircraft Parking Rates in the Airside section of this book.

SEE SCHEDULE AT THE END OF THE AIRSIDE SECTION FOR AIRCRAFT PARKING FEES WHICH ARE LISTED BY AIRCRAFT TYPE.

Conference Room Rental Fee (Miami Executive Airport and Miami Opa-Locka Executive Airport)—the rate for non-profit entities shall be <u>\$10.00 per use</u>; the rate for other than non-profit entities shall be <u>\$50.00 per use</u>; the use for all entities shall be limited to four (4) hours.

Off-Road Vehicle Parking Fee at Training and Transition Airport—the rate shall be <u>\$50.00 per</u> <u>vehicle, per fiscal year</u> (October 1 through September 30) <u>or fraction thereof</u>.

Fuel flowage fee at the General Aviation Airports—the rate shall be <u>\$0.10 per gallon</u>.

Usage of Training and Transition Airport is \$28.00 per approach.

AOA (Aircraft Operating Area) Decal for General Aviation Airport Commercial Vehicles and Equipment – the fee shall be <u>\$10.00 per decal</u>. AOA decals provide for the identification and regulation of airfield traffic. AOA decals also provide verification that vehicles and equipment are properly insured.

AOA Decal for General Aviation Airport Privately Owned Vehicles and Equipment – the fee shall be **<u>\$5.00 per decal</u>**. AOA decals provide for the identification and regulation of airfield traffic. AOA decals also provide verification that vehicles and equipment are properly insured.

AOA Decal Replacement Fee for General Aviation Airport Vehicles and Equipment – the fee shall be **<u>\$10.00 per decal</u>** and covers costs associated with research, cancellation and reissuance of each decal.

AOA Decal Late Application Fee – the fee shall be <u>**\$10.00 per decal**</u> and covers expedited processing times requiring additional manpower.



Building Rental Rates - Miami – Opa Locka Executive Airport (OPF)

LAND RENTAL		Re	ent/Sq. Ft./ Year			
		Actual	Actual	Actual		
		FY2022	FY2023	FY2024		
Aeronautical Land		\$0.31	\$0.35	\$0.40		
Nonaeronautical Land						
individually case-by-c	ase as					
necessary PAVEMENT RENT.	AT	D	ent/Sq. Ft./ Year			
	AL	Actual	Actual	Actual		
		FY2022	FY2023	FY2024		
Pavement		\$0.06	\$0.07	\$0.08		
Non-Aviation Land		Re	ent/Sq. Ft./ Year			
Lease Number/Tena	nt	Actual	Actual	Actual		
		FY2022	FY2023	FY2024		
Lease No. O-216	~ .		A 4 5 5			
Miami-Dade Dept. of		\$1.40	\$1.60	\$2.00		
Lease No. O-1519		* + + + +	** **			
Miami-Dade Water &		\$1.10	\$1.30	\$1.60		
Lease No. O-8088		\$6.504	#0.60	¢0.(0 0		
Schaecter – clear zone		\$0.584	\$0.602	\$0.620		
Lease No. O-7889 Miami Lakes Office O		\$0.75	\$0.90	\$1.10		
clearzone	.01100 -	\$0.75	\$0.90	\$1.10		
cicuizone		Re	ent/Sq. Ft./ Year	,		
BUILDING RENTA	L (1)	Actual	Actual	Actual		
Aviation Tenants		FY2022	FY2023	FY2024		
Building	40.3e	\$8.80	\$9.00	\$9.60		
Building	40.2c	\$8.35	\$8.50	\$9.15		
Building	40.1w	\$8.55	\$8.70	\$9.30		
Building	41.3e	\$8.35	\$8.50	\$9.15		
Building	41.2c	\$8.35	\$8.50	\$9.15		
Building	41.1w	\$8.35	\$8.50	\$9.15		
Building	45	\$7.65	\$7.80	\$8.75		
	46	\$14.50	\$15.00	\$16.00		
Building		\$7.80	\$8.85			
Building Building	47					
Building	47 107 Office 107 Dorm	\$19.00 \$20.00	\$20.00 \$21.00	\$21.00 \$22.50		



Building Rental Rates - Miami Executive Airport (TMB)

LAND RENTAL	¥ V	Rental Sur	nt/Sq. Ft./ Year	•
	-	Actual	Actual	Actual
		FY2022	FY2023	FY2024
Aeronautical Land		\$0.25	\$0.27	\$0.30
Non-aeronautical Lan				
individually case-by-c	ase as necessary			
PAVEMENT RENT.	AL	Re	nt/Sq. Ft./ Year	r
		Actual	Actual	Actual
		FY2022	FY2023	FY2024
Pavement		\$0.06	\$0.07	\$0.08
FARM LAND		R	ent/Acre/ Year	
	Ē	Actual	Actual	Actual
		FY2022	FY2023	FY2024
Farm Land – minimur	n bid	\$500	\$500	\$500
BUILDING RENTA	L (1)	Re	nt/Sq. Ft./ Yeaı	r
		Actual	Actual	Actual
Aviation Tenants		FY2022	FY2023	FY2024
Building	102	\$3.35	\$3.35	\$3.35
Building	109	\$3.60	\$3.60	\$3.60
	109A	\$3.70	\$3.95	\$4.70
Duilding	109B 114	\$3.70	\$3.95	\$4.70
Building Building	114	\$3.90 \$6.35	\$4.25 \$7.00	\$4.85 \$7.95
Building	121	\$6.30	\$6.95	\$7.85
Building	221	\$4.05	\$4.30	\$5.00
Building	222	\$2.60	\$2.75	\$3.20
Building	247	\$6.75	\$7.35	\$8.05
Building	504	\$4.95	\$4.95	\$4.95
Building	225	\$3.45	\$3.65	\$4.10
Building	226	\$1.30	\$1.40	\$1.40
Building	227	\$4.10	\$4.30	\$5.00
Building	228	\$7.25	\$7.75	\$8.50
Building	229	\$6.85	\$7.35	\$8.10
Building (1)	232	\$5.95	\$6.75	\$7.50
Building (1)	233	\$3.25	\$3.50	\$3.95
Building (1)	234	\$3.25	\$3.50	\$3.95
Building (1)	235	\$3.25	\$3.50	\$3.95
Building	501	\$9.20	\$10.00	\$11.75
Building (2)	505	\$6.05	\$6.65	\$7.60
Dunuing (2)	507	\$18.50	\$20.00	\$22.00

TMB.FY24



Building Rental Rates - Miami Homestead General Aviation Airport (X51)

LAND RENTAL	I.		Rent/Sq. Ft./ Yea	ır						
eronautical Land AVEMENT RENTAL avement ARM LAND arm Land – minimum bid UILDING RENTAL (1) viation Tenants		Actual	Actual	Actual						
		FY2022 FY2023 FY								
Aeronautical Land	1	\$0.09	\$0.10	\$0.11						
PAVEMENT RE	INTAL		Rent/Sq. Ft./ Yea	ır						
		Actual	Actual	Actual						
		FY2022	FY2023	FY2024						
Pavement		\$0.06	\$0.07	\$0.08						
FARM LAND			r							
		Actual	Actual	Actual						
		FY2022	FY2023	FY2024						
Farm Land – mini	mum bid	\$450	\$450	\$475						
BUILDING REN	TAL (1)		Rent/Sq. Ft./ Yea	ır						
		Actual	Actual	Actual						
Aviation Tenants		FY2022	FY2023	FY2024						
Building	2	\$4.00	\$4.25	\$4.65						
-	3	\$2.80	\$2.90	\$3.15						
Building	5	\$3.85	\$3.90	\$4.25						
Building	10	\$4.00	\$4.25	\$4.65						
Building	14	\$2.80	\$2.90	\$3.15						



TELECOMMUNICATIONS FY 2024 RATES, FEES & CHARGES

FINAL



Telecommunications Fees Miami International Airport Effective October 1, 2023

<u>Wireless Services Providers</u>—the annual rates shall be as follows:

• \$250,000.00 per cellular telephone (cell site)

Cable Television (CATV) Recovery Fee

- \$60.00 per month per location at private offices and break-rooms
- \$215.00 per month per location at bars, restaurants and clubs

Coaxial Cable Recovery Fee

- Recovery Fee: \$35.00 per month
- Installation: \$150.00 per location
- Additional work: \$75.00 per hour plus material at cost plus 25%
- Equipment rental: \$20.00 per month, per television
- Unauthorized Service: \$1,000.00 per location per month plus monthly fee

<u>Wireless Data Port with Internet Access Fee</u> - \$47.50 per device, per month (airport tenants, airlines and concessionaires).

<u>Wireless Network Access Fee for Multiple Users and Proprietary Tenants</u> - \$600.00 per month, to provide MDAD internet services and Wifi to airline lounges and other proprietary space.

Offsite FIDS Rate

Network Port Costs (Monthly)

• \$60.00 per PC connection. Each PC can drive two monitors.

Equipment Rental Costs (Monthly)

- \$50.60 for 42" LCD Display
- \$4.22 for monitor mounting and security locks
- \$13.49 per PC for Web FIDS
- \$3.37 per Video Extender to drive monitor from PC
- \$7.00 for Dual Video Output Card



Miami International Airport Voice and Data Network STS (Shared Tenant Services) Fees As of October 2023

Description	Mo. Unit	Unit
	Rental	Install
1) Switch Access		
Meridian One Port	\$15.00	\$66.65
Advanced Features (Conference Calling, Speed Calling, Etc.)	Included w/Phone	Waived
2) Network Access - Public		
Single Line Access	\$22.50	\$66.65
Network Access	\$61.25	\$66.65
3) System - Terminal Equipment		
M3902 Basic Rel. 3 Digital Phone - 1 Line	\$7.45	\$133.30
M3903 Enhanced Rel. 3 Digital Phone - 3 Line	\$17.65	\$133.30
M3904 Professional Rel. 3 Phone - 5 Line	\$22.43	\$133.30
M3904 Add On Module	\$7.48	\$66.65
M3905 Call Center Telephone Rel 3	\$24.21	\$133.30
Analog Set	\$4.21	\$133.30
Companion Wireless Telephone	\$19.43	\$133.30
Conference Phone	\$34.66	\$133.30
Loud Bell	\$7.90	Per Quote
Handsfree Headset	\$13.36	\$133.30
4) System - Other		
Voice Mail Box	\$6.25	\$33.33
Authorization Code	\$1.25	\$33.33
Voice Cable (Fax, Modem, or Clock Programming)	\$3.28	\$66.65
Level 5 Data Cable	\$3.28	Per Quote
Ethernet Port	\$75.00	\$133.30
Internet Access 6MB - 1 Public Static IP Address	\$106.25	\$133.30
Internet Access 12MB - 1 Public Static IP Address	\$212.50	\$266.60
Additional Static IP Address	\$12.50	\$66.65
Wireless Data Ports with Internet Access	\$47.50	N/A
Engineering and Configuration of WiFi Ports	N/A	\$533.20
Wireless Network Access for Multiple Users	\$600.00	\$1,066.40 Box Queto
One Strand foot of Fiber (MM or SM) (') SC Connector in Fiber Patch Panel	\$0.019 \$4.20	Per Quote \$33.33
Fiber Termination	\$4.20 N/A	\$133.30
Copper Cable per pair foot (')	\$0.006	Per Quote
Black filled Copper Cables per pair foot (')	\$0.006	Per Quote
25 pair Copper Cable per pair foot ()	\$0.038	PerQuote

Notes:

^{1.} All customers require a quote and MDAD contract for installation and monthly service.

Internet Access is a service provided using the MDAD LAN. An Ethernet Port and CAT 5 cable are required for the service.

^{3.} Cable and conduit installation quoted if required for service.



MISCELLANEOUS FY 2024 RATES, FEES & CHARGES

FINAL



Miscellaneous Fees and Charges Miami International Airport Effective October 1, 2023

Opportunity Fee (see below for exclusions)*

Opportunity Fee for Third-Party Vendors providing services to tenants at Miami International Airport —an opportunity fee of 7% of gross revenues will be imposed on third-party vendors contracted to provide services at MIA. The opportunity fee is subject to upward or downward adjustments to the extent authorized in Resolution No. R-442-02, and not applicable to vendors who provide goods to concessionaires for resale to the public.

An opportunity fee of 16% - 25% of gross revenues will be imposed on third-party vendors making sales to the public at Miami International Airport (subject to upward or downward adjustments to the extent authorized in Resolution No. R-442-02).

Opportunity fees for aircraft Maintenance Repair Overhaul (MRO) operators at Miami International Airport will be 3% (three percent) of gross revenues. Opportunity fees for vending machine operators at Miami International Airport will be 30% (thirty percent) of gross revenues. Opportunity fees for fueling services into commercial aircraft at Miami International Airport will not apply. All other third-party vendors will be maintained at a 7% charge on all gross revenues. Opportunity fees on vending machines are being revised to reflect rates consistent with MIA concessionaire vending machines.

* The opportunity fees listed in this section do not apply to third-party vendors providing goods and services at the County's General Aviation Airports. However, all other fees listed in the other sections of this Summary of Rates, Fees and Charges, including but not limited to fuel flowage fees, do apply at the County's General Aviation Airports.

The opportunity fees listed in this section also do not apply to goods or services being provided to a local, state, or federal governmental agency conducting operations at any of the County's Airports.

Penalty Fee for Employing Unpermitted Service Vendors

Penalty fees will be assessed to Aviation Department tenants who employ service vendors which operate without an Aviation Department permit.

- A penalty fee of \$500.00 will be assessed for each unpermitted vendor, to be cured within 60 days of MDAD notice to the Tenant or user.
- Incremental assessments of \$500.00 for each 30-day period after the cure date will be imposed until condition is cured.

Cure is defined as the service provider initiating and completing the permit process and paying all fees due from the period in which there was no permit. If the permit is being processed and the service provider is cooperating in good faith, no further penalties will be assessed after the first 60 days.



Miscellaneous Air Carrier Fees

- **Disruptive Passenger Fee**—airlines will be charged for actual costs incurred by the Department for disruptive passengers resulting from delayed or canceled flights.
- Ground Service Equipment (GSE) Impoundment Fee—a GSE impoundment fee will be imposed at a rate of \$10.00 per day and per GSE equipment for the first 15 days. From 16 to 30 days, the impoundment fee will increase to \$20.00 per day and per impoundment. At 31+ days, the impound fee will increase to \$40.00 per day and per impoundment until the impounded equipment has been released.
- Aircraft Handling Chock Fee at the General Aviation Center or Remote Locations The fee shall be \$100.00 per aircraft.

Employee (MDAD Tenant) ID Badge Fees

- Employee Identification Badge Fee—the fee shall be <u>\$30.00</u> for each ID badge Issuance and Renewal.
- Lost or Unaccounted Employee ID Badge Fee—the fee shall be <u>\$75.00 for the 1st replacement</u> and <u>\$100.00 for the 2nd replacement</u>.
- Failure to NOTIFY and RETURN Terminated Employee ID Badge Fee the fee shall be <u>\$100.00 per badge</u>.
- TSA 5% Rule Violation Fee the fee shall be <u>\$125.00 per badge</u> and will be assessed when unreported lost, unaccounted for, or unreturned badges exceed 5% of total badges issued. This fee will not apply to badges already charged under the "Lost or Unaccounted for" rule.
- **Fingerprinting Fee**—the fee shall be <u>\$45.00 per individual</u> fingerprinted. Of this amount, \$29.50 is forwarded to TSA while MDAD retains \$15.50 for administrative fee.

Airside Vehicle, Training and Decal/Permit Replacement Recommended Fees

- AOA Decals the fee shall be <u>\$20.00 per vehicle</u>.
- AOA Decals (Late Renewal, Lost or Unaccounted) the fee shall be <u>\$75.00 for the 1st</u> replacement and <u>\$100.00 for the 2nd replacement</u>.
- AOA Driver Training the fee shall be <u>\$15.00 per person</u>.
- AOA Movement Area Training the fee shall be <u>\$15.00 per person</u>.
- Loading Bridge Training the fee shall be <u>\$15.00 per person.</u>
- AOA Driver Training, Movement Area, Loading Bridge Training Permit Replacement Fee the fee shall be <u>\$15.00 per permit.</u>
- AOA Decal Late Application Fee the fee shall be <u>\$10.00 per decal</u> and covers expedited processing time requiring additional manpower.

Into-Plane Fueling Fee (Non-commercial Aircraft) – the fee shall be <u>\$0.10 per gallon (effective</u> 10/1/22)

Airline VIP Clubs

- **Opportunity Fee**—the Lessee shall pay 35% of the Department's basic VIP Club Fee received (capped at \$8.40 per visitor), as may be adjusted from time-to-time, for each non-member visitor, as defined in the VIP Club Agreement, Article 2.01 (Use of Premises) that uses its club facilities.
- Concession Fee—the Lessee shall pay eighteen (18%) percent of the monthly Gross Revenue generated from liquor sales and ten (10%) percent of the monthly Gross Revenues generated from the sale of all other amenities granted the Lessee.



Miscellaneous Fees and Charges (continued)

Draft Maximum Elevation/Land Use Letter

The fee shall be \$1,700.00 per project. This MDAD issued letter is for proposed use and/or placement of a permanent structure on a parcel of land impacted by airport zoning. This letter is issued at the request of an applicant for permanent structures and requires specific plan submittal (both site and architectural elevation plans). An exception would be a series of poles or trees (or similar structure) in which case, the first would be \$1,700.00 and there would be a \$45.00 fee for each additional coordinate associated with the project (which may be waived at MDAD's discretion).

Final Airspace/Land Use Letter of Determination

The fee shall be \$1,700.00 per project. Once site and architectural elevation plans are finalized and the requestor has received the FAA determinations for the project, the requestor must obtain a Final Airspace/Land Use Letter of Determination from MDAD. This letter references the FAA issued determinations. No fee assessed if the proponent has previously paid a fee for the Draft Maximum Elevation / Land Use Letter which was issued and has not expired and the plans/FAA Study Numbers remain the same.

Variance Application Fee (Airport Zoning Regulations)

The fee shall be \$1,700.00 per each Variance of Airport Zoning Regulations. Miami-Dade County Code Sec. 33-335 establishes procedures, requirements, and restrictions for variances of airport zoning regulations, including the variance process authorized by Ordinance No. 18-40. Variances are to be decided administratively by MDAD, with appeal to the Board of County Commissioners in a quasi-judicial zoning hearing pursuant to section 33-314(C)(6). Only the County may grant variances of this article, regardless of whether the subject property is located in incorporated or unincorporated Miami-Dade County.

MDAD Technical Reviews and Written Comments¹

Fees for written comments were implemented to recover costs associated with the technical review of proposed land-uses and structures for MDAD's initial comments as requested by County or municipal planning and zoning officials. Fees were implemented to recover costs associated with requests for new MDAD-issued Airspace/Land-Use or Land-Use Letter of Determination (LOD) which provide a time extension for an existing MDAD-issued LOD nearing expiration or already expired. This new LOD is only for an extension of time. All referenced data including, but not limited to, the land use, structure elevation, site plans, address or impacted property folio numbers as well as the actual approval must be identical to the data provided in the previously approved MDAD-issued LOD.

¹ The Miami-Dade Aviation Department (MDAD) may waive any fee provided for herein for applicants or users that are federal, state, or local governmental or military units, or other applicants or users under circumstances determined by MDAD to justify a waiver or reduction of the fee.



Miscellaneous Fees and Charges (continued)

- Cell Towers and Other Structures Under 200 Feet Above Mean Sea Level the fee shall be <u>\$360.00</u>
- Request for Written Comments the fee shall be <u>\$360.00</u>
- Request for Written Comments (revised plans) the fee shall be <u>\$90.00</u>
- Development Impact Committee or Equivalent Large-Scale Zoning Hearing Application the fee shall be <u>\$360.00</u>
- Permissible Crane (or Equipment) Height Determination the fee shall be <u>\$360.00</u>
- Permissible Crane (or Equipment) Height Determination Extension Fee the fee shall be **<u>\$90.00</u>**
- Permissible Crane (or Equipment) Height Determination Additional Coordinates the fee shall be <u>\$45.00</u> (per set)
- Request for New Letter of Determination Due to Expiration the fee shall be <u>\$360.00</u>

Passenger Facility Charge (PFC) – In accordance with 14 CFR Part 158 of the Federal Aviation Regulations, MDAD (Miami-Dade Aviation Department) has been authorized by the FAA to require any commercial air carrier operating at Miami International Airport to collect <u>\$4.50 per enplaned passenger</u> on its behalf. Such air carrier is allowed to keep \$0.11 per PFC of the amount remitted to MDAD.

Other Fees

- Auditorium Use Fee (Miami International Airport)—the fee shall be \$750.00 per use per day for the whole auditorium. The auditorium can be rented as three separate halls; the fee shall be room #1 \$250.00, room #2 \$250.00 and room #3 \$250.00.
- Conference Room Use Fee (Miami International Airport Non Terminal) the fee shall be \$150.00 for 4 hours to cover administration, preparation, utility and janitorial costs associated with converting vacant non-leased rooms into usable space for meetings and other specialized functions for airlines and other airport tenants.
- **Consular Lounge Annual Membership Fee** the fee shall be \$500.00 per entity to cover costs associated with providing needed protocol services to members of the Consular Corps of Miami and other high-level dignitaries.
- Consular Lounge Rental Fee for Non-Member Organizations the fee shall be \$500.00 for 1 4 hours of use per day and \$900.00 for 8 consecutive hours (full day) during a 24-hour period for rental of the MDAD Consular Lounge to non-member organizations (those organizations that are not part of the Consular Corps of Miami).
- Interfaith Chapel Fee the fee shall be \$100.00 per scheduled or secular service.
- **Digital Media Sales Fee (Fixed)** the fee shall be variable between \$50.00 to \$30,000.00 per month depending on advertising type, size and other factors and will apply to all advertisement space, banners, screen pop-ups and the like appearing on MDAD's Digital Media services.
- **Digital Media Sales Fee (Per 1,000 impressions)** the fee shall be variable between \$5.00 to \$50.00 per 1,000 impressions depending on advertising type, size, duration and other factors and will apply to all advertisement space, banners, screen pop-ups and the like appearing on MDAD's Digital Media services.
- Electric Cart Registration Fee the fee shall be \$25.00 per cart, per year.
- Electric Cart Lost Registration Fee the fee shall be \$75.00 per cart.
- Electric Cart Late Registration Fee the fee shall be \$10.00 per cart.



Other Fees (continued)

- Late Revenue Reporting Fee the fee shall be \$50.00 per day, up to \$750.00 per violation for all companies doing business with the Miami-Dade Aviation Department that are required to submit revenue reports on a recurring basis (monthly, quarterly, annually, etc.).
- Wheelchair Lift Fee—the fee shall be \$15.00 per use and will be assessed to commuter airlines that require wheelchair-lifting equipment.
- Security Violation Fee the fee shall be; first offense \$100.00; second offense \$250.00; third offense \$500.00. In addition, all court costs will also be applicable.
- **Permit Application Fee for Providers of Goods and Services** to airlines and airport tenants -the nonrefundable application fee shall be \$1,000.00 per permit application at Miami International Airport. A non-refundable application fee of \$500.00 will be charged to each permit application for providers of goods and services to airlines and airport tenants at the County's General Aviation Airports. The current fee is \$1,000.00 and \$500.00 may be amended from time to time.
- Fee for Violating Terms of Permit or for any other Violations not specifically listed herein the fee shall be \$50.00 for the first 30-day period and \$100.00 for each subsequent 30-day period per permittee. The Permit Penalty Fee will apply to permittees that do not comply with required submission deadlines.
- Tenant's Failure to Disclose its Vendors, Sub-tenants, Assignees, Contractors or Sub-contractors – The fee shall be \$100.00 per each day the failure occurs and continues (subject to a \$500.00 annual cap at the County's General Aviation Airports and a \$1,500.00 annual cap at Miami International Airport).
- **Permittee's Failure to Disclose its Customers** The fee shall be \$50.00 per each day the failure occurs and continues.
- Interest Charged on any Under-reported or Non-reported Revenue An annual interest charge of 18% (or 1.5% per month) for each month in which the under-reported or non-reported revenue occurs, regardless of the number of days in the month it occurs.
- Aircraft Demolition Fee the fee shall be \$2,000.00 per month, per aircraft for months 1 through 3; and \$4,000.00 per month, per aircraft beginning at month 4 and each month thereafter.
- **Baggage or Property Impound Fees** The fee shall be \$5.00 per day, per piece for the first 15 days; \$10.00 per day, per piece for 16 to 30 days; \$20.00 per day, per piece for 31+ days. The fee is established to cover retrieval and storage costs of unattended or neglected baggage or property.
- **Background Check Fee** the fee shall be \$168.00 plus a 15% administrative fee per background check. The background check fee is administered by an outside vendor and will enable the department to pay for background checks for individuals applying for leases, business opportunities and other real property opportunities at the County's airports.
- Animal Inspection Facility User Fees The following fees will apply for each animal that passes through the USDA Inspection Facility (Bldg 815):
 - Small Ruminants (Sheep, goats, pigs, swine) \$25.00 flat fee per air waybill
 - Small Animals (Dogs, cats, & other pet types) \$15.00 flat fee per air waybill
 - o Livestock (Equine, cattle, calves, ovine, caprine, porcine, Ostrich, etc.) \$45.00 per Head
 - Alpaca \$25.00 per Head
 - Poultry (Birds, baby chicks, turkey, etc.) \$25.00 flat fee per air waybill
 - Other \$25.00 flat fee per air waybill

Remittance Fee 5% - Freight Handler will retain 5% of Inspection Fees for collecting amounts payable to Miami-Dade Aviation Department.

- Average Electrical Consumption per Kilowatt Hour (kWh) Charge The charge shall be \$0.1065 per kilowatt hour consumed.
- Airside Enforcement Processing Fee the fee shall be \$100.00 per civil violation. This fee covers costs associated with MDAD Airside Enforcement personnel that must testify at court hearings.



Other Fees (continued)

- Violation Fees for Airport Concessionaires and Tenants The following fees may be charged by MDAD for violations of Chapter 25 of the Code of Miami-Dade County or agreements applicable to a Concessionaire or a Tenant:
 - Violation of Permitted Use of a Location The fee shall be \$100.00 per day, per location.
 - Failure to Maintain Required Hours of Operation The fee shall be \$50.00 per day, per location.
 - **Failure to Submit Required Documentation and Reports** The fee shall be \$50.00 per day, per report, up to \$750.00 per month. (This fee applies to reports recurring monthly, quarterly, annually, etc. such as monthly revenue reports and related documents.)
 - Failure to Comply with Request for Mandatory Response The fee shall be \$100.00 per day until response is received.
 - Unauthorized Advertising The fee shall be \$50.00 per day, per location.
 - Failure to Maintain Premises in a Clean State The fee shall be \$50.00 per day, per location.
 - Failure to Maintain Pricing at a Level Required by Agreement, or To Conduct Surveys as Required The fee shall be \$50.00 per day, per location.
 - Installation of Unapproved Items in Locations The fee shall be \$50.00 per day, per location.
 - Violation of Other Terms and Conditions under a lease, license, permit, or other document: at MDAD's option, (i) a \$75.00 per day rate, (ii) the penalty, rate, or fee provided in the contractual document for the violation, (iii) recovery of the damages to MDAD resulting from the violation, or (iv) termination of the lease or document. The fee shall be \$75.00 per day, per location.

The foregoing fees are due and payable from a Concessionaire or Tenant determined by MDAD to be in violation of either Chapter 25 or an applicable agreement or both. Imposition of such fees is an additional remedy available to MDAD for such violations and is not intended to waive MDAD's right to terminate an agreement for such violations, in addition to imposing the foregoing fees.



APPENDICES

Appendix A Terminal Rental Calculation – Allocations of Expenses by Cost Center	A-1 to A-6
Appendix B CUTE / CUSS Exhibits	B-1 to B-6
Appendix C Airport Traffic Report	C-1



APPENDIX A

Terminal Rental Calculations – Allocation of Expenses by Cost Center

ALLOCATION OF OPERATING AND DEBT SERVICE COSTS BY COST CENTER WORKSHEET Terminal Rental Rate Calculation Model Miami-Dade County Aviation Department Miami International Airport FY 2023-24

				1		Domestic	Outbound							Domestic	Outbound					
					International	Baggage	Baggage		Terminal	Total			International	Baggage	Baggage		Terminal	Total		
	Budgeted	Direct	G&A		Facilities	Claim	Makeup	Screening	Rent	Terminal	Non-Terminal		Facilities	Claim	Makeup	Screening	Rent	Terminal	Non-Terminal	Total
Division-Description	FY 2023-24	Expense	Expense	Transfers	Percentage	Percentage	Percentage	Percentage	Percentage	Percentage	Percentage	Total	Expense	Expense	Expense	Expense	Expense	Expenses	Expenses	Expenses
01-Executive	4,823,586		\$4,823,586		[A] 3.4%	[B] 0.2%	[C] 2.1%	[D] 3.6%	[E] 43.2%	[F=A+B+C+D+E] 52.4%	[G] 47.6%	[F+G] 100.0%	\$161,590	\$11,577	\$99,366	\$171,237	\$2,082,824	\$2,526,594	\$2,296,992	\$4,823,586
02-Legal	4,825,385		2,355,385		3.4%	0.2%	2.1%	3.6%	43.2%	52.4%	47.6%	100.0%	\$161,590 78,905	5,653	48,521	83,616	\$2,082,824	\$2,326,394	\$2,296,992	2.355.385
03-Administration	576.041		576,041		3.4%	0.2%	2.1%	3.6%	43.2%	52.4%	47.6%	100.0%	19,297	1,382	11,866	20,449	248,735	301.730	274.311	576.041
04-Accounting	5,162,355		5,162,355		3.4%	0.2%	2.1%	3.6%	43.2%	52.4%	47.6%	100.0%	172,939	12,390	106,345	183,264	2,229,105	2,704,042	2,458,313	5,162,355
05-Finance & Strategy	1,769,871		1,769,871		3.4%	0.2%	2.1%	3.6%	43.2%	52.4%	47.6%	100.0%	59,291	4,248	36,459	62,830	764,230	927,058	842,813	1,769,871
06-Human Resources	16,868,119		16,868,119		3.4%	0.2%	2.1%	3.6%	43.2%	52.4%	47.6%	100.0%	565,082	40,483	347,483	598,818	7,283,654	8,835,521	8,032,598	16,868,119
07-Real Estate Management & Development	4,782,807		4,782,807		3.4%	0.2%	2.1%	3.6%	43.2%	52.4%	47.6%	100.0%	160,224	11,479	98,526	169,790	2,065,216	2,505,234	2,277,573	4,782,807
08-Capital Finance	5,135,117		5,135,117		3.4%	0.2%	2.1%	3.6%	43.2%	52.4%	47.6%	100.0%	172,026	12,324	105,783	182,297	2,217,344	2,689,774	2,445,343	5,135,117
09-Police	49,484,904	49,484,904			0.0%	0.0%	0.0%	28.3%	50.6%	78.9%	21.1%	100.0%				14,024,812	25,016,005	39,040,817	10,444,087	49,484,904
10-Governmental Affairs	473,232		473,232		3.4%	0.2%	2.1%	3.6%	43.2%	52.4%	47.6%	100.0%	15,853	1,136	9,749	16,800	204,342	247,879	225,353	473,232
11-Fire & Rescue	39,513,286	39,513,286			0.0%	0.0%	0.0%	0.0%	21.2%	21.2%	78.8%	100.0%	24,382	1,747			8,394,115	8,394,115	31,119,171	39,513,286
12-Fine Arts & Cultural Affairs 13-Contracts Administration	727,822		727,822		3.4% 3.4%	0.2% 0.2%	2.1%	3.6% 3.6%	43.2% 43.2%	52.4% 52.4%	47.6% 47.6%	100.0% 100.0%	24,382	1,747	14,993	25,838	314,274	381,233	346,589	727,822
14-Maintenance	163,131,363	163,131,363			6.0%	0.2%	4.9%	5.0% 0.0%	43.2%	48.8%	47.0%	100.0%	9,770,455	837,137	8,029,025		60,997,080	79,633,696	83,497,667	163,131,363
14-Maintenance 15-Facilities	3,796,140	105,151,305	3,796,140		0.0%	0.5%	4.9%	0.0%	0.0%	48.8%	100.0%	100.0%	9,770,435	037,137	6,029,025		00,997,080	79,035,090	3,796,140	3,796,140
15-Facilities Design	5,196,374	5,196,374	5,196,374		0.0%	0.0%	0.0%	0.0%	0.0%	0.0%	100.0%	100.0%		_					5,196,374	5,196,374
16-Customer Initiatives	1,315,210	-,,-,-,-	1,315,210		3.4%	0.2%	2.1%	3.6%	43.2%	52.4%	47.6%	100.0%	44,060	3,157	27,093	46,690	567,908	688,907	626,303	1,315,210
17-Aviation Planning, Land Use & Grants	5,305,777		5,305,777		3.4%	0.2%	2.1%	3.6%	43.2%	52.4%	47.6%	100.0%	177,744	12,734	109,299	188,355	2,291,035	2,779,166	2,526,611	5,305,777
19-Program Controls	3,842,820		3,842,820		0.0%	0.0%	0.0%	0.0%	70.0%	70.0%	30.0%	100.0%	·				2,689,974	2,689,974	1,152,846	3,842,820
22-Information Systems - Administration	45,218,855		45,218,855		1.9%	0.3%	0.3%	0.0%	47.7%	50.1%	49.9%	100.0%	864,900	114,064	114,064		21,576,804	22,669,833	22,549,022	45,218,855
24-Business Retention & Development	762,138		762,138		3.4%	0.2%	2.1%	3.6%	43.2%	52.4%	47.6%	100.0%	25,532	1,829	15,700	27,056	329,091	399,208	362,930	762,138
25-Airside Operations	13,994,007	13,994,007			0.0%	0.0%	0.0%	0.0%	37.5%	37.5%	62.5%	100.0%					5,247,976	5,247,976	8,746,031	13,994,007
26-Terminal Operations	16,978,271	16,978,271			15.2%	0.0%	0.0%	0.0%	84.8%	100.0%	0.0%	100.0%	2,588,822				14,389,449	16,978,271		16,978,271
27-Landside Operations	17,227,294	17,227,294			0.0%	0.0%	0.0%	0.0%	0.0%	0.0%	100.0%	100.0%		-				-	17,227,294	17,227,294
28-Cargo Development					0.0%	0.0%	0.0%	0.0%	0.0%	0.0%	100.0%	100.0%								
29-Digital Marketing 30-Non-Departmental O&M	1,034,384 45,982,000	45,982,000	1,034,384		3.4% 0.0%	0.2% 0.0%	2.1%	3.6% 0.0%	43.2% 76.4%	52.4% 76.4%	47.6% 23.6%	100.0% 100.0%	34,652	2,483	21,308	36,721	446,647 35,150,461	541,810 35,150,461	492,574 10,831,539	1,034,384 45,982,000
30-Non-Departmental G&A	45,982,000	45,982,000	25,464,174		3.4%	0.0%	2.1%	3.6%	43.2%	76.4% 52.4%	47.6%	100.0%	853,050	61,114	524,562	903,978	10,995,430	13,338,134	12,126,040	25,464,174
30-Non-Departmental Deposits	196,122,132		25,404,174	196,122,132	0.0%	0.0%	0.0%	0.0%	0.0%	0.0%	100.0%	100.0%	855,050	01,114	524,502	505,578	10,775,450	15,556,154	196,122,132	196,122,132
-Subordinate Debt Payment	19,381,484			19,381,484	0.0%	0.0%	0.0%	0.0%	50.0%	50.0%	50.0%	100.0%		_			9,690,742	9,690,742	9,690,742	19,381,484
30-Non-Departmental Debt Service	364,509,405	13,621,659	90,960,000	350,887,746	1.4%	0.5%	4.9%	0.3%	72.3%	79.3%	20.7%	100.0%	3,320,135	1,073,579	11,518,877	701,800	170,664,107	187,278,497	86,270,908	273,549,405
31-Management Agreements	44,951,932	44,951,932			0.0%	0.0%	0.0%	0.0%	0.0%	0.0%	100.0%	100.0%							44,951,932	44,951,932
33-AVIATION DEVELOPMENT FUND					0.0%	0.0%	0.0%	0.0%	0.0%	0.0%	100.0%	100.0%								
34-Minority Affairs	2,035,307		2,035,307		3.4%	0.2%	2.1%	3.6%	43.2%	52.4%	47.6%	100.0%	68,183	4,885	41,927	72,253	878,846	1,066,094	969,213	2,035,307
38-Civil Environmental Engineering	9,489,729		9,489,729		0.0%	0.0%	0.0%	0.0%	0.0%	0.0%	100.0%	100.0%							9,489,729	9,489,729
40-Security & Safety	28,891,913		28,891,913		3.4%	0.2%	2.1%	3.6%	43.2%	52.4%	47.6%	100.0%	967,879	69,341	595,173	1,025,663	12,475,528	15,133,584	13,758,329	28,891,913
41-Transformation & Innovation	4,374,464		4,374,464		3.4%	0.2%	2.1%	3.6%	43.2%	52.4%	47.6%	100.0%	146,545	10,499	90,114	155,293	1,888,894	2,291,344	2,083,120	4,374,464
42-Communications	878,305		878,305		3.4%	0.2%	2.1%	3.6%	43.2%	52.4%	47.6%	100.0%	29,423	2,108	18,093	31,180	379,252	460,056	418,249	878,305
43-Aviation Business Planning					3.4% 3.4%	0.2% 0.2%	2.1% 2.1%	3.6% 3.6%	43.2% 43.2%	52.4%	47.6% 47.6%	100.0% 100.0%		6,587						2.744.423
44-Marketing 45-North Terminal Development	2,744,423		2,744,423		3.4%	0.2%	2.1%	3.6%	43.2%	52.4% 52.4%	47.6%	100.0%	91,938	6,587	56,535	97,427	1,185,042	1,437,529	1,306,894	2,744,423
47-Aviation Regulatory Compliance & Audit	1,939,038		1,939,038		3.4%	0.2%	2.1%	3.6%	43.2%	52.4%	47.6%	100.0%	64,958	4,654	39,944	68,836	837,277	1,015,668	923,370	1,939,038
50-Noise Abatement	908,317		908.317		0.0%	0.2%	0.0%	0.0%	43.2%	0.0%	100.0%	100.0%		4,034	59,944	00,030		1,010,008	923,370	908.317
51-Commodities Management	8,166,365		8,166,365		3.4%	0.2%	2.1%	3.6%	43.2%	52.4%	47.6%	100.0%	273,573	19,599	168,227	289,906	3,526,236	4,277,542	3,888,823	8,166,365
52-Protocol & International Affairs	1,383,460		1,383,460		3.4%	0.2%	2.1%	3.6%	43.2%	52.4%	47.6%	100.0%	46,346	3,320	28,499	49,113	597,378	724,656	658,804	1,383,460
55-Financial Planning & Performance Analysis					3.4%	0.2%	2.1%	3.6%	43.2%	52.4%	47.6%	100.0%								
56-Operations	1,134,100		1,134,100		3.4%	0.2%	2.1%	3.6%	43.2%	52.4%	47.6%	100.0%	37,992	2,722	23,362	40,261	489,704	594,042	540,058	1,134,100
57-Facilities Development	541,810		541,810		3.4%	0.2%	2.1%	3.6%	43.2%	52.4%	47.6%	100.0%	18,151	1,300	11,161	19,234	233,954	283,800	258,010	541,810
58-Facilities Management	2,330,718		2,330,718		3.4%	0.2%	2.1%	3.6%	43.2%	52.4%	47.6%	100.0%	78,079	5,594	48,013	82,740	1,006,404	1,220,830	1,109,888	2,330,718
59-Security					3.4%	0.2%	2.1%	3.6%	43.2%	52.4%	47.6%	100.0%								
60-Grants Management					3.4%	0.2%	2.1%	3.6%	43.2%	52.4%	47.6%	100.0%								
61-Strategic Planning	-				3.4% 3.4%	0.2%	2.1% 2.1%	3.6% 3.6%	43.2% 43.2%	52.4% 52.4%	47.6% 47.6%	100.0% 100.0%								
62-Security Operations Command Center 63-Cash Management	-				3.4%	0.2%	2.1%	3.6%	43.2%	52.4% 52.4%	47.6%	100.0%						-		
64-Airport Concession & Business Development	4,103,022		4,103,022		3.4%	0.2%	2.1%	3.6%	43.2%	52.4%	47.6%	100.0%	137,451	9,847	84,522	145,657	1,771,685	2,149,163	1,953,859	4,103,022
65-Communications, Hospitality & Transportation	1,693,459		1.693.459		3.4%	0.2%	2.1%	3.6%	43.2%	52.4%	47.6%	100.0%	56,731	4,064	34,885	60,118	731,236	887.034	806.425	1,693,459
67-Cargo Infrastructure Development	605,776	605,776	-,,127		0.0%	0.0%	0.0%	0.0%	0.0%	0.0%	100.0%	100.0%							605,776	605,776
37-General Aviation Airports	3,997,458	3,997,458			0.0%	0.0%	0.0%	0.0%	0.0%	0.0%	100.0%	100.0%							3,997,458	3,997,458
BUDGET EXPENSE AMOUNTS	\$1,181,103,949	\$414,684,324	\$296,184,637		1.9%	0.2%	2.1%	1.8%	37.9%	43.9%	56.1%	100.0%	\$21,126,187	\$2,353,033	\$22,479,477	\$19,582,032	\$412,875,036	\$478,415,765	\$611,728,184	\$1,090,143,949
			\$1,277,260,323																	
Incremental Debt Service Coverage	\$1,308,118				1.4%	0.5%	4.9%	0.3%	72.3%	79.3%	20.7%	100.0%	\$18,390	\$5,947	\$63,804	\$3,824	\$945,316	\$1,037,280	\$270,838	\$1,308,118



Terminal Rental Rate Calculation Model Miami-Dade County Aviation Department Miami International Airport FY 2023-24

					International	Domestic Baggage	Outbound Baggage		Terminal	Total			International	Domestic Baggage	Outbound Baggage		Terminal	Total		
	Budgeted	Direct	G&A		Facilities	Claim	Makeup	Screening	Rent	Terminal	Non-Terminal		Facilities	Claim	Makeup	Screening	Rent	Terminal	Non-Terminal	Total
Division-Description	FY 2023-24	Expense	Expense	Transfers	Percentage	Percentage	Percentage	Percentage	Percentage	Percentage	Percentage	Total	Expense	Expense	Expense	Expense	Expense	Expenses	Expenses	Expenses
ALLOCATION OF O&M BY DIVISIONS			-												-	-	-			
					1						1 1		1							í –
ALLOCATION OF POLICE O&M																				í –
Administration	\$0				0.0%	0.0%	0.0%	0.0%	78.9%	78.9%	21.1%	100.0%								
Uniform Patrol	46,749,374				0.0%	0.0%	0.0%	30.0%	50.0%	80.0%	20.0%	100.0%				14,024,812	23,374,687	37,399,499	9,349,875	46,749,374
General Investigation Unit	2,735,530				0.0%	0.0%	0.0%	0.0%	60.0%	60.0%	40.0%	100.0%					1,641,318	1,641,318	1,094,212	2,735,530
09-TOTAL POLICE O&M	\$49,484,904	\$49,484,904			0.0%	0.0%	0.0%	28.3%	50.6%	78.9%	21.1%	100.0%	0	0	0	\$14,024,812	\$25,016,005	\$39,040,817	\$10,444,087	\$49,484,904
ALLOCATION OF FIRE-RESCUE O&M																				í
Administration	\$1,068,245				0.0%	0.0%	0.0%	0.0%	21.2%	21.2%	78.8%	100.0%					226,936	226,936	841,309	1,068,245
Rescue	36,054,188				0.0%	0.0%	0.0%	0.0%	20.0%	20.0%	80.0%	100.0%					7,210,838	7,210,838	28,843,350	36,054,188
Inspection					0.0%	0.0%	0.0%	0.0%	40.0%	40.0%	60.0%	100.0%								
Fire-fighters	-				0.0%	0.0%	0.0%	0.0%	10.0%	10.0%	90.0%	100.0%								i
Fire Technician	2,390,853				0.0%	0.0%	0.0%	0.0%	40.0%	40.0%	60.0%	100.0%					956,341	956,341	1,434,512	2,390,853
11-TOTAL FIRE-RESCUE O&M	\$39,513,286	\$39,513,286			0.0%	0.0%	0.0%	0.0%	21.2%	21.2%	78.8%	100.0%	. 0	0	0	0	\$8,394,115	\$8,394,115	\$31,119,171	\$39,513,286
ALLOCATION OF MAINTENANCE O&M																				í –
Administration					0.0%	0.0%	0.0%	0.0%	48.8%	48.8%	51.2%	100.0%								(
Service Station	1,732,522				0.0%	0.0%	0.0%	0.0%	60.0%	60.0%	40.0%	100.0%					1,039,513	1,039,513	693,009	1,732,522
Fleet Management	3,108,469				0.0%	0.0%	0.0%	0.0%	60.0%	60.0%	40.0%	100.0%					1,865,081	1,865,081	1,243,388	3,108,469
Warehouse					0.0%	0.0%	0.0%	0.0%	60.0%	60.0%	40.0%	100.0%								(I
General Building Repair & OCI Projects	4,217,480				0.0%	0.0%	0.0%	0.0%	0.0%	0.0%	100.0%	100.0%							4,217,480	4,217,480
Manager - Facilities Maintenance					0.0%	0.0%	0.0%	0.0%	100.0%	100.0%	0.0%	100.0%								(I
Airport Fire Supression Technicians	5,000,610				0.0%	0.0%	0.0%	0.0%	60.0%	60.0%	40.0%	100.0%					3,000,366	3,000,366	2,000,244	5,000,610
A/C Control					0.0%	0.0%	0.0%	0.0%	100.0%	100.0%	0.0%	100.0%								(I
Generators	2,137,908				0.0%	0.0%	0.0%	0.0%	30.0%	30.0%	70.0%	100.0%					641,372	641,372	1,496,536	2,137,908
Tamiami Airport Maintenance	1,172,919				0.0%	0.0%	0.0%	0.0%	0.0%	0.0%	100.0%	100.0%							1,172,919	1,172,919
Opa-Locka Airport Maintenance	765,122				0.0%	0.0%	0.0%	0.0%	0.0%	0.0%	100.0%	100.0%							765,122	765,122
Security Infrastructure					0.0%	0.0%	0.0%	0.0%	60.0%	60.0%	40.0%	100.0%								()
Planning & Programming					0.0%	0.0%	0.0%	0.0%	100.0%	100.0%	0.0%	100.0%								()
Facilities Initiation					0.0%	0.0%	0.0%	0.0%	100.0%	100.0%	0.0%	100.0%								()
Plumbing Shop	2,991,019				0.0%	0.0%	0.0%	0.0%	68.0%	68.0%	32.0%	100.0%					2,033,893	2,033,893	957,126	2,991,019
Electrical Shop - Facilities Maintenance	5,276,005				0.0%	0.0%	0.0%	0.0%	90.0%	90.0%	10.0%	100.0%					4,748,405	4,748,405	527,601	5,276,006
Air Conditioning - Facilites Maintenance	8,117,510				0.0%	0.0%	0.0%	0.0%	90.0%	90.0%	10.0%	100.0%					7,305,759	7,305,759	811,751	8,117,510
Mechanical Conveyors	105,720				20.0%	40.0%	20.0%	0.0%	20.0%	100.0%	0.0%	100.0%	21,144	42,288	21,144		21,144	105,720		105,720
Loading Bridges	6,240,096				0.0%	0.0%	0.0%	0.0%	0.0%	0.0%	100.0%	100.0%							6,240,096	6,240,096
Mechanical Maintenance	794,461		1		0.0%	0.0%	0.0%	0.0%	60.0%	60.0%	40.0%	100.0%					476,677	476,677	317,784	794,461
Terminal A/C Shop	1,904,818		1		0.0%	0.0%	0.0%	0.0%	100.0%	100.0%	0.0%	100.0%					1,904,818	1,904,818		1,904,818
Painting					0.0%	0.0%	0.0%	0.0%	60.0%	60.0%	40.0%	100.0%								
Term. Maint. & Term. Gen. Bldg. Repair	5,201,823				0.0%	0.0%	0.0%	0.0%	100.0%	100.0%	0.0%	100.0%					5,201,823	5,201,823		5,201,823
Carpenter Shop	754,901		1		0.0%	0.0%	0.0%	0.0%	90.0%	90.0%	10.0%	100.0%					679,411	679,411	75,490	754,901
Striping	2,287,363				0.0%	0.0%	0.0%	0.0%	0.0%	0.0%	100.0%	100.0%							2,287,363	2,287,363



Terminal Rental Rate Calculation Model Miami-Dade County Aviation Department Miami International Airport FY 2023-24

				1	1 1	Domestic	Outbound	1			I I I			Domestic	Outbound	1	1	1		·
					International	Baggage	Baggage		Terminal	Total			International	Baggage	Baggage		Terminal	Total		1
	Budgeted	Direct	G&A		Facilities	Claim	Makeup	Screening	Rent	Terminal	Non-Terminal		Facilities	Claim	Makeup	Screening	Rent	Terminal	Non-Terminal	Total
Division-Description	FY 2023-24	Expense	Expense	Transfers	Percentage	Percentage	Percentage	Percentage	Percentage	Percentage	Percentage	Total	Expense	Expense	Expense	Expense	Expense	Expenses	Expenses	Expenses
Terminal Plumbing	1,174,863	Expense	Expense	Transiers	0.0%	0.0%	0.0%	0.0%	80.0%	80.0%	20.0%	100.0%	Expense	Expense	Expense	Expense	939,890	939,890	234,973	1,174,863
Security - Bldg, Mgmt. & Controls	1,174,005				0.0%	0.0%	0.0%	0.0%	95.0%	95.0%	5.0%	100.0%					757,670	757,870	254,775	1,174,00.
Video Services	-				0.0%	0.0%	0.0%	0.0%	95.0%	95.0%	5.0%	100.0%				-	-		-	
Locksmith Shop	758,639				0.0%	0.0%	0.0%	0.0%	60.0%	60.0%	40.0%	100.0%					455,183	455,183	303,456	758,639
Roofing	/30,039				0.0%	0.0%	0.0%	0.0%	60.0%	60.0%	40.0%	100.0%					455,185	455,165	505,450	/ 38,035
	6,147,815				0.0%	0.0%	0.0%	0.0%	0.0%	0.0%	100.0%	100.0%							6.147.815	6.147.815
Landscape - General Airfield Lighting					0.0%	0.0%	0.0%	0.0%	0.0%	0.0%	100.0%	100.0%							1,431,594	1.431.594
	1,431,594																			
Public Works	2,231,087				0.0%	0.0%	0.0%	0.0%	2.0%	2.0%	98.0%	100.0%					44,622	44,622	2,186,465	2,231,08
Waste Transfer Facility	5,600,733				0.0%	0.0%	0.0%	0.0%	100.0%	100.0%	0.0%	100.0%					5,600,733	5,600,733		5,600,73
Canal Maintenance	32,955				0.0%	0.0%	0.0%	0.0%	0.0%	0.0%	100.0%	100.0%							32,955	32,955
Quality Assurance	974,624				0.0%	0.0%	0.0%	0.0%	100.0%	100.0%	0.0%	100.0%					974,624	974,624		974,624
Safety & Customer Serv.					0.0%	0.0%	0.0%	0.0%	100.0%	100.0%	0.0%	100.0%								
Terminal-Wide Security					0.0%	0.0%	0.0%	0.0%	100.0%	100.0%		100.0%								
Cargo Area (West Cargo)	2,061,184				0.0%	0.0%	0.0%	0.0%	0.0%	0.0%	100.0%	100.0%							2,061,184	2,061,184
Lift Stations & FM Plumbing	2,121,882				0.0%	0.0%	0.0%	0.0%	0.0%	0.0%	100.0%	100.0%							2,121,882	2,121,882
Maintenance Construction Team	1,805,375				0.0%	0.0%	0.0%	0.0%	0.0%	0.0%	100.0%	100.0%							1,805,375	1,805,375
Engineering Design & Commissioning	6,317,543				0.0%	0.0%	0.0%	0.0%	0.0%	0.0%	100.0%	100.0%							6,317,543	6,317,543
Systems Contract Management	8,556,141				0.0%	0.0%	0.0%	0.0%	50.0%	50.0%	50.0%	100.0%					4,278,071	4,278,071	4,278,071	8,556,142
Special Projects					0.0%	0.0%	0.0%	0.0%	90.0%	90.0%	10.0%	100.0%								ı -
Interiors	4,526,928				0.0%	0.0%	0.0%	0.0%	74.0%	74.0%	26.0%	100.0%					3,349,927	3,349,927	1,177,001	4,526,928
Signage Design	2,897,199				0.0%	0.0%	0.0%	0.0%	60.0%	60.0%	40.0%	100.0%					1,738,319	1,738,319	1,158,880	2,897,199
Technical Support	3,029,226				0.0%	0.0%	0.0%	0.0%	85.0%	85.0%	15.0%	100.0%					2,574,842	2,574,842	454,384	3,029,220
Contracts - Terminal Maintenance	861				0.0%	0.0%	0.0%	0.0%	100.0%	100.0%	0.0%	100.0%					861	861		86
APM - Airport People Mover (E-Satellite TRAIN-MOU)	1,638,625				50.0%	0.0%	0.0%	0.0%	50.0%	100.0%	0.0%	100.0%	819,313				819,313	1.638.626		1.638.620
Relamping	868,778				0.0%	0.0%	0.0%	0.0%	0.0%	0.0%	100.0%	100.0%							868,778	868,778
Janitorial Contract - Zone 1 (Unicco)					0.0%	0.0%	0.0%	0.0%	95.0%	95.0%	5.0%	100.0%								
Janitorial Contract - Zone 2					0.0%	0.0%	0.0%	0.0%	95.0%	95.0%	5.0%	100.0%								
Janitorial Contract - Zone 3 (N&K)	2,732,729				0.0%	0.0%	0.0%	0.0%	0.0%	0.0%	100.0%	100.0%							2,732,729	2,732,729
Janitorial Contract - Zone 3 (Neck)	3,236,572				0.0%	0.0%	0.0%	0.0%	0.0%	0.0%	100.0%	100.0%							3.236.572	3.236.572
OUTSIDE CONTRACTS	53,177,264				16.8%	1.5%	15.1%	0.0%	21.3%	54.6%	45.4%	100.0%	8,929,998	794,849	8,007,881		11.302.434	29.035.162	24,142,103	53,177,265
14-TOTAL MAINTENANCE O&M	\$103,984,798	\$103,984,798			6.0%	0.5%	4.9%		37.4%	48.8%	51.2%	100.0%	\$9,770,455	\$837,137	\$8.029.025	50		\$79.633.698	\$83,497,669	
ALLOCATION OF INFORMATION SYSTEMS	3103,704,770	\$103,764,776			0.076	0.376	4.9 /6	0.076	37.476	40.0 /0	31.276	100.076	\$7,770,433	3037,137	\$6,029,025		300,337,081	3/9,033,098	303,497,009	\$105,151,50
Administration	\$28,785,349				0.0%	0.0%	0.0%	0.0%	50.1%	50.1%	49.9%	100.0%					14,431,127	14,431,127	14,354,222	28,785,349
Telephone	8,111,514				0.0%	0.0%	0.0%	0.0%	67.0%	67.0%	33.0%	100.0%					5,434,714	5,434,714	2,676,800	8,111,514
CUTE, CUSS SITA Contract	5,289,872				0.0%	0.0%					100.0%						5,454,/14	5,454,/14	5,289,872	5,289,872
							0.0%	0.0%	0.0%	0.0%		100.0%							5,289,872	
CBP Kiosks	750,836				100.0%	0.0%	0.0%	0.0%	0.0%	100.0%	0.0%	100.0%	750,836					750,836		750,830
AOIS, NSS and Other O/S Contracts	2,281,284				5.0%	5.0%	5.0%	0.0%	75.0%	90.0%	10.0%	100.0%	114,064	114,064	114,064		1,710,963	2,053,155	228,128	2,281,283
Security Infrastructure	0				0.0%	0.0%	0.0%	0.0%	90.0%	90.0%	10.0%	100.0%								-
22-TOTAL INFORMATION SYSTEMS 0&M	\$45,218,855	\$45,218,855			1.9%	0.3%	0.3%	0.0%	47.7%	50.1%	49.9%	100.0%	\$864,900	\$114,064	\$114,064	\$0	\$21,576,804	\$22,669,832	\$22,549,022	\$45,218,85
ALLOCATION OF AIRSIDE OPS O&M																				
Administration	\$1,133,226				0.0%	0.0%	0.0%	0.0%	37.5%	37.5%		100.0%					424,978	424,978	708,248	1,133,22
Ramp Control	4,558,249				0.0%	0.0%	0.0%	0.0%	0.0%	0.0%		100.0%							4,558,249	4,558,24
Access Control	3,144,198				0.0%	0.0%	0.0%	0.0%	0.0%	0.0%	100.0%	100.0%							3,144,198	3,144,19
Gate Assignment	4,621,783				0.0%	0.0%	0.0%	0.0%	100.0%	100.0%	0.0%	100.0%					4,621,783	4,621,783		4,621,783
Noise Control					0.0%	0.0%	0.0%	0.0%	0.0%	0.0%	100.0%	100.0%								-
25-TOTAL AIRSIDE OPS O&M	\$13,457,456	\$13,457,456			0.0%	0.0%	0.0%	0.0%	37.5%	37.5%	62.5%	100.0%	\$0	\$0	\$0	\$0	\$5,046,761	\$5,046,761	\$8,410,695	\$13,457,45



Terminal Rental Rate Calculation Model Miami-Dade County Aviation Department

Miami International Airport FY 2023-24

						Domestic	Outbound							Domestic	Outbound					
					International	Baggage	Baggage		Terminal	Total			International	Baggage	Baggage		Terminal	Total		
	Budgeted	Direct	G&A		Facilities	Claim	Makeup	Screening	Rent	Terminal	Non-Terminal		Facilities	Claim	Makeup	Screening	Rent	Terminal	Non-Terminal	Total
Division-Description	FY 2023-24	Expense	Expense	Transfers	Percentage	Percentage	Percentage	Percentage	Percentage	Percentage	Percentage	Total	Expense	Expense	Expense	Expense	Expense	Expenses	Expenses	Expenses
ALLOCATION OF TERMINAL OPS O&M																				
Administration	\$1,852,417				0.0%	0.0%	0.0%	0.0%	100.0%	100.0%	0.0%	100.0%					1,852,417	1,852,417		1,852,417
Domestic Operations	4,080,396				0.0%	0.0%	0.0%	0.0%	100.0%	100.0%	0.0%	100.0%					4,080,396	4,080,396		4,080,396
International Operations	4,314,704				60.0%	0.0%	0.0%	0.0%	40.0%	100.0%	0.0%	100.0%	2,588,822				1,725,882	4,314,704		4,314,704
Tour & Charter Operations					0.0%	0.0%	0.0%	0.0%	100.0%	100.0%	0.0%	100.0%								
Contract Services	3,427,199				0.0%	0.0%	0.0%	0.0%	100.0%	100.0%	0.0%	100.0%					3,427,199	3,427,199		3,427,199
Passenger & Visitor services	3,303,555				0.0%	0.0%	0.0%	0.0%	100.0%	100.0%	0.0%	100.0%					3,303,555	3,303,555		3,303,555
26-TOTAL TERMINAL OPS O&M	\$16,978,271	\$16,978,271			15.2%	0.0%	0.0%	0.0%	84.8%	100.0%	0.0%	100.0%	\$2,588,822	\$0	\$0	\$0	\$14,389,449	\$16,978,271	\$0	\$16,978,271
ALLOCATION OF LANDSIDE OPS O&M																				
Administration	\$1,610,293								0.0%	0.0%		100.0%							1,610,293	1,610,293
Ramp & Garage Control	15,193,684				0.0%	0.0%	0.0%	0.0%	0.0%	0.0%	100.0%	100.0%							15,193,684	15,193,684
Towing					0.0%	0.0%	0.0%	0.0%	0.0%	0.0%	100.0%	100.0%								
Taxi					0.0%	0.0%	0.0%	0.0%	0.0%	0.0%	100.0%	100.0%								
Identification					0.0%	0.0%	0.0%	0.0%	0.0%	0.0%	100.0%	100.0%								
Contract Services					0.0%	0.0%	0.0%	0.0%	0.0%	0.0%	100.0%	100.0%								
Control Function	298,538				0.0%	0.0%	0.0%	0.0%	0.0%	0.0%	100.0%	100.0%							298,538	298,538
Employee Parking Operations	124,779				0.0%	0.0%	0.0%	0.0%	0.0%	0.0%	100.0%	100.0%							124,779	124,779
27-TOTAL LANDSIDE OPS O&M	\$17,227,294	\$17,227,294			0.0%	0.0%	0.0%	0.0%	0.0%	0.0%	100.0%	100.0%	\$0	\$0	\$0	\$0	\$0	\$0	\$17,227,294	\$17,227,294
ALLOCATION OF NON-DEPT O&M																				
Telephone	\$950,000				0.0%	0.0%	0.0%	0.0%	67.0%	67.0%	33.0%	100.0%					636,500	636,500	313,500	950,000
Electrical Service	29,900,000				0.0%	0.0%	0.0%	0.0%	75.0%	75.0%	25.0%	100.0%					22,425,000	22,425,000	7,474,999	29,899,999
Natural Gas Service	32,000			1	0.0%	0.0%	0.0%	0.0%	28.0%	28.0%	72.0%	100.0%					8,960	8,960	23,040	32,000
Water & Sewer Service	15,100,000				0.0%	0.0%	0.0%	0.0%	80.0%	80.0%	20.0%	100.0%					12,080,000	12,080,000	3,020,000	15,100,000
MDAD Lease Payments	0				0.0%	0.0%	0.0%	0.0%	0.0%	0.0%	100.0%	100.0%								
30-TOTAL NON-DEPARTMENTAL O&M	\$45,982,000				0.0%	0.0%	0.0%	0.0%	76.4%	76.4%	23.6%	100.0%	\$0	\$0	\$0	\$0	\$35,150,460	\$35,150,460	\$10,831,539	\$45,981,999



Terminal Rental Rate Calculation Model Miami-Dade County Aviation Department Miami International Airport

FY 2023-24

						Domestic	Outbound							Domestic	Outbound					
					International	Baggage	Baggage		Terminal	Total			International	Baggage	Baggage		Terminal	Total		
	Budgeted	Direct	G&A		Facilities	Claim	Makeup	Screening	Rent	Terminal	Non-Terminal		Facilities	Claim	Makeup	Screening	Rent	Terminal	Non-Terminal	Total
Division-Description	FY 2023-24	Expense	Expense	Transfers	Percentage	Percentage	Percentage	Percentage	Percentage	Percentage	Percentage	Total	Expense	Expense	Expense	Expense	Expense	Expenses	Expenses	Expenses
ALLOCATION OF MGMT AGREEMENTS																				
Sky Caps / Porter	-				100.0%	0.0%	0.0%	0.0%	0.0%	100.0%	0.0%	100.0%								
Smarte Carte FIS					100.0%	0.0%	0.0%	0.0%	0.0%	100.0%	0.0%	100.0%								
Unicco/Vista/N&K Janitorial					0.0%	0.0%	0.0%	0.0%	92.1%	92.1%		100.0%								
Other Management Contracts	44,951,932				0.0%	0.0%	0.0%	0.0%	0.0%	0.0%	100.0%	100.0%							44,951,932	44,951,932
31-TOTAL MGMT AGREEMENTS	\$44,951,932	\$44,951,932			0.0%	0.0%	0.0%	0.0%	0.0%	0.0%	100.0%	100.0%	\$0	\$0	\$0	\$0) S	\$0	\$44,951,932	\$44,951,93
ALLOCATION OF G/A AIRPORT O&M	\$3,997,458	\$3,997,458											50	50	\$0	5		50	\$3,997,458	\$3,997,45
ALLOCATION OF G/A AIRFORT 0&M	\$3,397,430	33,777,430											30	30	30	30	3	30	33,777,438	33,357,43
TOTAL DIRECT O&M	\$380,796,254												\$13,224,177	\$951,201	\$8,143,089	\$14.024.812	\$170,570,67	\$ \$206,913,954	\$233,028,867	\$439,942,82
													, ,					, . , .	, ,	
ALLOCATION OF MAINT. O&M BY SUBDIVISIONS																				
ALLOCATION OF CONTRACT SERVICES																				
Outside Maintenance-Motor Vehicles	-				0.0%	0.0%	0.0%	0.0%	0.0%	0.0%	100.0%	100.0%								
Pest Control	-				0.0%	0.0%	0.0%	0.0%	80.0%	80.0%		100.0%								
Other Outside Maintenance	-				0.0%	0.0%	0.0%	0.0%	0.0%	0.0%	100.0%	100.0%								
Consulting Engineering and A&E Services	-				0.0%	0.0%	0.0%	0.0%	0.0%	0.0%	100.0%	100.0%								
Laboratory Services	-				0.0%	0.0%	0.0%	0.0%	100.0%	100.0%		100.0%								
Water Treatment Service					0.0%	0.0%	0.0%	0.0%	100.0%	100.0%	0.0%	100.0%								
Train - CC E Satellite - Other Outside Maintenance	2,174,888				50.0%	0.0%	0.0%	0.0%	50.0%	100.0%	0.0%	100.0%	1,087,444				1,087,444	2,174,888		2,174,888
Train - Concourse D	10,136,621				50.0%	0.0%	0.0%	0.0%	50.0%	100.0%		100.0%	5,068,311				5,068,311	10,136,622		10,136,622
Train - Rental Car Facility	6,302,334				0.0%	0.0%	0.0%	0.0%	0.0%	0.0%	100.0%	100.0%							6,302,334	6,302,334
JBT BHS Contract S&C Terminal	11,096,973				25.0%	5.0%	70.0%	0.0%	0.0%	100.0%	0.0%	100.0%	2,774,243	554,849	7,767,881			11,096,973		11,096,973
Reimbursements for Outside Contract - L Services					0.0%	0.0%	0.0%	0.0%	100.0%	100.0%	0.0%	100.0%								
Other Outside Contractual Services - Terminal Maintenance	480,000				0.0%	50.0%	50.0%	0.0%	0.0%	100.0%	0.0%	100.0%		240,000	240,000			480,000		480,000
Outside Maintenance-Terminal Elevator (Schindler)	2,327,077				0.0%	0.0%	0.0%	0.0%	90.0%	90.0%	10.0%	100.0%					2,094,369	2,094,369	232,708	2,327,077
Outside Maintenance-Terminal Elevator (Otis)	377,050				0.0%	0.0%	0.0%	0.0%	3.0%	3.0%	97.0%	100.0%					11,311	11,311	365,738	377,049
Outside Maintenance-Terminal Elevator (Thyssen)	594,642				0.0%	0.0%	0.0%	0.0%	30.0%	30.0%	70.0%	100.0%					178,393	178,393	416,249	594,642
Outside Maintenance-Terminal Elevator (Schindler #E10230)	13,311,344				0.0%	0.0%	0.0%	0.0%	0.0%	0.0%	100.0%	100.0%							13,311,344	13,311,344
Outside Maintenance-Terminal Elevator (Schindler #EVN0000037)	3,273,711				0.0%	0.0%	0.0%	0.0%	0.0%	0.0%	100.0%	100.0%							3,273,711	3,273,711
Building Maintenance					0.0%	0.0%	0.0%	0.0%	50.0%	50.0%	50.0%	100.0%								
Painting					0.0%	0.0%	0.0%	0.0%	50.0%	50.0%	50.0%	100.0%								
Baggage (other outside contractual)					0.0%	100.0%	0.0%	0.0%	0.0%	100.0%	0.0%	100.0%								
Plumbing					0.0%	0.0%	0.0%	0.0%	50.0%	50.0%	50.0%	100.0%								
Electrical	-				0.0%	0.0%	0.0%	0.0%	50.0%	50.0%	50.0%	100.0%								
Air Conditioning					0.0%	0.0%	0.0%	0.0%	45.0%	45.0%	55.0%	100.0%								
Contract Asst-Canal MA					0.0%	0.0%	0.0%	0.0%	0.0%	0.0%	100.0%	100.0%								
Building Exterior					0.0%	0.0%	0.0%	0.0%	60.0%	60.0%	40.0%	100.0%								
DoorsAutomatic	2,631,025				0.0%	0.0%	0.0%	0.0%	95.0%	95.0%	5.0%	100.0%					2,499,474	2,499,474	131,551	2,631,025
Electrical					0.0%	0.0%	0.0%	0.0%	0.0%	0.0%	100.0%	100.0%								
Cont Asst Non-Assum - Landscaping					0.0%	0.0%	0.0%	0.0%	0.0%	0.0%	100.0%	100.0%								
Gen Bldg Repr & Renov					0.0%	0.0%	0.0%	0.0%	50.0%	50.0%	50.0%	100.0%								-
DBED Compliance Fee (GSA-MOU Elev Srvc)	471,600				0.0%	0.0%	0.0%	0.0%	77.0%	77.0%	23.0%	100.0%					363,132	363,132	108,468	471,600
TOTAL CONTRACT SERVICES	\$53,177,264				16.8%	1.5%	15.1%	0.0%	21.3%	54.6%	45.4%	100.0%	\$8,929,998	\$794,849	\$8,007,881	\$0	\$11,302,43	\$29,035,162	\$24,142,103	\$53,177,26



ALLOCATION OF OPERATING AND DEBT SERVICE COSTS BY COST CENTER WORKSHEET Terminal Rental Rate Calculation Model Miami-Dade County Aviation Department Miami International Airport FY 2023-24

		Direct Current
	Direct Current	Expense
G&A ALLOCATION BASIS	Expenses	Allocation %
International Concourse	\$13,224,177	3.4%
Domestic Baggage Claim	951,201	0.2%
Outbound Baggage Makeup	8,143,089	2.1%
Screening	14,024,812	3.6%
Terminal Rent	170,570,675	43.2%
Total Terminal	\$206,913,954	52.4%
Non-Terminal	233,028,867	
Less Other Management Contracts	(44,951,932)	
Net Non-Terminal	\$188,076,935	47.6%
G&A Allocation Basis	\$394,990,889	100.0%

MANAGEMENT AGREEMENTS DETAIL	
HOTEL	\$10,344,517
AIRPORT PARKING	11,828,155
BAGGAGE STORAGE	
AIRPORT CLUBS	0
TOP OF THE PORT	0
ALLIED AVIATION FUELING	9,754,026
MIDFIELD FUELING	3,502,633
SHUTTLE	9,522,601
SUBTOTAL	\$44,951,932
JANITORIAL N&K, UNICCO, VISTA	
SMARTE CARTE FIS	0
QASI-BAGGAGE STORAGE	0
TOTAL	\$44,951,932



APPENDIX B

CUTE / CUSS Exhibit Reference FY 2023-24

Exhibit Name	Exhibit #
 Maintenance Costs Maintenance Cost Allocation Training Cost Allocation Telecom Charges 	1
 General Statistics Ticket Counter Hours Terminal Costs per Sq. Ft. (Class I, III & IV) Terminal Sq. Ft. (Class I, III & IV) 	2
Equipment Inventory by Location	3
CUSS (Common Use Self Service) Rates	4
CUTE Back-wall Display Rates	5



FY 2024 CUTE Maintenance Expense Allocation

	FY 2024				
Equipment Costs	Budget				
Core Room Hardware/Servers	\$0				
Maintenance costs					
<u>Contractors Expense</u>					
	FY 2024	Monthly			
	Budget	Expense			
SITA Contract	\$5,289,872	\$440,823			
Amadeus Inc. (Displays Only)2 components					
Warranty/Replacement	\$100,000	\$8,333			
0 & M	175,000	14,583			
Total	\$275,000	\$22,917			
Telecom Charges per port	\$144				
* · ·					
Allocation of Maintenance Expenses				1	
SITA Contract	%	0&M Units	O&M Expense		
Infrastructure	0.0%	oam onnts	SQM Expense \$0		Training Cost Allocation
Other	100.0%		40		O&M Units % Alloc. Cost Alloc
Gates	25.9%	557	1,372,361	Gates	557 27.2% \$48,353
Ticket Counters (includes BMU & rechk units)	69.4%	1,491	3,673,591	Tkt. Ctrs.	1,491 72.8% 129,433
VIP lounges (including Club America)	0.0%	0	0	VIP lounges	0 0.0% 0
Training	2.0%	43	177,785		2,048 100.0% \$177,785
Back Office (includes Operations)	0.0%	0	0		
CUSS	2.6%	56	137,975		
Total	100.0%	2,147	\$5,361,712]	
Amadeus Inc. Contract	Unit Value	%	O&M Units	0&M Expense	1
(Allocated to Common Use Displays only)				_	1
LCD Backwall Display Monitor	\$562	23.9%	401	\$41,806	
LED Dynamic Signage	1,405	59.8%	401	104,641	
Video Display Extenders	150	6.4%	401	11,168	
Digital Video Controller	234	9.9%	401	17,385	
Subtotal	\$2,350	100.0%		\$175,000]
Less: LED Dyn. Sign.*				(104,641))
Total				\$70,359]
* Costs recovered through Terminal cost center charges, not CUTE.					
Telecom Charges					

Telecom Charges			
			Charge per
Number of Required Ports	# of Ports	# of Locations	Location
Gates	1.0	226	\$32,544
Ticket Counters	1.0	388	55,872
Recheck Counters	1.0	13	1,872
CUSS Kiosks	1.0	56	8,064
Total		683	\$98,352



Exhibit 2 FY 2024 CUTE Maintenance Expense Allocation

Ticket Counter (TC) Hour Calculation		
		FY 2024
# of TC hours per day per unit	[a]	4.095
# of TC positions w/ BMU	[b]	388
# of TC positions w/o BMU	[c]	354
# of days per year	[d]	360
Ticket Counter Hours w/ BMU	[=a*b*d]	572,000
Ticket Counter Hours w/o BMU	[=a*c*d]	522,000

Terminal Cost per Square Foot (from ldg fee model)		
	FY 2023	FY 2024
Class I	\$89.80	\$89.80
Class III (for Training Room costs)	\$89.80	\$89.80
Class IV	\$44.90	\$44.90

Class I CUTE Terminal Space Wksht		
	FY 2023	FY 2024
Total Class I Space (from ldg fee model)	45,114	45,114
Less Exempt Carrier space:		
LATAM ticket counter space	(1,795) (1,321)
AA ticket counter space**	(13,128) (14,153)
UAL ticket counter space**	(909) (909)
LU ticket counter space**	0	0
DL ticket counter space**	(1,628) (1,628)
	27,654	27,103

** Reflects Class I ticket counter space noted on carriers's monthly invoice for this line item expense.

Class III CUTE Terminal Space Wksht		
	FY 2023	FY 2024
MDAD CUTE Training Room Sq Ft	800	800

Class IV CUTE Terminal Space Wksht		
<u>Central/North Terminal</u>	Carrousel	Square Ft
	41	0
	42	C
United Airlines - Carrousel #42	(42)	C
	43	C
	45	16,167
	46	5,666
	47	4,005
	Interline G	7,677
	Interline F	13,967
	50	2,795
	51	3,663
	52	4,053
	54	2,224
	60 & 62	6,419
Central/North Terminal - Subtotal	[66,636
South Terminal		
		9,724
Terminal J - Outbound Sort Piers		9,724
Terminal J - Outbound Sort Piers Terminal H - Outbound Sort Piers		37,068
Terminal H - Outbound Sort Piers	ſ	37,068
Terminal H - Outbound Sort Piers Concourse H - Charter Carrousel	ſ	37,068 3,684
Terminal H - Outbound Sort Piers Concourse H - Charter Carrousel South Terminal - Subtotal	Γ	37,068 3,684 50,476 (5,011
Terminal H - Outbound Sort Piers Concourse H - Charter Carrousel South Terminal - Subtotal Delta Airilnes - Sort Piers	[37,068 3,684 50,476

Source: MDAD Technical Support Division



Total Inventory CUTE – FY 2024 Projected Budget and Rates

	Equipment Location/Quantity													
				ьq			,	Ticket			CUTE			
				BMU				Counters	Infra-	Common	Back Office	Total		
	Ticket			(Includes	Club	VIP	Int'l	and Gates	structure	Use CUTE	(Includes	CUTE	CUSS	
Location	Counter	Recheck	Gates	Curbside)	America	Lounge	Baggage	Total	Training	Total	Operations)	Equipment	Units	
Equipment Device														
CPU	388	13	226	7				634	11	645		645	56	
Standard Keyboard	250	6	70	5				331		331		331		
Industrial Keyboard								-						
Monitor	380	12	202	8		-		602	11	613		613		
Boarding Pass Printer - ATB	326	11	70	1		-		408	9	417		417		
Bag Tag Printer - BTP	333	11	54	1				399	8	407		407		
Boarding Gate Reader - BGR			5					5	4	9		9		
Document Scanner - MSR						-		-						
Document Printer - DCP	33	2	55	2		-		92	2	94		94		
TOTAL	1,710	55	682	24	-	-	-	2,471	45	2,516		2,516	56	
# of O&M Units														Total
CPU	388	13	226	7				634	11	645		645	56	701
Standard Keyboard						-		-						-
Industrial Keyboard								-		-				
Monitor	380	12	202	8				602	11	613		613		613
Boarding Pass Printer - ATB	326	11	70	1		-		408	9	417		417		417
Bag Tag Printer - BTP	333	11	54	1		-		399	8	407		407		407
Boarding Gate Reader - BGR			5			-		5	4	9		9		9
Document Scanner - MSR						-		-				-		
1	1	1												
Document Printer - DCP							-		-					

Note: 0&M units are a subset of total inventory; they reflect the items maintained by the service contractor as part of its contract with MDAD. 1. Sources:

- Ticket Counters and Rechecks - Resource Manager MDAD Properties Inventory

- Gates, BMU, Club America, VIP, Int'l Baggage, Training - MDAD/SITA list

- Backoffice - MDAD IT Department



Miami International Airport FY 2024 CUSS Rates CUTE Rates – Effective October 2023

					Annual	Annual	Monthly
		Total	# of	Per Unit	Amortization	Per	Per
Pricing Category		Cost	Units	Expense	Cost (1)	Unit	Unit
						[a]	[a] ÷ 12
Capital CostsCUSS UNIT (Hardware/Software)							
In Ticket Counter	[b]	\$0	36	\$0.00	\$0.00	\$0.00	\$0.00
Stand Alone	[c]	\$0	26	\$0.00	\$0.00	\$0.00	\$0.00
Class I Terminal Rental Costs - Stand Alone (2)	[d]			\$538.80	n/a	\$538.80	\$44.90
Current Expense Allocation (O&M Costs) (3)	[e]	\$137,975	62	\$2,225.41	n/a	\$2,225.41	\$185.45
Telecom Port Charge						\$144.00	\$12.00
TOTAL COSTS - In Ticket Counter	[b+e]					\$2,225.41	\$197.45
TOTAL COSTS - Stand Alone	[c+d+e]					\$2,764.21	\$242.35

n/a = not applicable

(1) Amortization charge based upon useful life of 3 yrs @ 6%.

(2) Applies to Stand Alone units only. Each Stand Alone unit includes 6 square feet of Class I space mutiplied by the current Class I terminal rental rate. For FY2023 Class I terminal rental rate per square foot = **\$89.80**

(3) Current Expense amount is based on CUSS's allocation of the annual contract with SITA.



CUTE Backwall Display Charges FY 2024

Rackwall	Mavimum	Chargo	Calculation	
Dackwan	талтит	unarge	calculation	

Backwall Display O&M costs	\$110,564
Ticket Counter Hours	572,000
Backwall Hourly Rate	\$0.19
Hours per Day	12
Days per Month	30
Positions per Display	2
Monthly Max. Backwall Charge - (CUTE Position)	\$30.00
Annual Backwall Charge per <u>Position</u> (Monthly Max. x 12 mo.)	\$360.00
Annual Backwall Charge per <u>Display</u> (Monthly Max. x 2 x 12 mo.)	\$720.00



APPENDIX C

Miami International Airport Traffic Report Fiscal Year Ended September 30, 2023

				FISCAL YEAR	
INTERNATIONAL*	DEPLANED	ENPLANED	TOTAL	10/21 - 09/22	10/21 - 09/22
PASSENGERS	11,460,849	11,436,986	22,897,835	20,039,126	14.27
FREIGHT-TONS	1,330,185	886,945	2,217,130	2,261,916	-1.98
MAIL-TONS	3,895	3,621	7,516	5,595	34.33
TOTAL CARGO-TONS	1,334,080	890,566	2,224,646	2,267,511	-1.89
COMMERCIAL AIRCRAFT MVMT	103,990	102,515	206,505	191,438	7.87
LANDED WEIGHT (1,000 LBS)			23,645,239	21,865,186	8.14
ARRIVING PASSENGERS & CREW					
REQUIRING FEDERAL INSP.			11,451,434	9,933,645	15.28
SEATS	13,721,414	13,701,320	27,422,734	24,764,539	10.73

DOMESTIC **	DEPLANED	ENPLANED	TOTAL	FISCAL YEAR 10/21 - 09/22	% CHG OVR 10/21 - 09/22
PASSENGERS	14,350,885	14,314,324	28,665,209	29,694,216	-3.47
FREIGHT-TONS	326,940	200,327	527,267	515,092	2.36
MAIL-TONS	10,706	8,361	19,067	24,537	-22.29
TOTAL CARGO-TONS	337,646	208,688	546,335	539,629	1.24
COMMERCIAL AIRCRAFT MVMT	122,547	124,015	246,562	265,716	-7.21
LANDED WEIGHT (1,000 LBS)			18,576,212	20,029,017	-7.25
SEATS	16,147,512	16,172,518	32,320,030	34,471,760	-6.24

			FISCAL YEAR	% CHG OVR
DEPLANED	ENPLANED	TOTAL	10/21 - 09/22	10/21 - 09/22
25,811,734	25,751,310	51,563,044	49,733,342	3.68
1,657,125	1,087,272	2,744,398	2,777,008	-1.17
14,601	11,982	26,583	30,132	-11.78
1,671,726	1,099,254	2,770,981	2,807,140	-1.29
226,537	226,530	453,067	457,154	-0.89
		42,221,451	41,894,203	0.78
29,868,926	29,873,838	59,742,764	59,236,299	0.85
	25,811,734 1,657,125 14,601 1,671,726 226,537	25,811,734 25,751,310 1,657,125 1,087,272 14,601 11,982 1,671,726 1,099,254 226,537 226,530	25,811,734 25,751,310 51,563,044 1,657,125 1,087,272 2,744,398 14,601 11,982 26,583 1,671,726 1,099,254 2,770,981 226,537 226,530 453,067 42,221,451	25,811,734 25,751,310 51,563,044 49,733,342 1,657,125 1,087,272 2,744,398 2,777,008 14,601 11,982 26,583 30,132 1,671,726 1,099,254 2,770,981 2,807,140 226,537 226,530 453,067 457,154 42,221,451 41,894,203

AIRCRAFT OPERATIONS (LANDINGS PLUS TAKEOFFS) FAA TOWER DATA

AIR CARRIER	414,531	
AIR TAXI	26,567	
GENERAL AVIATION	13,809	FISCAL YEAR % CHG OVR
MILITARY	454	10/21 - 09/22 10/21 - 09/22
TOTAL	455,361	459,270 -0.85

FREIGHT = FREIGHT PLUS EXPRESS. TOTAL CARGO = FREIGHT PLUS MAIL *TO AND FROM POINTS OUTSIDE U.S. JURISDICTION **TO AND FROM POINTS WITHIN U.S. JURISDICTION MIAMI-DADE AVIATION DEPARTMENT: P.O.BOX 526624, MIAMI, FL. 33152



MIAMI-DADE AVIATION DEPARTMENT

Finance and Strategy Group: Capital Finance and Budgeting Division P.O. Box 526624 • Miami, Florida 33152-6624

iflyMIA.com

